Sinhala and Tamil versions are printed separately.

BUDGET ESTIMATES 2022 (REVISED)



VOLUME I

FISCAL YEAR 2022
DEMOCRATIC SOCIALIST REPUBLIC OF SRI LANKA

REVISED ESTIMATES 2022

CONTENTS DESCRIPTION PAGE NO 1. LIST OF MINISTRIES, DEPARTMENTS, PROVINCIAL COUNCILS AND OTHER \mathbf{v} **SPENDING AGENCIES** 2. INTRODUTORY NOTE ON REVISED BUDGET ESTIMATES 2022 ΧI 2.1. Expenditure of the Government, Authorized by the Constitution and other Laws and XIX to be charged on the Consolidated Fund 3. REVENUE ESTIMATES XXI 3.1. Revenue Classification 3.1.1. Revenue Classification - Tax Revenue XXIII 3.1.2. Revenue Classification - Non Tax Revenue XXIV 3.1.3. Revenue Classification - Provincial Council Revenue XXV 3.2. Government Revenue 3.2.1. Government Revenue - Tax Revenue XXVI 3.2.2. Government Revenue - Non Tax Revenue XXVII 3.2.3. Government Revenue - Provincial Council Revenue XXIX 4. EXPENDITURE ESTIMATES XXXI 4.1. Expenditure Classification - Standard Object Codes, Categories and Object Tittles XXXI 4.2. Summary of Expenditure by Programme XXXV 4.3. National Level Financing XXXVI 4.4. Government Expenditure by Ministry/Special Spending Unit XXXVII 4.5. Summary of Expenditure by Category and Object Code XLI 4.6. Detailed Expenditure Estimates - Volume I XLV 5. LIMITS OF ADVANCE ACCOUNTS ACTIVITIES 407

REVISED ESTIMATES - 2022

1. LIST OF MINISTRIES, DEPARTMENTS PROVINCIAL COUNCILS AND OTHER SPENDING AGENCIES

Head No.	Ministry/Department	Volume	Page No.
1 - 25	Special Spending Units (Head 1-25)	I	1
1	His Excellency the President	I	10
2	Office of the Prime Minister	I	17
4	Judges of the Superior Courts	I	20
5	Office of the Cabinet of Ministers	I	23
6	Office of the Public Service Commission	I	25
7	Judicial Service Commission	I	27
8	National Police Commission	I	29
9	Administrative Appeals Tribunal	I	31
10	Commission to Investigate Allegations of Bribery or Corruption	I	33
11	Office of the Finance Commission	I	36
13	Human Rights Commission of Sri Lanka	I	38
16	Parliament	I	40
17	Office of the Leader of the House of Parliament	I	45
18	Office of the Chief Govt. Whip of Parliament	I	47
19	Office of the Leader of the Opposition of Parliament	I	49
20	Election Commission	I	51
21	National Audit Office	I	53
22	Office of the Parliamentary Commissioner for Administration	I	55
25	Delimitation Commission	I	57
101	Ministry of Buddha Sasana, Religious and Cultural Affairs	I	59
102	Ministry of Finance, Economic Stabilization and National Policies	I	115
103	Ministry of Defence	I	203
105	Ministry of Mass Media	I	253
110	Ministry of Justice, Prisons Affairs and Constitutional Reforms	I	277
111	Ministry of Health	I	325
112	Ministry of Foreign Affairs	I	363
116	Ministry of Trade, Commerce and Food Security	I	379
117	Ministry of Transport and Highways	II	1
118	Ministry of Agriculture	II	41
119	Ministry of Power & Energy	II	81
122	Ministry of Tourism and Lands	II	99
123	Ministry of Urban Development and Housing	II	129
126	Ministry of Education	II	167
130	Ministry of Public Administration, Home Affairs, Provincial Councils and Local Government	II	225
135	Ministry of Plantation Industries	III	1
149	Ministry of Industries	III	31
151	Ministry of Fisheries	III	57
160	Ministry of Environment	III	77
161	Ministry of Wildlife and Forest Resources Conservation	III	91

Head No	. Ministry/Department	Volume	Page No.
166	Ministry of Water Supply	III	115
171	Ministry of Women, Child Affairs and Social Empowerment	III	141
176	Ministry of Ports, Shipping and Aviation	III	175
186	Ministry of Technology	III	197
187	Ministry of Investment Promotion	III	211
189	Ministry of Public Security	III	225
193	Ministry of Labour and Foreign Employment	III	245
194	Ministry of Sports and Youth Affairs	III	271
198	Ministry of Irrigation	III	299
201	Department of Buddhist Affairs	I	79
202	Department of Muslim Religious and Cultural Affairs	I	83
203	Department of Christian Religious Affairs	I	87
204	Department of Hindu Religious and Cultural Affairs	I	91
205	Department of Public Trustee	I	94
206	Department of Cultural Affairs	I	96
207	Department of Archaeology	I	102
208	Department of National Museums	I	106
209	Department of National Archives	I	111
210	Department of Government Information	I	266
211	Department of Government Printing	I	270
212	Department of Examinations	II	209
213	Department of Educational Publications	II	212
214	University Grants Commission	II	214
215	Department of Technical Education and Training	II	219
216	Department of Social Services	III	162
217	Department of Probation and Childcare Services	III	168
219	Department of Sports Development	III	294
220	Department of Ayurveda	I	356
221	Department of Labour	III	263
222	Sri Lanka Army	I	229
223	Sri Lanka Navy	I	235
224	Sri Lanka Air Force	I	241
225	Department of Police	III	240
226	Department of Immigration and Emigration	III	222
227	Department of Registration of Persons	III	208
228	Courts Administration	I	299
229	Attorney General's Department	I	304
230	Legal Draftsman's Department	I	307
231	Department of Debt Conciliation Board	I	309
232	Department of Prisons	I	311
233	Department of Government Analyst	I	315
234	Office of the Registrar of the Supreme Court	I	317

Head No.	Ministry/Department	Volume	Page No.
235	Law Commission of Sri Lanka	I	320
236	Department of Official Languages	II	254
237	Department of National Planning	I	139
238	Department of Fiscal Policy	I	144
239	Department of External Resources	I	146
240	Department of National Budget	I	150
241	Department of Public Enterprises	I	155
242	Department of Management Services	I	157
243	Department of Development Finance	I	159
244	Department of Trade and Investment Policies	I	163
245	Department of Public Finance	I	165
246	Department of Inland Revenue	I	167
247	Sri Lanka Customs	I	170
248	Department of Excise	I	174
249	Department of Treasury Operations	I	179
250	Department of State Accounts	I	181
251	Department of Valuation	I	183
252	Department of Census and Statistics	I	185
253	Department of Pensions	II	256
254	Department of Registrar General	II	261
255	District Secretariat, Colombo	II	264
256	District Secretariat, Gampaha	II	269
257	District Secretariat, Kalutara	II	273
258	District Secretariat, Kandy	II	276
259	District Secretariat, Matale	II	279
260	District Secretariat, Nuwara-Eliya.	II	283
261	District Secretariat, Galle	II	286
262	District Secretariat ,Matara	II	291
263	District Secretariat, Hambantota	II	294
264	District Secretariat/ Kachcheri - Jaffna	II	297
265	District Secretariat/ Kachcheri - Mannar	II	300
266	District Secretariat/ Kachcheri - Vavuniya	II	303
267	District Secretariat/ Kachcheri - Mullaitivu	II	306
268	District Secretariat/ Kachcheri - Killinochchi	II	310
269	District Secretariat/ Kachcheri - Batticaloa	II	313
270	District Secretariat, Ampara	II	316
271	District Secretariat/ Kachcheri - Trincomalee	II	320
272	District Secretariat, Kurunegala	II	323
273	District Secretariat, Puttalam	II	327
274	District Secretariat, Anuradhapura	II	330
275	District Secretariat - Polonnaruwa	II	334
276	District Secretariat - Badulla	II	338

Head No.	. Ministry/Department	Volume	Page No.
277	District Secretariat, Monaragala	II	343
278	District Secretariat, Rathnapura	II	346
279	District Secretariat, Kegalle	II	349
280	Department of Project Management and Monitoring	I	189
281	Department of Agrarian Development	II	65
282	Department of Irrigation	III	319
283	Department of Forests Conservation	III	103
284	Department of Wildlife Conservation	III	107
285	Department of Agriculture	II	69
286	Department of Land Commissioner General	II	114
287	Department of Land Title Settlement	II	116
288	Department of Surveyor General of Sri Lanka	II	118
289	Department of Export Agriculture	III	26
290	Department of Fisheries and Aquatic Resources	III	73
291	Department of Coast Conservation and Coastal Resource Management	II	156
292	Department of Animal Production and Health	II	75
293	Department of Rubber Development	III	29
294	Department of National Zoological Gardens	III	111
295	Department of Commerce	I	394
296	Department of Import and Export Control	I	191
297	Department of The Registrar of Companies	I	193
298	Department of Measurement Units, Standards and Services	I	396
299	National Intellectual Property Office of Sri Lanka	I	398
300	Department of Food Commissioner	I	400
301	Department of Co-operative Development (Registrar of Co-operative Societies)	I	403
302	Co-operative Employees Commission	I	405
303	Department of Textile Industries	III	55
304	Department of Meteorology	I	245
306	Department of Sri Lanka Railways	II	31
307	Department of Motor Traffic	II	38
308	Department of Posts	I	273
309	Department of Buildings	II	159
310	Department of Government Factories	II	162
311	Department of National Physical Planning	II	164
312	Western Provincial Council	II	352
313	Central Provincial Council	II	355
314	Southern Provincial Council	II	358
315	Northern Provincial Council	II	361
316	North Western Provincial Council	II	364
317	North Central Provincial Council	II	367
318	Uva Provincial Council	II	370
319	Sabaragamuwa Provincial Council	II	373

Head No.	Ministry/Department	Volume	Page No.
320	Department of Civil Security	I	247
321	Eastern Provincial Council	II	376
322	Department of National Botanical Gardens	II	122
323	Department of Legal Affairs	I	195
324	Department of Management Audit	I	197
325	Department of Sri Lanka Coast Guard	I	249
326	Department of Community Based Corrections	I	322
327	Department of Land Use Policy Planning	II	126
328	Department of Manpower and Employment	III	268
329	Department of Information Technology Management	I	199
331	Department of Samurdhi Development	III	171
332	Department of National Community Water Supply	III	136
333	Office of the Comptroller General	I	201
334	Department of Multi-purpose Development Task Force	I	251
335	National Education Commission	II	223
336	Merchant Shipping Secretariat	III	193

Introductory Note on Revised Budget Estimates 2022

The appropriation act for the year 2022 was passed by Parliament as the Appropriation Act No. 30 of 2021 as usual. A requirement arose, to revise the budget estimate for the year 2022 in line with the changes occurred in the economy of Sri Lanka as well as the alterations made in the Ministerial portfolio within a short period of time since the beginning of the year 2022. The Appropriation (Amendment) Bill prepared accordingly was passed as the Appropriation (Amendment) Act No. 21 of 2022 by the Parliament on 02.09.2022.

Typically, the Appropriation Act consists of three schedules and a summary of the estimates under each scheduled is given beneath.

-	Indicates the expenditure of General Services of	Rs. 3,330,226,558,000		
	the Government authorized by the Appropriation			
	Act.			
-	Indicates the expenditure of the Government,	Rs. 2,901,123,442,000		
	authorized by law, which should be charged on	I		
	the Consolidated Fund.			
-	Indicates the expenditure related to Advance	Rs. 6,000,000,000		
	Account Activities			
	-	the Government authorized by the Appropriation Act. Indicates the expenditure of the Government, authorized by law, which should be charged on the Consolidated Fund. Indicates the expenditure related to Advance		

This document is an appendix to the Appropriation (Amendment) Act No. 21 of 2022 and composed of:-

- 1. Revenue Estimates
- 2. Expenditure Estimates
 - 2.(a). General Estimates

General Estimates consist of budgetary provisions made under the First Schedule and the annual appropriations under the Second Schedule of the Appropriation Act.

2.(b). Advance Account Activities

The limits set for the Advance Account Activities indicated under the Third Schedule of the Appropriation Act is included in this part. Difference between the revenue receipt of the advance account activities and the expenditure of the same will be the annual expenditure charged to the consolidated fund.

The expenditure estimates summarized in the Appropriation (Amendment) Act No. 21 of 2022 are structured under the standard revenue and expenditure codes and are presented as a detailed explanation in these estimates.

1. Revenue Estimates

The total revenue including tax revenue, non-tax revenue, Provincial Councils' revenue and grants is estimated to be at Rs. 2,446 billion for 2022. Table 3.2.1, Table 3.2.2 and Table 3.2.3 detail the revenue estimates for 2022.

The statutes and regulations relevant to each revenue code are given in Table 3.1.1, Table 3.1.2 and Table 3.1.3. The revised revenue estimates for 2022 were based on actual revenue collected up to June 2022, emerging economic trends, country's tax system followed by the staff's best judgment and several macroeconomic assumptions and possible risks associated with such assumptions.

- The economy is expected to contracted by 7-8 percent in 2022 mainly due to the combine effect of unprecedent socio-economic and financial conditions.
- Inflation is expected to be more than 45 percent in 2022.
- Unemployment rate is expected to be less than 5.0 percent in 2022.
- Import restriction measures are to be continued to exert the pressure from shortage of foreign currency and exchange rate hike.
- The progress of fiscal consolidation geared towards enhancing revenue and rationalization of expenditure are expected to be implemented to stabilize the economy.

2. Expenditure Estimates

2.1. Responsibility of the Management

The Minister of Finance has delegated his authority to Secretaries to the Ministries in order for them to function as Chief Accounting Officers.

Each Secretary to Ministry will be the Chief Accounting Officer for his/her Ministry, all departments and institutions under his/her Ministry in terms of F.R. 125(1)(b). Accordingly, each Head of Department shall be the Accounting Officer in respect of all financial activities of his/her department, unless any other arrangement is made by the Treasury in terms of F.R. 125(1) (a). In this case the Secretary to the Ministry will be the Chief Accounting Officer for the entire scope belonging to the Minister and all Departments, State Corporations, Statutory Institutions and State Ministries falling under the purview of the relevant Ministry.

Further, in terms of Financial Regulation 124(2), Secretaries are accountable for the expenditure incurred under each Expenditure Head congregated under their Ministries by virtue of them being appointed as the Chief Accounting Officers by the Minister of Finance. Accordingly Secretaries of Ministries are accountable for the implementation of the projects and Programmes included in these estimates and for the expenditure incurred using the budgetary provisions allocated by these estimates.

2.2 Formulation and Presentation of Government Expenditure Estimates

The Amended Budget Estimates 2022 have been formulated by making the following adjustments to the Budget Estimates 2022 which had been prepared in accordance with the Appropriation Act No. 30 of 2021. Therefore, the Amended Estimates 2022 should be considered as limits related to the expenditure incur within the entire fiscal year 2022.

- Removing/deducting provisions of Rs. 300 Billion from the Estimates out of the
 provisions allocated for the year 2022 by the Appropriation Act No. 30 of 2021
 pertaining to projects/expenditure items that may be considered to be of less priority
 and are difficult to be implemented upon practical reasons.
- 2. Inclusion of provisions of Rs. 695 Mn in the revised budget estimates which was approved by Parliament on 08.06.2022 in order to meet the expenditure to be incurred for the provision of relief to the public due to crisis prevailing in Sri Lankan economy in the year 2022 and to meet other recurrent expenditure.
- 3. Inclusion of provisions for the expenditure further required for the year 2022 that are not included in the Supplementary Estimate mentioned in above No 2.
- 4. The Ministerial structure that existed when the Budget 2022 was passed has been changed at present and making adjustments in provisions in terms of the new Ministerial structure. Accordingly the budgetary provisions of the State Ministries are included under the new Cabinet Ministries of which the respective sub project and functions are allocated.

In addition to the adjustments given by 1 to 4 above, the revised estimate for 2022 has been prepared by taking into consideration the following adjustments as well.

- Adjustment of additional allocations provided in terms of the section 6(1) of the Appropriation Act during the period of 01.01.2022 to 15.07.2022.
- Adjustment of transfers of financial provision made under Financial Regulation 66 (Virement Procedure) through ITMIS system up to 15.07.2022.

Accordingly, the Expenditure incurred in the year 2022 under the Appropriation Act No. 30 of 2021 should be accounted as of now, by transferring the relevant activity to the corresponding Expenditure Heads within the Appropriation (Amendment) Act No. 21 of 2022 and the Amended Budget Estimates. Further details required in this regard will be issued by the Budget Circular No. 06/2022.

2.3 Order of Presentation of Expenditure Estimates

The detailed Amended Expenditure Estimates for the year 2022 is presented in 3 volumes.

Volume	Ministries Included
Volume - I	Special Spending Units bearing Expenditure Head numbers 01 to 25, and the Cabinet Ministries and Departments under the purview of the relevant
	Ministry bearing Expenditure Head numbers from 101 to 116
Volume - II	Ministries and Departments under the purview of the relevant Ministry bearing Expenditure Head numbers from 117 to 130
Volume - III	Ministries and Departments under the purview of the relevant Ministry bearing Expenditure Head numbers from 135 to 198

Expenditure estimates are submitted in the following order.

- Summarised details under Ministries
 - i. Special Priorities specified under each Ministry in terms of the Gazette Notification No. 2289/43 dated 22nd July 2022 and the Amendments up to 02.09.2022 and Departments and Institutions falling under the purview of the Ministries.
 - ii. Expenditure Summary of each Ministry by object codes with financing sources.
 - iii. Expenditure Summary of each Ministry by Expenditure Heads and Programmes.
 - Detailed Expenditure for each Expenditure Head coming under the Ministry
 - Expenditure of each Expenditure Head by Object Categories/Objects together with financing and employment profile of the Expenditure Head.
 - ii. Expenditure of each Project by Object Codes together with financing.

2.5 Expenditure classification

(a) Expenditure Heads

Spending agencies are assigned a specific Expenditure Head number as explained hereunder: -

i. Special Spending Units – Departments, Institutions, Commissions etc. which are not assigned under a particular ministry are allocated Head numbers 1 to 25 (excluding 3, 12, 14, 15, 23 and 24). Altogether 19 such special spending units are available at present.

- ii. Ministries are assigned Expenditure Head Numbers starting from 101 to 199. The total number of such Expenditure Heads allocated is 29.
- iii. Departments, Provincial Councils, District Secretariats and certain specified institutions (Ex: University Grants Commission etc.) are assigned Expenditure Head numbers from 201 to 399. Altogether 133 such Expenditure Heads are allocated.

Accordingly, the total number of Expenditure Heads is 181 consisting of 29 Ministries, 133 Departments and 19 Special Spending Units.

(b) Expenditure Programmes

The Estimated Expenditure is classified under the two following Programmes;

- Programme 1 Operational Programme
- Programme 2 Development Programme

Recurrent and capital expenditure incurred in relation to operational purposes are shown under "Programme 1 - Operational Programme" while the expenditure in the nature of development are shown under "Programme 2 - Development Programme". The Summary of Expenditure by Programme is given in Table 4.2.

(c) Project / Sub-Project

A project is an expenditure unit representing an activity or a group of activities of homogeneous nature. "A Programme" referred to above consists of a number of Projects. In certain cases specific activities of a project are further divided into sub-projects.

(d) Category/Object/Object Code

Identifiable components of a Project cost are classified under "Objects". A number of homogeneous objects are classified under an "Object Category". A 4 digit number is allocated to represent each "object" which is called an "object code". Example: 1001 Salaries and Wages

In this document, 62 Objects and 15 Categories are used to classify the expenditure. The standard objects and categories are shown in Table 4.1 and a summary of expenditure by categories and objects is given in Table 4.5.

(e) Financing Particulars

For accounting purposes, financing codes of each project are classified as follows. Financing summary of the total expenditure are given in Table 4.3. Detailed descriptions on foreign loans will be incorporated in the Final Budget Position Report which is required to be tabled in Parliament in terms of the provisions of the Fiscal Management (Responsibility) Act, No 3 of 2003.

Domestic Foreign Domestic Funds 12. Foreign Loans 17. Foreign Finance Associated Costs 13. Foreign Grants 18. Foreign Financing Related Domestic Co-14. Reimbursable Foreign Loans Financing 15. Reimbursable Foreign Grants 21. Special Law 16. Counterpart Funds

(f) Advance Accounts

The Third Schedule containing limits of Advance Accounts passed by the Appropriation Act No. 30 of 2021 has been countervailed by the Appropriation (Amendment) Act No. 21 of 2022. Action has been taken to absorb the Advance Account limits pertaining to the ministries that were abolished in to the limits related to the new ministries as appropriate. Accordingly, the limits related to Advance Account activities for the year 2022 should be carried out subject to the limits set out in Part III of the Amended Budget Estimates 2022.

It is strictly emphasized that, since the Department of National Budget plans to submit the amendments of Advance Accounts to Parliament before 28.02.2023 and obtain the relevant approval so as to enable making the required adjustments in the Annual Final Accounts 2022, such requests should have been submitted to the Cabinet of Ministers or the Treasury as appropriate before 31.12.2022.

(g) Employment Profile

The categorization of employees has been prepared based on Annex II of the Public Administration Circular No. 06/2006 of 25.04.2006. Accordingly, staff employed under each expenditure Head has been categorised as follows;

A - Senior level

B - Tertiary level

C - Secondary level

D - Primary level

3. Provisions granted under "Supplementary Support Services & Contingent Liabilities" Project

Some allocations which may be utilized in future after the Estimates are passed, in terms of the provisions of sub section 6(1) of the Appropriation (Amendment) Act No. 21 of 2022 are included under Head No 240 -Department of National Budget, Programme – 2, Project 2 - sub-project "Supplementary Support Services and Contingency Liabilities". Relevant Chief Accounting Officers/Accounting Officers and other relevant officers are responsible for adherence to the provisions enforced under Financial Regulations, Circulars and Acts with regard to the utilization of Additional Allocations provided under this project.

Additional allocations provided from 01st January to 15th July in the year 2022 are estimated under each corresponding Expenditure Head and vote particular.

3.1 Guidelines for the Provisions made available under "Supplementary Support Services and Contingent Liabilities"

Provision of supplementary allocations will strictly be limited to urgent and unforeseen requirements. As stipulated in Sub Section 6(1) of the Appropriation (Amendment) Act No. 21 of 2022, the supplementary allocations will be provided strictly for the following purposes mentioned below. Ministries, Government Departments and Public Institutions shall not make request for supplementary allocations in financial year 2022 to implement new programmes and projects.

- I. Provisions for uncertain expenses, incurred in emergency situations such as natural disasters, Covid-19 and national security
- II. Provisions to incur expenditure in case no allocation was made due to the facts that the exact amount is not clear or confusion on the financial requirement
- III. Provisions for additional expenditure and responsibilities, incurred due to changes in assumptions based for the formulation of Budget
- IV. Provisions for expenses such as damages, writes off and compensation
- V. Provisions for external financing to settle short falls of Development Programmes and to implement the same and for the settlement of funds for other expenses
- VI. Provisions, required to fulfill any commitment under an Agreement in which the Government is one party or which shall be fulfilled by a court order and provisions for commitments to be fulfilled under government guarantees
- VII. Provisions, required for contingency liabilities of state enterprises and for the rehabilitation of such enterprises.
- VIII. Purchases to be made under the direct responsibility of the Secretary to the Treasury in exceptional cases which are not included in Budget Estimates

- IX. Provisions for shortfall of provisions of salaries and related payments of the Public Service.
- X. Provisions pertaining to Budget Proposals.

As per the provisions of Sub Section 6 (1) of the Annual Appropriation Act, supplementary provisions will be provided to relevant spending agencies on the basis of the submission of explanations/ justifications by spending agencies. Requests for supplementary provisions should be made through the relevant Chief Accounting Officers in consultation with the relevant agencies that are accountable for the use of such provisions in terms of relevant Financial Regulations and approved procedures.

A report containing the amount of provisions so transferred and the reasons for such transfers, is submitted to Parliament within two months of the date of the said transfer as per the provisions of the Annual Appropriation Act. In addition, details of all such transfers made to other objects out of this provision in terms of the provisions of the Annual Appropriation Act, will be incorporated in the Government Fiscal Performance Reports which will be tabled in Parliament under the Fiscal Management (Responsibility) Act, No. 3 of 2003.

These Estimates were submitted as a soft copy with the draft Amendment Bill Amended Budget Estimates 2022 that were tabled at Parliament at the Second Reading of the Appropriation Act.

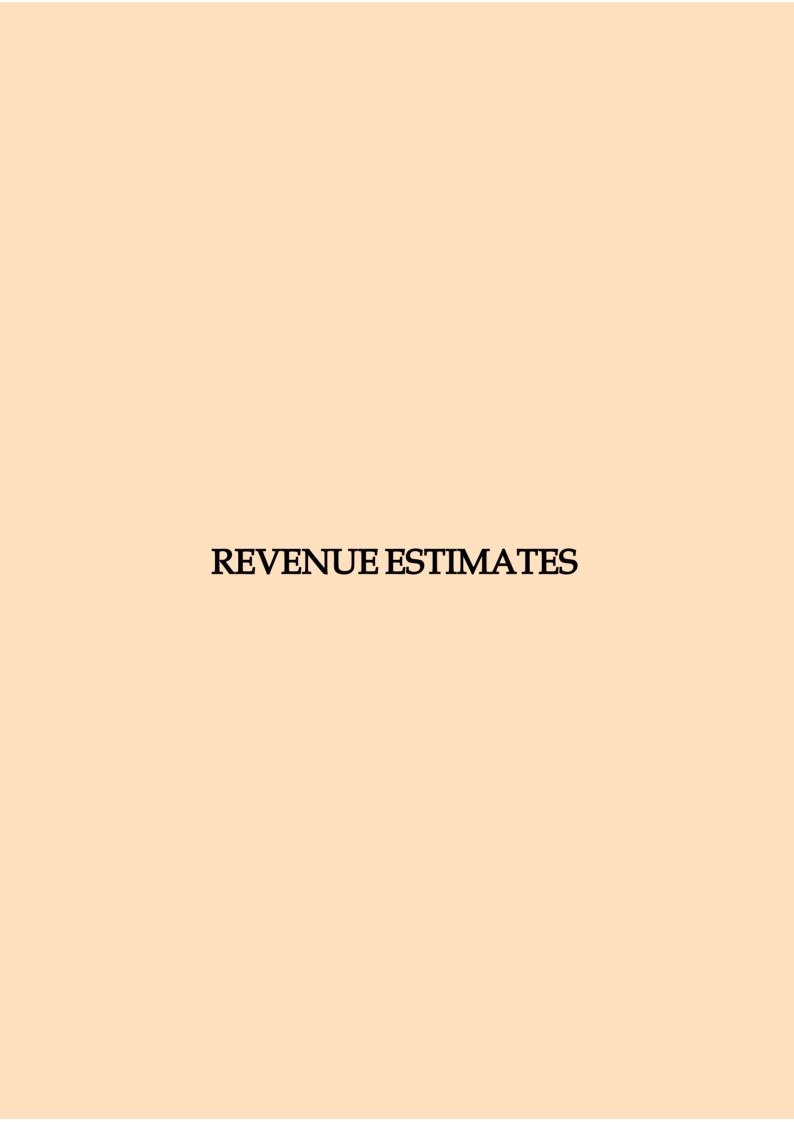
3.2 Provisions Regarding Budget Proposals

Allocations pertaining to the budget proposals are included under the estimates of respective line Ministries. Provisions for few budget proposals are appearing under the expenditure Head 240 programme 2 project 3 to release respective spending agencies at the earliest subsequent to a proper study and specific identification of spending agencies. Chief Accounting officers of relevant Ministries and relevant Accounting officers for the budget proposals will be fully responsible for the proper utilization of provision allocated.

2.1 Expenditure of the Government, Authorized by the Constitution and other Laws and to be charged on the Consolidated Fund

Rs.'000

		T	T		Rs.'000
Head	Unit/ Ministry/ Department	Provision of the Constitution and	Recurrent	Capital	Total Expenditure
No	or Institution by whom expenditure is incurred	Law under which expenditure is authorized	Expenditure	Expenditure	
1	His Excellency the President	Article 36 of the Constitution	4,680	-	4,680
4	Judges of the Superior Courts	Article 108 of the Constitution	81,000	-	81,000
6	Office of the Public Service Commission	Chapter IX of the Constitution	10,260	-	10,260
7	Judicial Service Commission	Chapter XV A of the Constitution	2,520	-	2,520
8	National Police Commission	Chapter XVIII A of the Constitution	8,100	-	8,100
10	Commission to Investigate Allegations of Bribery or Corruption	The Commission to Investigate Allegations of Bribery or Corruption Act, No. 19 of 1994	4,740	-	4,740
16	Parliament	Article 65 of the Constitution	2,700	-	2,700
20	Election Commission	Article 103 of the Constitution	5,940	-	5,940
21	National Audit Office	Article 153 of the Constitution	1,880	-	1,880
22	Office of the Parliamentary Commissioner for Administration	Article 156 of the Constitution	1,620	-	1,620
111	Ministry of Health	Medical Ordinance (Chapter 105)	2	-	2
249	Department of Treasury Operations	Foreign Loans Act, No. 29 of 1957 (Section 2 Paragraphs (a) and (c)), Local Treasury Bills Ordinance (Chapter 417), Active Liability Management Act, No. 8 of 2018	1,334,000,000	1,505,000,000	2,839,000,000
253	Department of Pensions	Widows' and Orphans' Pension Fund Ordinance (Chapter 431), Widowers' and Orphans' Pensions Act, No. 24 of 1983, Widows' and Orphans' Pension Scheme (Armed Forces) Act, No. 18 of 1970, School Teachers' Pensions Act, (Chapter 432)	62,000,000	-	62,000,000
	Total		1,396,123,442	1,505,000,000	2,901,123,442
	İ	1			



3.1.1 - REVENUE CLASSIFICATION-TAX REVENUE

Revenue Code	Description	Applicable Statutes/Authority	Revenue Accounting Officers
10.01	Taxes on International Trade Import Duties	- Custom Ordinance No. 17 of 1869	Director General of Customs
10.01.02.00	Export Duties	- Custom Ordinance No. 17 of 1869	Director General of Customs
		 Import & Exports Control Act, No. 01 of 1969 Finance Act, No 11 of 2002 / Ports & Airports Development Levy 	Controller of Imports and Exports Director General of Customs
10.01.05.00	Cess Levy	Act, No.18 of 2011	
10.01.05.01	Import Cess Levy	- Sri Lanka Export Development Act, No. 40 of 1979	Director General of Customs Director General of Customs
10.01.05.02	Export Cess Levy	- Sri Lanka Export Development Act, No. 40 of 1979, Tea Board Act, No. 14 of 1975	Director General of Customs
		Coconut Development Authority Act, No. 46 of 1971 Rubber Replanting Subsidy Act, No. 36 of 1953	
		- Finance Act, No. 11 of 2006	Director General of Customs
		 Regional Infrastructure Dev. Levy Act, No. 51 of 2006 Special Commodity Levy Act, No. 48 of 2007 	Director General of Customs Director General of Customs
10.01.99.00	Other		Director General of Customs
10.02	Taxes on Domestic Goods and Services Value Added Tax	V.I. A.I. IT. A.I. N. 14 (2002)	Commissioner General of Inland Revenue
	Financial Services	- Value Added Tax Act, No. 14 of 2002	Commissioner General of Inland Revenue
	Other Services Manufacturing		
10.02.01.04			
10.02.02.00	Goods and Services Tax	- Goods and Services Tax Act, No. 34 of 1996	Commissioner General of Inland Revenue
10.02.02.01	Services Manufacturing		
10.02.02.03	Imports		
10.02.03.00 10.02.03.01		- National Security Levy Act, No. 52 of 1991	Commissioner General of Inland Revenue
10.02.03.02	Manufacturing		
	Excise (Ordinance) Duty	- Excise Ordinance No. 8 of 1912	Commissioner General of Excise
10.02.04.01 10.02.05.00		- Excise (Special Provisions) Act, No. 13 of 1989	Director General of Excise (Special Provisions)
10.02.05.01	Cigarettes	(ap and a control of a control	(openia i visiono)
10.02.05.02 10.02.05.03	Liquor Petroleum Products		
	Motor Vehicles		
10.02.05.99	Other		
		- Tobacco Tax Act, 08 of 1999 - Stamp Duty (Special Provisions) Act, No.12 of 2006	Commissioner General of Excise Commissioner General of Inland Revenue
10.02.08.00	Debits Tax	- Debits Tax Act, No. 16 of 2002	Commissioner General of Inland Revenue
		- Turnover Tax Act, No. 69 of 1981 - Finance Act, No. 05 of 2005	Commissioner General of Inland Revenue Director General of Fiscal Policy (department concerned should
			report to -DG Fiscal Policy)
10.02.11.00	Telecommunication Levy	- Telecommunication Levy Act, No. 21 of 2011	Secretary of the line ministry in charge of Telecommunication Regulatory Commission (TRCSL)
10.02.12.00	Nation Building Tax	- Nation Building Tax Act, No. 09 of 2009	Commissioner General of Inland Revenue
10.02.12.01	Services	Tataon banding tax ricy to: 07 of 2007	Commissioner General of Finance Acteriale
10.02.12.02	Manufacturing Imports		
		Finance Act, No. 11 of 2006 and Cabinet Decision dated 01.08.2017	Secretary of the line ministry in charge of the portfolio of Mass Media
10.02.14.00	Cellular Tower Levy	Finance Act, No. 35 of 2018	Secretary of the line ministry in charge of Telecommunication
			Regulatory Commission (TRCSL)
10.02.15.00	SMS Advertising Levy	Finance Act, No. 35 of 2018	Secretary of the line ministry in charge of Telecommunication
			Regulatory Commission (TRCSL)
10.02.16.00	Social Security Contribution Levy	- Statutory provision to be enacted under Social Security Contribution	Commissioner General of Inland Revenue
		Levy Act	
10.03	Licence Taxes and Other		
	Luxury Motor Vehicle Tax Transfer Tax	- Finance Act, No. 16 of 1995 - Finance Act, No. 11 of 1963	Commissioner General of Motor Traffic Registrar General
10.03.03.00	Betting & Gaming Levy	- Betting & Gaming Levy Act, No. 40 of 1988	Commissioner General of Inland Revenue Commissioner General of Inland Revenue
		- Finance Act, No. 05 of 2005 - Finance Act, No. 05 of 2005	Commissioner General of Inland Revenue Commissioner General of Inland Revenue
	Environment Conservation Levy Other Licences	- Environment Conservation Levy Act, No. 26 of 2008	Director General of Treasury Operations
	Pharmaceuticals, Equipment, Perfumes and	In terms of relevant departmental circulars or financial regulation or	Director General of Health Services
10.03.07.02	Pharmacies Registration Fee Registration fees relevant to the Department of	specific legislation - In terms of relevant Acts and departmental circulars or specific	Registrar General
	Registrar General	legislation	
	Private Timber Transport Tax on Sale of Motor Vehicles	 Forest Ordinance No. 56 of 1979 Motor Traffic Act, No. 14 of 1951 	Forest Conservator Commissioner General of Motor Traffic
	Licence fees relevant to the Ministry of Defence	In terms of relevant Act and departmental circulars or specific	Secretary, Ministry of Defence
10.03.07.06	Licence fees relevant to the Department of Fisheries	legislation - Fisheries and Aquatic Resource Act, No. 2 of 1996	Director General of Fisheries and Aquatic Resources
	and Aquatic Resources	- Finance (Amendment) Act, No. 15 of 2011	Director General of Treasury Operations
	Company Registration Levy	Finance (Amendment) Act, No. 15 of 2011 Finance Act, No. 35 of 2018	Registrar of Companies
	Carbon Tax	Finance Act, No. 35 of 2018	Commissioner General of Motor Traffic
		 Finance Act, No. 35 of 2018 Finance Act, No. 35 of 2018 	Director General of Customs Commissioner General of Inland Revenue
10.03.07.99		In terms of relevant departmental circulars or financial regulation or	Secretary of the line ministry in charge of the portfolio of Home
10.03.08.00	Fees under the certificate to be granted yearly to	specific legislation - Notaries (Amendment) Act, No. 13 of 2013	Affairs Registrar General
	Notary Registrar of the High Court		
		 Land (Restrictions on Alienation) Act, No.38 of 2014 Finance Act, No. 10 of 2015 	Commissioner General of Inland Revenue Commissioner General of Inland Revenue
		Foreign Exchange Act, No. 12 of 2017	Commissioner General of Inland Revenue
10.04	Taxes on Income & Profits		
	Corporate Tax Income Tax	- Inland Revenue Act, No. 10 of 2006, Inland Revenue Act, No. 24 of 2017	Commissioner General of Inland Revenue
10.04.01.02	Dividend Tax		
	Remittance Tax Non - Corporate Tax	- Inland Revenue Act, No. 10 of 2006,	Commissioner General of Inland Revenue
10.04.02.01	PAYE (Pay as You Earn)	Inland Revenue Act, No. 24 of 2017	
10.04.02.99 10.04.03.00	Withholding Tax	- Inland Revenue Act, No. 10 of 2006,	Commissioner General of Inland Revenue
10.04.03.01	On Interest	Inland Revenue Act, No. 24 of 2017	
10.04.04.00		- Economic Services Charge Act, No. 13 of 2006	Commissioner General of Inland Revenue
10.04.04.01 10.04.04.02	Domestic		
10.04.05.00	Capital Gain Tax	- Inland Revenue Act, No. 24 of 2017	Commissioner General of Inland Revenue
	Tax on Voluntary Disclosure	 Finance Act, No. 18 of 2021 	Commissioner General of Inland Revenue



3.1.2 - REVENUE CLASSIFICATION-NON TAX REVENUE

Revenue Code	Description	Applicable Statutes/Authority	Revenue Accounting Officers
20.01 20.01.01.00	Revenue From Departmental Enterprises Railways	- Railways Ordinance No. 09 of 1902	General Manager of Railways
20.01.02.00	•	- Ceylon Post Office Ordinance No.11 of 1908	Post Master General
20.01.03.00	Stores Advance Account (Explosive Items)	- Financial Regulation	Commander of Sri Lanka Navy
20.01.04.00	Prisons Industrial and Agricultural Advance Account	- Financial Regulation	Commissioner General of Prisons
20.02	Return on Government Assets		
20.02.01.00 20.02.01.01	Rent Rent on Government Building & Housing	- Establishment Code / Land Development Ordinance	Secretary of the line ministry in charge of the portfolio of Public Administration (Ministries and Department concerned should report to Secretary of Public Administration)
20.02.01.02	Rent on Crown Forests	- Forest Ordinance No. 56 of 1979	Forest Conservator
	Rent from Land & Other	- Land Development Ordinance & State Land Ordinance	Land Commissioner
20.02.01.04	Lease rental from Regional Plantation Companies	- Lease rental Agreements	Secretary of the line ministry in charge of the portfolio of Plantation
20.02.01.99	Other Rental	- In terms of relevant departmental circulars or financial	Director General of Treasury Operations
		regulation or specific legislation, lease rental agreements	
20.02.02.00 20.02.02.01		- Sub Loan Agreements	Director General of Treasury Operations
20.02.02.99		Provident Fund Act, Public Administration Circulars	Director General of Treasury Operations
20.02.03.00	Profits	- Finance Act, No. 38 of 1971	Director General of Public Enterprises
20.02.04.00	Dividends	- Return on Share Capital from Govt. Owned Companies Act	Director General of Public Enterprises
20 02 05 00	Transferring Surplus Funds form Public Enterprises	No. 07 of 2007 - In terms of relevant departmental circulars or financial	Director General of Public Enterprises
20102100100	Transferring outprises rained form raintee Emerprises	regulation or specific legislation	
20.03	Sale Proceeds and Charges		
20.03.01.00	Departmental Sales	- In terms of Financial Regulation or relevant departmental	Director General of Treasury Operations
20.03.02.00	Administrative Fees & Charges	circulars	
20.03.02.01	Audit Fees	- Finance Act, No. 38 of 1971	Auditor General
20.03.02.02	Air Navigation Fees	- Air Navigation Act (Sec. 13 (2) and Sec. 24)	Secretary of the line ministry in charge of the portfolio of Civil Aviation
20.03.02.03	Fees under Registration of Persons Act, No.32 of 1968	- Registration of Persons Act, No.32 of 1968	Commissioner General of Registration of Persons
20.03.02.04	Survey Department Fees	- Departmental circulars	Surveyor General
20.03.02.05	Service Charges of Government Press	 In terms of relevant departmental circulars or financial regulation or specific legislation 	Government Printer
20.03.02.06	Fees under the Fauna & Flora Protection Ordinance	- Fauna & Flora Protection Ordinance	Director General of Wild Life
	Fees on Passports, Visas & Dual Citizenship	- Immigration & Emigration Act , Citizen Ship Act	Controller of Immigration & Emigration
20.03.02.08	Embarkation Levy	- Finance Act, No. 25 of 2003	Secretary of the line ministry in charge of the portfolio of Civil Aviation
20.03.02.09	Fees of Valuation Department	- Establishment Code	Chief Valuer
20.03.02.10	Fees of Registrar of Companies	- Companies Act, No.7 of 2007	Registrar of Companies
20.03.02.11	Legal fees from Corporations & Statutory Bodies	 In terms of relevant departmental circulars or financial regulation or specific legislation 	Attorney General
	Fees recovered under the Public Contract Act	- Public Contract Act, No. 03 of 1987	Registrar of Companies
20.03.02.13	Examinations & Other Fees	 In terms of relevant departmental circulars or financial regulation or specific legislation 	Commissioner General of Examination
20.03.02.14	Fees under the Motor Traffic Act and other receipts	- Motor Traffic Act, No,14 of 1951	Commissioner General of Motor Traffic
20.03.02.15	Registration fees on motor vehicle transfers under the	- Trade and Investment Policy Circular No.01/(02)/2013	Commissioner General of Motor Traffic
20.03.02.16	issuing motor vehicle permits on concessionary terms Air Craft Rentals	- In terms of relevant ministry/departmental circulars or	Commander of Sri Lanka Air Force
		specific legislation	
	Fees on Local Sale of Garments Fees relevant to the Department of Agriculture	BOI / Customs Regulations In terms of relevant departmental circulars	Director General of Customs / BOI
	Fees relevant to the Botanical Gardens	Botanical Garden Act, No.32 of 1973 and Departmental	Director General of Agriculture Director General of Botanical Garden
		circulars	
20.03.02.20	Accounting and Auditing Standards Cess Levy	 Sri Lanka Accounting and Auditing Standards Act, No.15 of 1995 	Director General Public Enterprises
20.03.02.21	Fees relevant to the Ministry of Petroleum Industries	In terms of relevant departmental circulars or financial	Secretary of the line ministry in charge of the
20.02.02.00		regulation or agreements	portfolio of Petroleum
20.03.02.99	Sundries	 In terms of relevant departmental circulars or financial regulation or specific legislation 	Director General of Treasury Operations (Ministries & Departments concerned should report to the Director General of Treasury Operations)
20.03.03.00	Fines & Forfeits		
20.03.03.01	Fines & Forfeits - Customs	- Customs Ordinance or Specific Legislation	Director General of Customs
20.03.03.02 20.03.04.00	Fines & Forfeits - Other Public Officer's Motor Cycle Premium	 In terms of relevant Act or specific legislation Budget Circular No.02/2014 	Director General of Treasury Operations Director General of National Budget
20.03.05.00	Treasury Bonds Premium	 Registered Stock and Securities Ordinance No. 7 of 1937 	Director General of Treasury Operations
20.03.06.00	Revenue from the United Nations Peace Keeping Operations	 Relevant Memorandum of Understanding (MOUs) signed with the United Nations 	Secretary, Ministry of Defence
20 03 07 00	Government Paddy Purchasing Programme		Secretary of the line ministry in charge of the
20.03.07.00	GOVERNMENT LAUGY FUICHASING FIOGRAMME	Cabinet Decisions and relevant Statutes	portfolio of Agriculture
20.03.08.00		 Agreements beween Ceylon Electricity Board and Irrigation Projects for sales/purchase of electricity power 	Secretary of the line ministry in charge of the portfolio of Mahaweli Authority
	Revenue from Sales of Hydropower		
	Revenue from Sales of Hydropower Other Receipts	- In terms of relevant departmental circulars or financial	Director General of Treasury Operations
		- In terms of relevant departmental circulars or financial regulation or specific legislation	
20.03.99.00		- In terms of relevant departmental circulars or financial regulation or specific legislation - Widows' and Orphans' Ordinance No. 1 of 1898, Teachers W & O.P Act, No.44 of 1953, W & O.P (Armed forces) Act, No.18 of 1970,	
20.03.99.00 20.04	Other Receipts	 In terms of relevant departmental circulars or financial regulation or specific legislation Widows' and Orphans ' Ordinance No. 1 of 1898, Teachers W & O.P Act, No.44 of 1953, 	Director General of Treasury Operations
20.03.99.00 20.04 20.04.01.00	Other Receipts Social Security Contributions	- In terms of relevant departmental circulars or financial regulation or specific legislation - Widows' and Orphans' Ordinance No. 1 of 1898, Teachers W & O.P Act, No.44 of 1953, W & O.P (Armed forces) Act, No.18 of 1970,	Director General of Treasury Operations
20.03.99.00 20.04 20.04.01.00 20.04.02.00 20.05	Other Receipts Social Security Contributions Central Government	- In terms of relevant departmental circulars or financial regulation or specific legislation - Widows' and Orphans' Ordinance No. 1 of 1898, Teachers W & O.P Act, No.44 of 1953, W & O.P (Armed forces) Act, No.18 of 1970,	Director General of Treasury Operations
20.03.99.00 20.04 20.04.01.00 20.04.02.00 20.05 20.05.01.00	Other Receipts Social Security Contributions Central Government Provincial Councils Current Transfers Central Bank Profits	In terms of relevant departmental circulars or financial regulation or specific legislation Widows' and Orphans' Ordinance No. 1 of 1898, Teachers W & O.P Act, No.44 of 1953, W & O.P (Armed forces) Act, No.18 of 1970, W & O.P' Pension Act, No. 24 of 1983 Monetary Law Act, No. 58 of 1949	Director General of Treasury Operations Director General of Pensions Director General of Fiscal Policy
20.03.99.00 20.04 20.04.01.00 20.04.02.00 20.05 20.05.01.00	Other Receipts Social Security Contributions Central Government Provincial Councils Current Transfers	 In terms of relevant departmental circulars or financial regulation or specific legislation Widows' and Orphans' Ordinance No. 1 of 1898, Teachers W & O.P. Act, No.44 of 1953, W & O.P. (Armed forces) Act, No.18 of 1970, W & O.P. Pension Act, No. 24 of 1983 	Director General of Treasury Operations Director General of Pensions
20.04.01.00 20.04.02.00 20.04.02.00 20.05.01.00 20.05.99.00 20.06	Other Receipts Social Security Contributions Central Government Provincial Councils Current Transfers Central Bank Profits National Lottery and Other Capital Revenue	In terms of relevant departmental circulars or financial regulation or specific legislation Widows' and Orphans' Ordinance No. 1 of 1898, Teachers W & O.P Act, No.44 of 1953, W & O.P (Armed forces) Act, No.18 of 1970, W & O.P 'Pension Act, No. 24 of 1983 Monetary Law Act, No. 58 of 1949 In terms of relevant departmental circulars or financial regulation or specific legislation	Director General of Treasury Operations Director General of Pensions Director General of Fiscal Policy Director General of Treasury Operations
20.04.01.00 20.04.02.00 20.04.02.00 20.05.01.00 20.05.99.00 20.06	Other Receipts Social Security Contributions Central Government Provincial Councils Current Transfers Central Bank Profits National Lottery and Other	In terms of relevant departmental circulars or financial regulation or specific legislation Widows' and Orphans' Ordinance No. 1 of 1898, Teachers W & O.P Act, No.44 of 1953, W & O.P (Armed forces) Act, No.18 of 1970, W & O.P ' Pension Act, No. 24 of 1983 Monetary Law Act, No. 58 of 1949 In terms of relevant departmental circulars or financial regulation or specific legislation Decisions made by the Cabinet of Ministers to restructure State	Director General of Treasury Operations Director General of Pensions Director General of Fiscal Policy Director General of Treasury Operations
20.03.99.00 20.04 20.04.01.00 20.04.02.00 20.05 20.05.01.00 20.05.99.00 20.06.01.00	Other Receipts Social Security Contributions Central Government Provincial Councils Current Transfers Central Bank Profits National Lottery and Other Capital Revenue	In terms of relevant departmental circulars or financial regulation or specific legislation Widows' and Orphans' Ordinance No. 1 of 1898, Teachers W & O.P Act, No.44 of 1953, W & O.P (Armed forces) Act, No.18 of 1970, W & O.P 'Pension Act, No. 24 of 1983 Monetary Law Act, No. 58 of 1949 In terms of relevant departmental circulars or financial regulation or specific legislation	Director General of Treasury Operations Director General of Pensions Director General of Fiscal Policy Director General of Treasury Operations
20.03.99.00 20.04 20.04.01.00 20.04.02.00 20.05 20.05.01.00 20.06.02.00 20.06.02.00	Other Receipts Social Security Contributions Central Government Provincial Councils Current Transfers Central Bank Profits National Lottery and Other Capital Revenue Divestiture Proceeds Sale of Capital Assets	In terms of relevant departmental circulars or financial regulation or specific legislation Widows' and Orphans' Ordinance No. 1 of 1898, Teachers W & O.P Act, No.44 of 1953, W & O.P (Armed forces) Act, No.18 of 1970, W & O.P 'Pension Act, No. 24 of 1983 Monetary Law Act, No. 58 of 1949 In terms of relevant departmental circulars or financial regulation or specific legislation Decisions made by the Cabinet of Ministers to restructure State Owned Enterprises (SOEs)	Director General of Treasury Operations Director General of Pensions Director General of Fiscal Policy Director General of Treasury Operations Director General of Public Enterprise
20.03.99.00 20.04 20.04.01.00 20.04.02.00 20.05 20.05.01.00 20.05.99.00 20.06.02.00 20.06.02.00 20.06.02.00	Other Receipts Social Security Contributions Central Government Provincial Councils Current Transfers Central Bank Profits National Lottery and Other Capital Revenue Divestiture Proceeds Sale of Capital Assets Vehicles	In terms of relevant departmental circulars or financial regulation or specific legislation Widows' and Orphans' Ordinance No. 1 of 1898, Teachers W & O.P Act, No.44 of 1953, W & O.P (Armed forces) Act, No.18 of 1970, W & O.P 'Pension Act, No. 24 of 1983 Monetary Law Act, No. 58 of 1949 In terms of relevant departmental circulars or financial regulation or specific legislation Decisions made by the Cabinet of Ministers to restructure State Owned Enterprises (SOEs) In terms of financial regulations or relevant departmental	Director General of Treasury Operations Director General of Pensions Director General of Fiscal Policy Director General of Treasury Operations Director General of Public Enterprise
20.04.01.00 20.04.02.00 20.04.02.00 20.05.01.00 20.05.99.00 20.06.01.00 20.06.02.00 20.06.02.00 20.06.02.01 20.06.02.01	Other Receipts Social Security Contributions Central Government Provincial Councils Current Transfers Central Bank Profits National Lottery and Other Capital Revenue Divestiture Proceeds Sale of Capital Assets Vehicles	In terms of relevant departmental circulars or financial regulation or specific legislation Widows' and Orphans' Ordinance No. 1 of 1898, Teachers W & O.P Act, No.44 of 1953, W & O.P (Armed forces) Act, No.18 of 1970, W & O.P 'Pension Act, No. 24 of 1983 Monetary Law Act, No. 58 of 1949 In terms of relevant departmental circulars or financial regulation or specific legislation Decisions made by the Cabinet of Ministers to restructure State Owned Enterprises (SOEs) In terms of financial regulations or relevant departmental	Director General of Treasury Operations Director General of Pensions Director General of Fiscal Policy Director General of Treasury Operations Director General of Public Enterprise
20.04.01.00 20.04.02.00 20.04.02.00 20.05.01.00 20.05.99.00 20.06.01.00 20.06.02.00 20.06.02.00 20.06.02.00 20.06.02.01 20.06.02.01 20.06.02.01 20.06.02.01 20.06.03.01	Other Receipts Social Security Contributions Central Government Provincial Councils Current Transfers Central Bank Profits National Lottery and Other Capital Revenue Divestiture Proceeds Sale of Capital Assets Vehicles Other	In terms of relevant departmental circulars or financial regulation or specific legislation Widows' and Orphans' Ordinance No. 1 of 1898, Teachers W & O.P Act, No.44 of 1953, W & O.P (Armed forces) Act, No.18 of 1970, W & O.P 'Pension Act, No. 24 of 1983 Monetary Law Act, No. 58 of 1949 In terms of relevant departmental circulars or financial regulation or specific legislation Decisions made by the Cabinet of Ministers to restructure State Owned Enterprises (SOEs) In terms of financial regulations or relevant departmental circulars or specific legislations	Director General of Treasury Operations Director General of Pensions Director General of Fiscal Policy Director General of Treasury Operations Director General of Public Enterprise Comptroller General
20.03.99.00 20.04 20.04.01.00 20.04.02.00 20.05 20.05.01.00 20.05.99.00 20.06 20.06.02.00 20.06.02.01 20.06.02.01 20.06.02.01 20.06.03.00 20.06.04.00 Grants	Other Receipts Social Security Contributions Central Government Provincial Councils Current Transfers Central Bank Profits National Lottery and Other Capital Revenue Divestiture Proceeds Sale of Capital Assets Vehicles Other Domestic Capital Transfers	In terms of relevant departmental circulars or financial regulation or specific legislation Widows' and Orphans' Ordinance No. 1 of 1898, Teachers W & O.P Act, No.44 of 1953, W & O.P (Armed forces) Act, No.18 of 1970, W & O.P 'Pension Act, No. 24 of 1983 Monetary Law Act, No. 58 of 1949 In terms of relevant departmental circulars or financial regulation or specific legislation Decisions made by the Cabinet of Ministers to restructure State Owned Enterprises (SOEs) In terms of financial regulations or relevant departmental circulars or specific legislation In terms of financial regulations or relevant departmental circulars or specific legislation Inland Revenue Act, No. 10 of 2006	Director General of Treasury Operations Director General of Pensions Director General of Fiscal Policy Director General of Treasury Operations Director General of Public Enterprise Comptroller General Commissioner General of Inland Revenue

3.1.3 - REVENUE CLASSIFICATION-PROVINCIAL COUNCIL REVENUE

Revenue Code	Description	Applicable Statutes/Authority	Revenue Accounting Officers
40.00	PROVINCIAL COUNCIL REVENUE		
40.01.00.00	Transfers by the Government	- Fiscal Policy Circular No.01/2010	
40.01.01.00	Nation Building Tax		Commissioner General of Inland Revenue
40.01.01.01	Domestic		
40.01.01.02	Imports		
40.01.02.00	Stamp Duty		Commissioner General of Inland Revenue
40.01.03.00	Motor Vehicle Registration Fees		Commissioner General of Motor Traffic
40.02.00.00	Devolved Revenue	- Provincial Council Act, No.42 of 1987	Secretary, Finance Commission
	Liquor Licence Fees	Trovincial Council rici, rio.12 of 1507	Secretary, 7 marice commission
	Motor Vehicle Licence Fees		
40.02.03.00	Other Licence Fees		
40.02.04.00	Stamp Duty		
40.02.05.00	Court Fines		
40.02.06.00	Rent		
40.02.07.00	Interest		
40.02.08.00	Other		

		2022	Rs: '000
Revenue Code	Description	2022 Estimate	2022 Revised Estimate
	Tax Revenue	1,987,000,000	1,852,000,000
40.04			
10.01 10.01.01.00	Taxes on International Trade	463,040,000	325,032,000 42,000,000
10.01.01.00	Import Duties Export Duties	115,000,000 140,000	32,000
10.01.03.00	Import & Export Licenses Fees	2,900,000	3,000,000
10.01.04.00	Ports & Airports Development Levy	175,000,000	177,000,000
10.01.05.00	Cess Levy	90,000,000	68,000,000
10.01.05.01	Import Cess Levy	86,000,000	66,000,000
10.01.05.02	Export Cess Levy	4,000,000	2,000,000
10.01.06.00	Motor Vehicle Concessionary Levy	-	-
10.01.07.00	Regional Infrastructure Development levy	90,000,000	25 000 000
10.01.08.00 10.01.99.00	Special Commodity Levy Other	80,000,000	35,000,000
10.02	Taxes on Domestic Goods And Services	1,014,685,000	960,248,000
10.02.01.00	Value Added Tax	424,000,000	533,000,000
10.02.01.01	Financial Services	86,000,000	75,000,000
10.02.01.02	Other Services	106,000,000	161,000,000
10.02.01.03	Manufacturing	72,000,000	81,000,000
10.02.01.04	Imports	160,000,000	216,000,000
10.02.02.00	Goods and Services Tax	-	-
10.02.02.01	Services	-	-
10.02.02.02	Manufacturing	-	-
10.02.02.03	Imports	-	-
10.02.03.00	National Security Levy	-	-
10.02.03.01	Services	-	-
10.02.03.02	Manufacturing	-	-
10.02.03.03 10.02.04.00	Imports Excise (Ordinance) Duty	180,000,000	185,000,000
10.02.04.00	Liquor	180,000,000	185,000,000
10.02.05.00	Excise (Special Provisions) Duty	250,000,000	189,000,000
10.02.05.01	Cigarettes	120,000,000	110,000,000
10.02.05.02	Liquor	-	-
10.02.05.03	Petroleum Products	75,000,000	55,000,000
10.02.05.04	Motor Vehicles	45,000,000	18,000,000
10.02.05.99	Other	10,000,000	6,000,000
10.02.06.00 10.02.07.00	Tobacco Tax	35,000	36,000
10.02.07.00	Stamp Duty Debits Tax		_
10.02.09.00	Turnover Tax		_
10.02.10.00	Social Responsibility Levy	_	_
10.02.11.00	Telecommunications Levy	18,000,000	16,000,000
10.02.12.00	Nation Building Tax	-	-
10.02.12.01	Services	-	-
10.02.12.02	Manufacturing	-	-
10.02.12.03	Imports	-	-
10.02.13.00	Teledrama, Film and Commercials Levy	600,000	262,000
10.02.14.00	Cellular Tower Levy	1,500,000	1,500,000
10.02.15.00	SMS Advertising Levy	550,000	450,000
10.02.16.00	Social Security Contribution Levy	140,000,000	35,000,000
10.03	License Taxes & Other	13,275,000	8,720,000
10.03.01.00	Luxury Motor Vehicle Tax	2,500,000	1,000,000
10.03.02.00	Transfer Tax	-	-
10.03.03.00	Betting & Gaming Levy	2,500,000	2,000,000
10.03.04.00	Share Transaction Levy	5,300,000	3,000,000
10.03.05.00	Construction Industry Guarantee Fund Levy	-	-
10.03.06.00 10.03.07.00	Environment Conservation Levy Other Licenses	2.064.000	2 (00 000
10.03.07.00		2,964,000	2,699,000
10.03.07.01	Pharmaceuticals, Equipment, Perfumes and Pharmacies Registration Fee	-	-
10.03.07.02	Registration fees relevant to the Department of Registrar-	2,000,000	2,100,000
10.02.07.02	General		
10.03.07.03	Private Timber Transport	130,000	130,000
10.03.07.04	Tax on Sale of Motor Vehicles	50,000	30,000
10.03.07.05	License fees relevant to the Ministry of Defence	22,000	22,000
10.03.07.06	License fees relevant to the Dept. of Fisheries and Aquatic Resources	48,800	160,300
10.03.07.07	Levy on Rooms of Five Star Hotels	-	-
10.03.07.08	Company Registration Levy	-	-
10.03.07.09	Carbon Tax	-	-
10.03.07.10	Vehicle Entitlement Levy	560,000	106,000
10.03.07.11	Debt Repayment Levy	-	-
10.03.07.99	Other	153,200	150,700
10.03.08.00	Fees under the Certificate to be granted yearly to Notary	4,000	9,500
10.02.00.00	Registrar of the High Court		
10.03.09.00 10.03.10.00	Tax on the land leased out to foreigner Migrating Tax	6,000	11,000
10.03.10.00	Remittance Fee	1,000	500
10.00.11.00	ACCOMPANIES I CC	1,000	300

ESTIMATES - 2022 3.2.1 GOVERNMENT REVENUE - TAX REVENUE

TAX REVEN	UE (Cont.)		Rs: '000
Revenue	Description	2022	2022
Code	Description	Estimate	Revised Estimate
10.04	Taxes on Income & Profits	496,000,000	558,000,000
10.04.01.00	Corporate Tax	436,200,000	475,000,000
10.04.01.01	Income Tax	425,000,000	471,000,000
10.04.01.02	Dividend Tax	6,200,000	1,000,000
10.04.01.03	Remittance Tax	5,000,000	3,000,000
10.04.02.00	Non-Corporate Tax	46,000,000	53,000,000
10.04.02.01	PAYE	18,000,000	35,000,000
10.04.02.99	Other	28,000,000	18,000,000
10.04.03.00	Withholding Tax	12,000,000	25,000,000
10.04.03.01	On interest	3,000,000	10,000,000
10.04.03.99	On Fees & Other	9,000,000	15,000,000
10.04.04.00	Economic Service Charge	-	-
10.04.04.01	Domestic	-	-
10.04.04.02	Imports	-	-
10.04.05.00	Capital Gain Tax	800,000	1,100,000
10.04.06.00	Tax on Voluntary Disclosure	1,000,000	3,900,000

			Rs: '000
Revenue Code	Description	2022	2022
Revenue Coue	Description	Estimate	Revised Estimate
	Non-Tax Revenue	263,500,000	521,700,000
20.01	Revenue From Departmental Enterprises	18,200,000	18,147,000
20.01.01.00	Railways	8,900,000	8,900,000
20.01.02.00	Postal	9,100,000	9,100,000
20.01.03.00	Stores Advance Account (Explosive Items)	130,000	80,000
20.01.04.00	Prisons Industrial and Agricultural Advance Account	70,000	67,000
20.02	Return on Government Assets	60,000,000	55,000,000
20.02.01.00	Rent	7,000,000	7,000,000
20.02.01.01	Rent on government building & housing	1,800,000	1,300,000
20.02.01.02	Rent on crown forests	2,500,000	3,000,000
20.02.01.03	Rent from land & other	100,000	100,000
20.02.01.04	Lease rental from regional Plantation Companies	1,700,000 900,000	1,400,000
20.02.01.99	Other rental	8,000,000	1,200,000
20.02.02.00 20.02.02.01	Interest On landing	6,200,000	7,000,000
20.02.02.01	On lending	1,200,000	5,450,00 0 900,000
	1 Sri Lanka Ports Authority	500,000	
	2 National Development Bank	· ·	450,000
	3 Development Finance Corporation of Ceylon	900,000	800,000
	4 Other	3,600,000	3,300,000
20.02.02.99	Other	1,800,000	1,550,000
20.02.03.00	Profits	38,000,000	34,700,000
	1 Banks	9,650,000 13,000,000	9,650,000
	2 Telecommunication Regulatory Commission		13,000,000
	3 National Insurance Trust Fund	3,350,000	3,350,000
	4 Others	12,000,000	8,700,000
20.02.04.00	Dividends	7,000,000	6,300,000
	1 Sri Lanka Telecom	2,000,000	2,000,000
	2 Banks	1,670,000	800,000
20.02.05.00	3 Others Transferring Surplus Fund from Public Enterprises	3,330,000	3,500,000
20.03	Sale Proceeds and Charges	90,700,000	105,153,000
20.03.01.00	Departmental Sales	100,000	90,000
20.03.02.00	Administrative Fees and Charges	38,128,000	54,644,000
20.03.02.01	Audit fees	300,000	300,000
20.03.02.02	Air navigation fees	-	-
20.03.02.03	Fees under Registration of Persons Act No.32 of 1968	352,000	431,000
20.03.02.04	Fees of Department of Survey	450,000	300,000
20.03.02.05	Service charges of Government Press	800,000	800,000
20.03.02.06	Fees under the Fauna & Flora Protection Ordinance	18,000	18,000
20.03.02.07	Fess of Passports, Visas & Dual Citizenship	8,480,000	23,500,000
20.03.02.08	Embarkation Levy	11,500,000	16,500,000
20.03.02.09	Fees of Department of Valuation	83,000	83,000
20.03.02.10	Fees of Registrar of Companies	230,000	242,000
20.03.02.11	Legal fees from corporation & statutory bodies	62,000	65,000
20.03.02.12	Fees recovered under the Public Contract Act	45,000	45,000
20.03.02.13	Examinations & other fees	325,000	100,000
20.03.02.14	Fees under the Motor Traffic Act & other receipts	7,400,000	7,000,000
20.03.02.15	Registration fees on motor vehicle transfers under the issuing motor vehicle permits on concessionary terms	3,000	-
20.03.02.16	Air craft rentals	100,000	15,000
20.03.02.17	Fees on local sale of Garments	164,000	147,000
20.03.02.18	Fees relevant to the Department of Agriculture	425,000	600,000
20.03.02.19	Fees relevant to the Botanical Gardens	700,000	300,000
20.03.02.20	Accounting and Auditing Standards Cess Levy	-	-
20.03.02.21	Fees relevent to the Ministry of Petroleum Industries	191,000	198,000
20.03.02.99	Sundries	6,500,000	4,000,000
20.03.03.00	Fines and Forfeits	3,862,000	3,656,000
20.03.03.01	Fines and Forfeits -Customs	2,562,000	2,056,000
20.03.03.02	Fines and Forfeits -Other	1,300,000	1,600,000
20.03.04.00	Public Officer's Motor Cycle Premium	14 200 000	- 22 100 000
20.03.05.00 20.03.06.00	Treasury Bonds Premium Revenue from the United Nations Peace Keeping Operations	14,200,000	23,100,000
		1,500,000	4,053,000
20.03.07.00	Government Paddy Purchasing Programme		
20.03.07.00 20.03.08.00	Government Paddy Purchasing Programme Revenue from Sales of Hydropower	310,000 1,300,000	310,000 1,300,000

ESTIMATES - 2022

3.2.2 GOVERNMENT REVENUE - NON TAX REVENUE

NON TAX REVENUE (Cont.)

Rs: '000

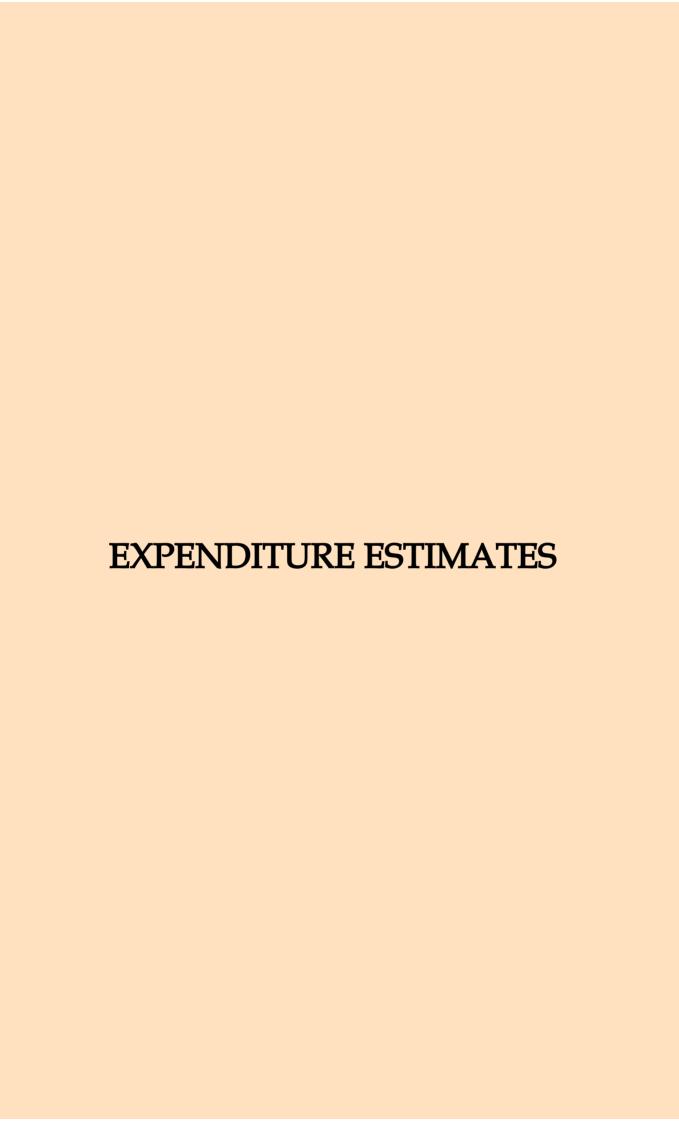
	FIVE (Cont.)	2022	2022
Revenue	Description	Estimate	Revised Estimate
Code		Estimate	Revised Estimate
20.04	Social Security Contributions	38,000,000	37,000,000
20.04.01.00	Central Government	24,500,000	24,000,000
20.04.02.00	Provincial Councils	13,500,000	13,000,000
20.05	Current Transfers	37,100,000	34,700,000
20.05.01.00	Central Bank Profits	25,000,000	31,000,000
20.05.99.00	National Lotteries Board and Other transfers	12,100,000	3,700,000
20.06	Capital Revenue	19,500,000	271,700,000
20.06.01.00	Divestiture Proceeds	-	-
20.06.02.00	Sale of Capital Assets	500,000	700,000
20.06.02.01	Vehicles	375,000	375,000
20.06.02.02	Other	125,000	325,000
20.06.03.00	Domestic Capital Transfers	-	
20.06.04.00	Recovery of Loans	19,000,000	271,000,000
	1 Sri Lanka Ports Authority	5,000,000	6,000,000
	2 National Development Bank	600,000	-
	3 Development Finance Corporation of Ceylon	4,300,000	4,300,000
	4 Ceylon Petroleum Corporation (Indian line of credit)		250,000,000
	5 Other	9,100,000	10,700,000
	Grants	10,000,000	10,000,000
30.01.01.00	Foreign Grants	10,000,000	9,900,000
30.01.02.00	Domestic Grants		100,000
	Total (Tax Revenue + Non Tax Revenue + Grants)	2,260,500,000	2,383,700,000

ESTIMATES - 2022 3.2.3 PROVINCIAL COUNCIL REVENUE

Rs: '000

		2022	2022
Revenue Code	Description	Estimate	Revised Estimate
40.00	PROVINCIAL COUNCIL REVENUE		
40.01.00.00	Transfers by the Government	14,000,000	15,000,000
40.01.01.00	Nation Building Tax	=	-
40.01.01.01	Domestic	=	-
40.01.01.02	Imports	-	-
40.01.02.00	Stamp Duty	13,000,000	14,000,000
40.01.03.00	Motor Vehicle Registration Fees	1,000,000	1,000,000
40.02.00.00	Devolved Revenue	46,500,000	47,300,000
40.02.01.00	Liqour Licence Fees	1,400,000	1,400,000
40.02.02.00	Motor Vehicle Licence Fees	11,200,000	12,000,000
40.02.03.00	Other Licence Fees	300,000	300,000
40.02.04.00	Stamp Duty	24,000,000	24,000,000
40.02.05.00	Court Fines	4,070,000	4,070,000
40.02.06.00	Rent	930,000	930,000
40.02.07.00	Interest	1,400,000	1,400,000
40.02.08.00	Other	3,200,000	3,200,000
	Total	60,500,000	62,300,000

Grand Total (Tax Revenue + Non Tax Revenue + Grants + Provincial 2,321,000,000 2,446,000,000



Object Code Object Category/Title

1603

	Recurrent Expenditure
	Personal Emoluments
1001	Salaries and Wages
1002	Overtime and Holiday Payments
1003	Other Allowances
	Travelling Expenses
1101	Domestic
1102	Foreign
	Supplies
1201	Stationery and Office Requisites
1202	Fuel
1203	Diets and Uniforms
1204	Medical Supplies
1205	Other
	Maintenance Expenditure
1301	Vehicles
1302	Plant and Machinery
1303	Buildings and Structures
	Services
1401	Transport
1402	Postal and Communication
1403	Electricity and Water
1404	Rents and Local Taxes
1406	Interest Payment for Leased Vehicles
1408	Lease Rental for Vehicles procured Under Operational Leasing
1409	Other
	Transfers
1501	Welfare Programmes
1502	Retirement Benefits
1503	Public Institutions (Personal Emoluments)
1504	Development Subsidies
1505	Subscriptions and Contributions Fee
1506	Property Loan Interest to Public Servants
1507	Grants to Provincial Councils
1508	Other
1509	Public Institutions (Other Operational Expenditure)
	Interest Payments and Discounts
1601	Interest Payment for Domestic Debt
1602	Interest Payment for Foreign Debt
1603	Discounts on Treasury Bills and Treasury Bonds

Discounts on Treasury Bills and Treasury Bonds

Object Code Object Category/Title

	Other Recurrent Expenditure
1701	Losses and Write Off
1702	Contingency Services
1703	Implementation of the Official Languages Policy
	Capital Expenditure
	Rehabilitation and Improvement of Capital Assets
2001	Buildings and Structures
2002	Plant, Machinery and Equipment
2003	Vehicles
	Acquisition of Capital Assets
2101	Vehicles
2102	Furniture and Office Equipment
2103	Plant, Machinery and Equipment
2104	Buildings and Structures
2105	Land and Land Improvements
2106	Software Development
2108	Capital Payment for Leased Vehicles
	Capital Transfers
2201	Public Institutions
2202	Development Assistance
2203	Grants to Provincial Councils
2204	Transfers Abroad
2205	Capital Grants to Non-Public Institution
	Acquisition of Financial Assets
2301	Equity Contribution
2302	On-Lending
	Capacity Building
2401	Staff Training
	Other Capital Expenditure
2501	Restructuring
2502	Investments
2503	Contingency Services
2504	Contribution to Provincial Councils
2505	Procurement Preparedness
2506	Infrastructure Development
2507	Research and Development
2509	Other
	Public Debt Amortization
	Public Debt Repayments
3001	Domestic

3002

Foreign



REVISED ESTIMATE 2022

4.2 SUMMARY OF EXPENDITURE BY PROGRAM

Rs '000

Programme Code	Description	Recurrent Expenditure	Capital Expenditure	Total Expenditure
1	Operational Activities	2,997,117,147	1,998,428,764	4,995,545,911
2	Development Activities	638,835,890	596,968,199	1,235,804,089
	Total	3,635,953,037	2,595,396,963	6,231,350,000

REVISED ESTIMATE 2022 4.3 NATIONAL LEVEL FINANCING

Rs '000

	1000
	2022
	Revised Estimate
Total Financing	6,231,350,000
Domestic	5,451,758,219
11 Domestic Funds	2,514,466,217
17 Foreign Finance Associated Costs	35,468,560
18 Foreign Financing Related Domestic Co-Financing	700,000
21 Special Law	2,901,123,442
Foreign	779,591,781
12 Foreign Loans	763,718,040
13 Foreign Grants	14,763,741
14 Reimbursable Foreign Loans	1,060,000
15 Reimbursable Foreign Grants	25,000
16 Counterpart Funds	25,000

REVISED ESTIMATE 2022

4.4 GOVERNMENT EXPENDITURE BY MINISTRY/ SPECIAL SPENDING UNIT

Rs '000

		Rs '000
	Ministry/ Special Spending Unit	2022
		Revised
		Estimate
Recu	rrent Expenditure	3,635,953,037
Spec	ial Spending Unit	12,466,636
001	His Excellency the President	2,477,900
002	Office of the Prime Minister	1,213,450
004	Judges of the Superior Courts	405,100
005	Office of the Cabinet of Ministers	183,650
006	Office of the Public Service Commission	292,163
007	Judicial Service Commission	99,442
008	National Police Commission	148,600
009	Administrative Appeals Tribunal	31,905
010	Commission to Investigate Allegations of Bribery or	575,545
	Corruption	
011	Office of the Finance Commission	97,826
013	Human Rights Commission of Sri Lanka	235,300
016	Parliament	3,307,810
017	Office of the Leader of the House of Parliament	64,300
018	Office of the Chief Government Whip of Parliament	157,785
019	Office of the Leader of the Opposition of Parliament	183,080
020	Election Commission	867,240
021	National Audit Office	2,082,080
022	Office of the Parliamentary Commissioner for	28,650
025	Administration	14.010
	Delimitation Commission	14,810
Mini	stry / State Ministry	3,623,486,401
101	Ministry of Buddha Sasana, Religious and Cultural	5,712,000
102	Affairs Ministry of Finance, Economic Stabilization and	1,664,548,644
102	National Policies	1,004,040,044
103	Ministry of Defence	341,510,381
105	Ministry of Mass Media	20,402,000
110	Ministry of Justice, Prisons Affairs and	23,236,770
	Constitutional Reforms	
111	Ministry of Health	210,993,000

	Ministry/ Special Spending Unit	
		Revised
		Estimate
440		47.000.040
112	Ministry of Foreign Affairs	17,393,010
116	Ministry of Trade, Commerce and Food Security	4,607,650
117	Ministry of Transport and Highways	34,283,400
118	Ministry of Agriculture	120,345,702
119	Ministry of Power & Energy	759,650
122	Ministry of Tourism and Lands	7,119,000
123	Ministry of Urban Development and Housing	2,984,051
126	Ministry of Education	168,010,200
130	Ministry of Public Administration, Home Affairs,	744,728,000
125	Provincial Councils and Local Government	4 042 000
135 149	Ministry of Plantation Industries	4,943,000
151	Ministry of Industries	2,252,550 2,853,000
160	Ministry of Fisheries Ministry of Francisco and Francisco	
	Ministry of Environment	1,218,900
161	Ministry of Wildlife and Forest Resources Conservation	4,511,100
166	Ministry of Water Supply	763,608
171	Ministry of Women, Child Affairs and Social	112,419,670
	Empowerment	
176	Ministry of Ports and Shipping	1,032,175
186	Ministry of Technology	2,653,140
187	Ministry of Investment Promotion	2,154,750
189	Ministry of Public Security	105,767,050
193	Ministry of Labour and Foreign Employment	4,497,400
194	Ministry of Sports and Youth Affairs	4,529,600
198	Ministry of Irrigation	7,257,000
Capi	tal Expenditure	
Spec	ial Spending Unit	1,101,905
001	His Excellency the President	566,520
002	Office of the Prime Minister	219,300
004	Judges of the Superior Courts	10,800
005	Office of the Cabinet of Ministers	34,300
006	Office of the Public Service Commission	11,800
007	Judicial Service Commission	1,100
008	National Police Commission	4,410

	Ministry/ Special Spending Unit	
	winistry/ Special Spending Office	Revised Estimate
009	Administrative Appeals Tribunal	200
010	Commission to Investigate Allegations of Bribery or	15,900
011	Corruption Office of the Finance Commission	3,050
	Office of the Finance Commission	
013	Human Rights Commission of Sri Lanka	2,600
016 017		132,000 850
017	Caracter of the Sewiter of the fireways of Furnithment	1,300
019	r	
020	o the order of the officers of the order of	16,000 61,000
	Election Commission	20,500
	National Audit Office	20,300
022	Office of the Parliamentary Commissioner for Administration	200
025	Delimitation Commission	75
Mini	stry / State Ministry	1,083,825,058
	Ministry of Buddha Sasana, Religious and Cultural	1,165,600
	Affairs	
102	Ministry of Finance, Economic Stabilization and	184,590,189
100	National Policies	24.015.250
	Ministry of Defence	34,815,250
105	Ministry of Mass Media	859,900
110	Ministry of Justice, Prisons Affairs and Constitutional Reforms	8,588,600
111	Ministry of Health	37,077,000
112	•	467,000
116	Ministry of Trade, Commerce and Food Security	4,764,450
117	Ministry of Transport and Highways	273,025,000
118	Ministry of Agriculture	18,864,783
119	Ministry of Power & Energy	269,036,100
122	Ministry of Tourism and Lands	3,288,000
123	Ministry of Urban Development and Housing	22,221,020
126	Ministry of Education	33,907,500
130	Ministry of Public Administration, Home Affairs,	51,946,000
	Provincial Councils and Local Government	
135	Ministry of Plantation Industries	10,979,000
149	Ministry of Industries	2,341,200
151	Ministry of Fisheries	3,519,000

	Ministry/ Special Spending Unit	
		Revised
		Estimate
		Louinate
160	Ministry of Environment	463,000
161	Ministry of Wildlife and Forest Resources	3,083,400
	Conservation	
166	Ministry of Water Supply	30,099,276
171	Ministry of Women, Child Affairs and Social	3,929,630
	Empowerment	
176	Ministry of Ports and Shipping	4,776,600
186	Ministry of Technology	2,861,700
187	Ministry of Investment Promotion	1,812,660
189	Ministry of Public Security	7,107,200
193	Ministry of Labour and Foreign Employment	715,000
194	Ministry of Sports and Youth Affairs	1,446,000
198	Ministry of Irrigation	66,075,000
Publ	ic Debt Amortization	
Mini	stry / State Ministry	1,510,470,000
102	Ministry of Finance, Economic Stabilization and	1,510,470,000
	National Policies	
Total	Expenditure	

REVISED ESTIMATE 2022 4.5 SUMMARY OF EXPENDITURE BY CATEGORY AND OBJECT CODE

		Rs '000
Object	Expenditure Category	<u> </u>
		Revised
		Estimates
	Recurrent Expenditure	3,635,953,037
	Personal Emoluments	739,601,934
1001	Salaries and Wages	419,965,842
1002	Overtime and Holiday Payments	42,946,636
1003	Other Allowances	276,689,456
	Travelling Expenses	17,410,672
1101	Domestic	16,164,466
1102	Foreign	1,246,206
	Supplies	162,710,060
1201	Stationery and Office Requisites	3,638,959
1202	Fuel	30,123,934
1203	Diets and Uniforms	41,606,177
1204	Medical Supplies	77,737,235
1205	Other	9,603,75
	Maintenance Expenditure	9,894,10
1301	Vehicles	4,610,17
1302	Plant and Machinery	3,852,66
1303	Buildings and Structures	1,431,262
	Services	65,629,741
1401	Transport	7,096,71
1402	Postal and Communication	4,127,130
1403	Electricity and Water	13,130,86
1404	Rents and Local Taxes	9,139,428
1406	Interest Payment for Leased	
1406	Vehicles	166,40
	Lease Rental for Vehicles	
1408	procured Under Operational	814,31
	Leasing	
1409	Other	31,154,87
	Transfers	1,211,226,68
1501	Welfare Programmes	353,678,26
1502	Retirement Benefits	317,973,667
1503	Public Institutions (Personal	77,813,609
1303	Emoluments)	77,813,

113,660,300

Emoluments)

1504

Development Subsidies

Object	Expenditure Category	
		Revised
		Estimates
1505	Subscriptions and Contributions	2,558,815
1000	Fee	2,500,010
1506	Property Loan Interest to Public	2,795,465
1507	Servants Grants to Provincial Councils	312,306,000
1508	Other	6,476,045
	Public Institutions (Other	
1509	Operational Expenditure)	23,964,520
	Interest Payments and Discounts	1,379,349,984
1601	Interest Payment for Domestic	995 240 09/
1001	Debt	885,349,984
1602	Interest Payment for Foreign Debt	124,000,000
1603	Discounts on Treasury Bills and	370,000,000
	Treasury Bonds	
1701	Other Recurrent Expenditure	50,129,854
1701	Losses and Write Off	79,353
1702	Contingency Services	50,000,000
1703	Implementation of the Official Languages Policy	50,501
	Capital Expenditure	1,084,926,963
	Rehabilitation and Improvement	
	of Capital Assets	27,067,383
2001	Buildings and Structures	10,792,685
2002	Plant, Machinery and Equipment	11,019,335
2003	Vehicles	5,255,363
	Acquisition of Capital Assets	94,461,327
2101	Vehicles	10,514,950
2102	Furniture and Office Equipment	5,095,770
2103	Plant, Machinery and Equipment	18,282,840
2104	Buildings and Structures	38,195,517
2105	Land and Land Improvements	18,741,050
2106	Software Development	3,077,550
2108	Capital Payment for Leased Vehicles	553,650
	Capital Transfers	113,663,490
2201	Public Institutions	63,264,370
2202	Development Assistance	35,992,270
2203	Grants to Provincial Councils	11,442,000
2204	Transfers Abroad	933,100

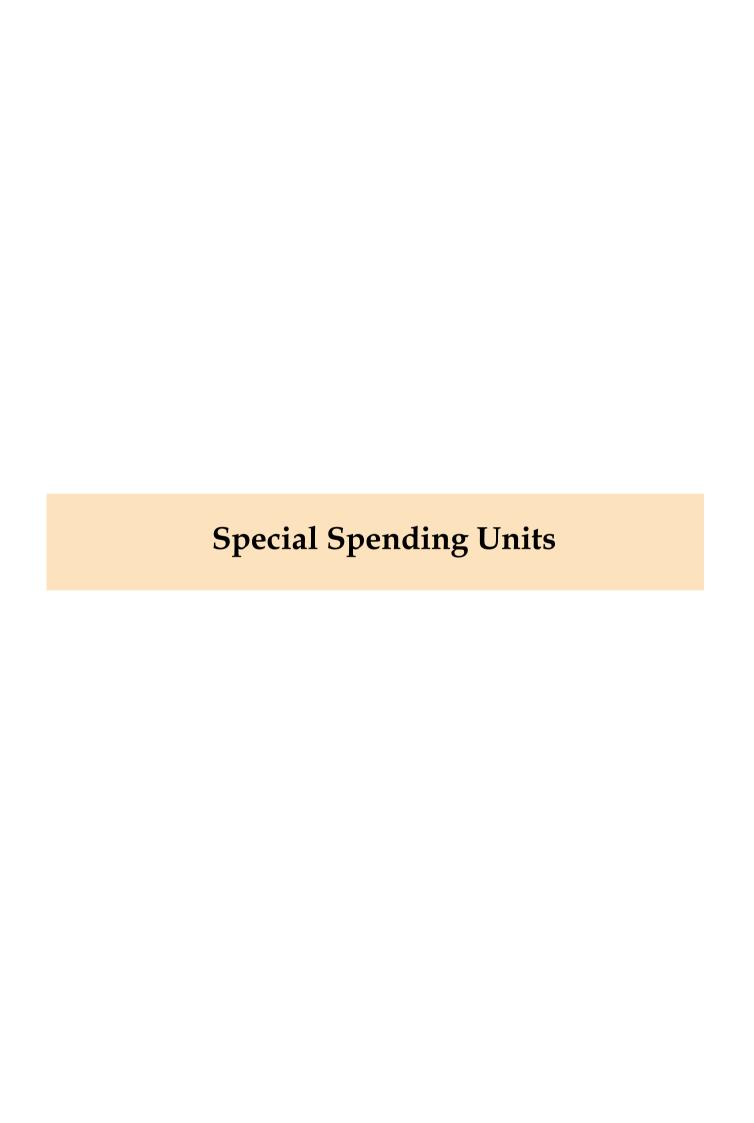
Object	Expenditure Category	
		Revised Estimates
2205	Capital Grants to Non-Public	2,031,750
	Institution Acquisition of Financial Assets	404,790,000
2301	Equity Contribution	133,465,000
2302	On-Lending	271,325,000
2302	Capacity Building	4,980,000
2401	Staff Training	4,980,000
2401	Other Capital Expenditure	439,964,763
2501		
2501	Restructuring	11,500
2503	Contingency Services	17,603,264
2504	Contribution to Provincial	16,284,000
2505	Councils Procurement Preparedness	45,245
2506	•	326,230,736
	Infrastructure Development	
2507	Research and Development	9,057,125
2509	Other	70,732,893
	Public Debt Amortization	1,510,470,00
	Public Debt Repayments	1,510,470,000
3001	Domestic	1,135,470,000
3002	Foreign	375,000,000
Total	Expenditure	6,231,350,00

REVISED ESTIMATES - 2022

4.6 DETAILED EXPENDITURE ESTIMATES - Volume 1				
Head No.	Ministry/Department	Page No.		
1 - 25	Special Spending Units (Head 1-25)	1		
1	His Excellency the President	10		
2	Office of the Prime Minister	17		
4	Judges of the Superior Courts	20		
5	Office of the Cabinet of Ministers	23		
6	Office of the Public Service Commission	25		
7	Judicial Service Commission	27		
8	National Police Commission	29		
9	Administrative Appeals Tribunal	31		
10	Commission to Investigate Allegations of Bribery or Corruption	33		
11	Office of the Finance Commission	36		
13	Human Rights Commission of Sri Lanka	38		
16	Parliament	40		
17	Office of the Leader of the House of Parliament	45		
18	Office of the Chief Govt. Whip of Parliament	47		
19	Office of the Leader of the Opposition of Parliament	49		
20	Election Commission	51		
21	National Audit Office	53		
22	Office of the Parliamentary Commissioner for Administration	55		
25	Delimitation Commission	57		
101	Ministry of Buddha Sasana, Religious and Cultural Affairs	59		
201	Department of Buddhist Affairs	79		
202	Department of Muslim Religious and Cultural Affairs	83		
203	Department of Christian Religious Affairs	87		
204	Department of Hindu Religious and Cultural Affairs	91		
205	Department of Public Trustee	94		
206	Department of Cultural Affairs	96		
207	Department of Archaeology	102		
208	Department of National Museums	106		
209	Department of National Archives	111		
102	Ministry of Finance, Economic Stabilization and National Policies	115		
237	Department of National Planning	139		
238	Department of Fiscal Policy	144		
239	Department of External Resources	146		
240	Department of National Budget	150		

Head No.	Ministry/Department	Page No.
241	Department of Public Enterprises	155
242	Department of Management Services	157
243	Department of Development Finance	159
244	Department of Trade and Investment Policies	163
245 D	epartment of Public Finance	165
246	Department of Inland Revenue	167
247	Sri Lanka Customs	170
248	Department of Excise	174
249	Department of Treasury Operations	179
250	Department of State Accounts	181
251	Department of Valuation	183
252	Department of Census and Statistics	185
280	Department of Project Management and Monitoring	189
296	Department of Import and Export Control	191
297	Department of The Registrar of Companies	193
323	Department of Legal Affairs	195
324	Department of Management Audit	197
329	Department of Information Technology Management	199
333	Office of the Comptroller General	201
103	Ministry of Defence	203
222	Sri Lanka Army	229
223	Sri Lanka Navy	235
224	Sri Lanka Air Force	241
304	Department of Meteorology	245
320	Department of Civil Security	247
325	Department of Sri Lanka Coast Guard	249
334	Department of Multi-purpose Development Task Force	251
105	Ministry of Mass Media	253
210	Department of Government Information	266
211	Department of Government Printing	270
308	Department of Posts	273
110	Ministry of Justice, Prisons Affairs and Constitutional Reforms	277
228	Courts Administration	299
229	Attorney General's Department	304
230	Legal Draftsman's Department	307
231	Department of Debt Conciliation Board	309
232	Department of Prisons	311

Head No.	Ministry/Department	Page No.
233	Department of Government Analyst	315
234	Office of the Registrar of the Supreme Court	317
235	Law Commission of Sri Lanka	320
326	Department of Community Based Corrections	322
111	Ministry of Health	325
220	Department of Ayurveda	356
112	Ministry of Foreign Affairs	363
116	Ministry of Trade, Commerce and Food Security	379
295	Department of Commerce	394
298	Department of Measurement Units, Standards and Services	396
299	National Intellectual Property Office of Sri Lanka	398
300	Department of Food Commissioner	400
301	Department of Co-operative Development (Registrar of Co-operative Societies)	403
302	Co-operative Employees Commission	405
	Limits of Advance Accounts Activities	407



REVISED ESTIMATES 2022

Special Spending Units

Special Spending Units include institutions which perform Specific Tasks that are not specified under any line Ministry

	Special Priorities
His Excellency the President	Discharge duties as the Head of the State, Head of the Executive and Head of the Government.
Office of the Prime Minister	Discharge functions and responsibilities of the Prime Minister as laid down in the Constitution and statutes.
Judges of the Superior Courts	Exercise general jurisdiction vested in the Superior Courts by the Constitution.
Office of the Cabinet of Ministers	Discharge and perform functions and duties assigned by the President or Cabinet of Ministers and provide support services to the Cabinet of Ministers.
Office of the Public Service Commission	Exercise of powers vested with the Commission by the Constitution relating to public officers
Judicial Service Commission	Exercise of powers vested with the Commission by the Constitution, relating to Judicial officers and scheduled public officers.
National Police Commission	Exercise of powers vested with the Commission by the Constitution relating to police officers
Administrative Appeals Tribunal	Discharge duties as an appellate body in respect of appeals made against decisions made by the Public Service Commission.
Commission to Investigate Allegations of Bribery or Corruption	Conduct investigations on complaints under the Bribery Act or Declaration of Assets and Liabilities Law and initiate criminal proceedings, where necessary.
Office of the Finance Commission	Provide assistance to the government to allocate funds from the National Budget for Provincial Councils.
Human Rights Commission of Sri Lanka	Facilitate the upholding of Human Rights.

Parliament	Exercise the legislative power of the people and full control over public finance as laid down in the Constitution.
Office of the Leader of the House of Parliament	Plan, co-ordinate, monitor and implement the annual legislative programmes of the Government in Parliament.
Office of the Chief Government Whip of Parliament	Co-ordinate all activities of the Government in Parliament.
Office of the Leader of Opposition of Parliament	Assist in proper and efficient functioning of the Opposition in Parliament.
Election Commission	Discharge powers, duties and functions assigned to the Election Commission and Commissioner General of Elections by the Constitution in order to conduct free and fair elections.
National Audit Office	Promote public accountability by carrying out audits and report to Parliament within the powers vested in the Constitution.
Office of the Parliamentary Commissioner for Administration	Conduct investigations and report on complaints made against public officers on infringement of fundamental rights.
Delimitation Commission	Review and redraw the constituency and other administrative boundaries through the participation of citizens, political parties and civil society with integrity, courtesy courtesy and transparency in accordance with law.

Head No.1 - 25 Special Spending Units Summary

Rs '000

	KS 000
Description	2022
	n. t. 1
	Revised Budget
	buuget
Recurrent Expenditure	12,466,636
Personal Emoluments	6,507,820
Salaries and Wages	3,202,310
Overtime and Holiday Payments	199,150
Other Allowances	3,106,360
Travelling Expenses	97,240
Domestic	52,665
Foreign	44,575
Supplies	1,396,553
Stationery and Office Requisites	185,480
Fuel	1,053,250
Diets and Uniforms	152,973
Other	4,850
Maintenance Expenditure	986,900
Vehicles	599,950
Plant and Machinery	318,080
Buildings and Structures	68,870
Services	2,814,878
Transport	217,220
Postal and Communication	370,000
Electricity and Water	438,250
Rents and Local Taxes	675,740
Interest Payment for Leased	0.0, 10
Vehicles	25,418
Lease Rental for Vehicles procured	95,700
Under Operational Leasing	93,700
Other	992,550
Transfers	663,040
Retirement Benefits	345,990
Subscriptions and Contributions Fee	25,700
Property Loan Interest to Public	41,810
Servants Other	240.540
	249,540
Other Recurrent Expenditure	205
Losses and Write Off	5
Implementation of the Official Languages Policy	200
Capital Expenditure	1,101,905
Rehabilitation and Improvement of	
Capital Assets	653,100
Buildings and Structures	359,600
Plant, Machinery and Equipment	52,200
Vehicles	241,300
Acquisition of Capital Assets	325,455
Furniture and Office Equipment	34,800
Plant, Machinery and Equipment	162,175
Buildings and Structures	7,500
Land and Land Improvements	1,000
Software Development	500
Capital Payment for Leased	
Vehicles	119,480

Description	2022
	Revised Estimate
Capital Transfers	1,000
Development Assistance	1,000
Capacity Building	19,350
Staff Training	19,350
Other Capital Expenditure	103,000
Other	103,000
Total Expenditure	13,568,541
Total Financing	13,568,541
Domestic	13,568,541

Head No.1 - 25 Special Spending Units Programme Summary

	Rs '000
Description .	2022
No.	Revised
-	Estimates
1 - His Excellency the President	
Operational Activities	2,944,420
Recurrent Expenditure	2,477,900
Capital Expenditure	466,520
Development Activities	100,000
Capital Expenditure	100,000
Total Expenditure	3,044,420
Recurrent Expenditure	2,477,900
Capital Expenditure	566,520
2 - Office of the Prime Minister	
Operational Activities	1,432,750
Recurrent Expenditure	1,213,450
Capital Expenditure	219,300
Total Expenditure	1,432,750
4 - Judges of the Superior Courts	
Operational Activities	415,900
Recurrent Expenditure	405,100
Capital Expenditure	10,800
Total Expenditure	415,900
5 - Office of the Cabinet of Ministers	
Operational Activities	217,950
Recurrent Expenditure	183,650
Capital Expenditure	34,300
Total Expenditure	217,950
6 - Office of the Public Service Commission	
Operational Activities	303,963
Recurrent Expenditure	292,163
Capital Expenditure	11,800
Total Expenditure	303,963
7 - Judicial Service Commission	
Operational Activities	100,542
Recurrent Expenditure	99,442
Capital Expenditure	1,100
Total Expenditure	100,542
8 - National Police Commission	
Operational Activities	153,010
Recurrent Expenditure	148,600
Capital Expenditure	4,410
Total Expenditure	153,010
9 - Administrative Appeals Tribunal	
Operational Activities	32,105
Recurrent Expenditure	31,905
Capital Expenditure	200
Total Expenditure	32,105

	D : 4	Rs '000
ਰੂ .	Description	2022
Head No.		Revised
		Estimates
10 -	Commission to Investigate Allegations of Bribery or Corruption	
	, .	
	Operational Activities	591,445
	Recurrent Expenditure	575,545
	Capital Expenditure Total Expenditure	15,900 591,445
11 -	Office of the Finance Commission	371,113
	Operational Activities	100,876
	Recurrent Expenditure	97,826
	Capital Expenditure Total Expenditure	3,050 100,876
13 -	Human Rights Commission of Sri Lanka	100,070
10	Trunian Rights Commission of Sir Lunia	
	Operational Activities	237,900
	Recurrent Expenditure	235,300
	Capital Expenditure Total Expenditure	2,600 237,900
16 -	Parliament	237,500
10 -	Tanianent	
	Operational Activities	3,439,810
	Recurrent Expenditure	3,307,810
	Capital Expenditure	132,000
17 -	Total Expenditure Office of the Leader of the House of	3,439,810
1/ -	Parliament	
	Operational Activities	65,150
	Recurrent Expenditure	64,300
	Capital Expenditure	850
	Total Expenditure	65,150
18 -	Office of the Chief Government Whip of	
	Parliament	
	Operational Activities	159,085
	Recurrent Expenditure	157,785
	Capital Expenditure	1,300
10	Total Expenditure	159,085
19 -	Office of the Leader of the Opposition of Parliament	
	Operational Activities	199,080
	Recurrent Expenditure	183,080
	Capital Expenditure	16,000
	Total Expenditure	199,080
20 -	Election Commission	
	Operational Activities	928,240
	Recurrent Expenditure	867,240
	Capital Expenditure	61,000
	Total Expenditure	928,240
21 -	National Audit Office	
	Operational Activities	2,102,580
	Recurrent Expenditure	2,082,080
	Capital Expenditure	20,500
	Total Expenditure	2,102,580
22 -	Office of the Parliamentary Commissioner	
	for Administration	
	Operational Activities	28,850
	Recurrent Expenditure	28,650
	Capital Expenditure	200
	Total Expenditure	28,850

	Rs.000
Description	2022
No.	
E Z	Revised
	Estimates
25 - Delimitation Commission	
Operational Activities	14,885
Recurrent Expenditure	14,810
Capital Expenditure	75
Total Expenditure	14,885
Grand Total	13,568,541
Total Recurrent	12,466,636
Total Capital	1,101,905

Head 001 - His Excellency the President Summary

	Rs '000
Description	2022
	Revised
	Estimates
Recurrent Expenditure	2,477,900
Personal Emoluments	655,170
Salaries and Wages	348,170
Overtime and Holiday Payments	70,000
Other Allowances	237,000
Travelling Expenses	26,000
Domestic	13,000
Foreign	13,000
Supplies	270,500
Stationery and Office Requisites	44,000
Fuel	218,000
Diets and Uniforms	5,000
Other	3,500
Maintenance Expenditure	450,000
Vehicles	310,000
Plant and Machinery	105,000
Buildings and Structures	35,000
Services	848,300
Transport	13,000
Postal and Communication	98,000
Electricity and Water	145,000
Rents and Local Taxes	243,000
Interest Payment for Leased Vehicles	14,300
Other	335,000
Transfers	227,830
Retirement Benefits	4,290
Property Loan Interest to Public Servants	4,000
Other	219,540
Other Recurrent Expenditure	100
Implementation of the Official	100
Languages Policy	F.((F00
Capital Expenditure	566,520
Rehabilitation and Improvement of Capital Assets	287,800
Buildings and Structures	54,000
Plant, Machinery and Equipment	17,000
Vehicles	216,800
Acquisition of Capital Assets	176,920
Furniture and Office Equipment	7,000
Plant, Machinery and Equipment	85,000
Buildings and Structures	2,000
Capital Payment for Leased Vehicles	82,920
Capital Transfers	1,000
Development Assistance	1,000
Capacity Building	800
Staff Training	800
Other Capital Expenditure	100,000
Other	100,000
Total Expenditure	3,044,420
Total Financing	3,044,420
Domestic	3,044,420
	, , ,

Employment Profile

Category	Approved	Actual
Senior Level	76	64
Tertiary Level	45	11
Secondary Level	496	275
Primary Level	654	188
Other (Casual/Temporary/Contract etc.)	495	280
Total	1,766	818

Salaries and Allowances for Revised Estimates 2022 are based on actual cadre as at 31.05.2022.

$\ensuremath{\mathsf{HEAD}}$ - 001 His Excellency the President

1 - Operational Activities

01 - Office of the President

	Rs '000
ਦੂ Category/Object/Item Description	2022
) O O O O O O O O O O O O O O O O O O O	Revised
Category/Object/Item Description Finance Code Graph Description Graph Description	Estimate
Recurrent Expenditure	400,170
Personal Emoluments	188,170
1001 Salaries and Wages	113,170
O .	112,000
21	1,170
1002 Overtime and Holiday Payments	20,000
1003 Other Allowances	55,000
Travelling Expenses	13,000
1101 Domestic	3,000
1102 Foreign	10,000
Supplies	25,000
1201 Stationery and Office Requisites	4,000
1202 Fuel	18,000
1203 Diets and Uniforms	1,500
1205 Other	1,500
Maintenance Expenditure	80,000
1301 Vehicles	60,000
1302 Plant and Machinery	5,000
1303 Buildings and Structures	15,000
Services	94,000
1401 Transport	3,000
Postal and Communication	8,000
1403 Electricity and Water	45,000
1404 Rents and Local Taxes	3,000
1409 Other	35,000
Capital Expenditure	81,000
Rehabilitation and Improvement of Capital Assets	72,000
2001 Buildings and Structures	10,000
2002 Plant, Machinery and Equipment	2,000
2003 Vehicles	60,000
Acquisition of Capital Assets	9,000
2102 Furniture and Office Equipment	2,000
2103 Plant, Machinery and Equipment	5,000
2104 Buildings and Structures	2,000
Total Expenditure	481,170
Total Financing	481,170
Domestic	481,170
11 Domestic Funds	480,000
21 Special Law	1,170

1 - Operational Activities

02 - General Administration and Establishment Services

		Rs '000
ಕ	ଟ୍ର Category/Object/Item Description	2022
rojee t	O O	Revised
Sub Project Object Item	Category/Object/Item Description	Estimate
55 0 1	Recurrent Expenditure	1,853,900
	Personal Emoluments	467,000
1001	Salaries and Wages	235,000
1002	Overtime and Holiday Payments	50,000
1003	Other Allowances	182,000
	Travelling Expenses	13,000
1101	Domestic	10,000
1102	Foreign	3,000
	Supplies	245,500
1201	Stationery and Office Requisites	40,000
1202	Fuel	200,000
1203	Diets and Uniforms	3,500
1205	Other	2,000
	Maintenance Expenditure	370,000
1301	Vehicles	250,000
1302	Plant and Machinery	100,000
1303	Buildings and Structures	20,000
	Services	754,300
1401	Transport	10,000
1402	Postal and Communication	90,000
1403	Electricity and Water	100,000
1404	Rents and Local Taxes	240,000
1406	Interest Payment for Leased Vehicles	14,300
1409	Other	300,000
	Transfers	4,000
1506	Property Loan Interest to Public	4,000
	Servants	
	Other Recurrent Expenditure	100
1703	Implementation of the Official	100
	Languages Policy	
	Capital Expenditure	373,720
	Rehabilitation and Improvement of	205,000
2001	Capital Assets	40,000
2001	Buildings and Structures	40,000
2002 2003	Plant, Machinery and Equipment	15,000
2003	Vehicles	150,000
01.00	Acquisition of Capital Assets	167,920
2102	Furniture and Office Equipment	5,000
2103	Plant, Machinery and Equipment	80,000
2108	Capital Payment for Leased Vehicles	82,920
0.404	Capacity Building	800
2401	Staff Training	800
Total Expenditure		2,227,620
Total Finan		2,227,620
_	nestic	2,227,620 2,227,620
Don	nestic Funds	2,221,020

1 - Operational Activities

03 - Facilities to the Former Presidents

			Rs '000
ti	ode	Category/Object/Item Description	2022
Sub Project	Object Item Finance Code		Revised
I due	Object Item Financ		Estimate
0)	0 1 1	Recurrent Expenditure	28,590
002		Former President - Hon.	4,170
		C.B.Kumarathunga	
1	1502	Retirement Benefits	1,170
		1	1,170
	1508	Other	3,000
004		Widow of Former President - Mrs.	2,080
1	1502	H.Premadasa Retirement Benefits	780
	1502	Other	1,300
005		Former President - Hon. Mahinda	11,170
003		Rajapaksa	11,170
1	1502	Retirement Benefits	1,170
	2	1	1,170
1	1508	Other	10,000
006		Former President - Hon Maithripala	11,170
		Sirisena	
1	1502	Retirement Benefits	1,170
	_	1	1,170
1	1508	Other	10,000
000		Capital Expenditure	10,800
002		Former President - Hon.	3,000
2	2001	C.B.Kumarathunga Buildings and Structures	1,000
	2003	Vehicles	2,000
004		Widow of Former President - Mrs.	1,800
001		H.Premadasa	1,000
2	2001	Buildings and Structures	1,000
2	2003	Vehicles	800
005		Former President - Hon. Mahinda	3,000
		Rajapaksa	
2	2001	Buildings and Structures	1,000
2	2003	Vehicles	2,000
006		Former President - Hon Maithripala	3,000
_		Sirisena	4.000
	2001	Buildings and Structures	1,000
2	2003	Vehicles	2,000
Total Expenditure		39,390	
Total Financing Domestic		39,390	
11			39,390 35,880
21		estic Funds al Law	35,880 3,510
	3pec1	ат ьаж	3,310

1 - Operational Activities

04 - Public Institutions, Special Agencies and Development Projects

			Rs '000
+		ਊ Category/Object/Item Description	2022
rojec		8	Revised
Sub Project	Object Item	Category/Object/Item Description	Estimate
S	0 #		405.040
		Recurrent Expenditure	195,240
001		National Salaries and Cadre	65,000
		Commission	
	1508	Other	65,000
010		Presidential Commissions	100,240
	1508	Other	100,240
037		Presidential Task Forces	30,000
	1508	Other	30,000
		Capital Expenditure	1,000
001		National Salaries and Cadre	600
		Commission	
	2202	Development Assistance	600
037		Presidential Task Forces	400
	2202	Development Assistance	400
	Total Expenditure 196,24		
Tot	al Fina	ncing	196,240
	Do	mestic	196,240
11	Do	mestic Funds	196,240

2 - Development Activities

06 - National Level Guidance and Coordination for National Priorities

Category/Object/Item Description 2022 Revised Estimate			Rs '000
Recurrent Expenditure	#	ਊ Category/Object/Item Description	2022
Recurrent Expenditure	rojec t	O 8	Revised
Recurrent Expenditure	ıb P.	namen	Estimate
016 Sri Lanka Computer Emergency Readiness Team (SL CERT) - 1508 Other - 017 Information and Communication Technology Agency of Sri Lanka (ICTA) - 1508 Other - Capital Expenditure 100,000 003 Development Initiatives, Coordination and Monitoring 100,000 2509 Other 100,000 016 Sri Lanka Computer Emergency Readiness Team (SL CERT) - 2205 Capital Grants to Non-Public Institution - 017 Information and Communication Technology Agency of Sri Lanka (ICTA) - 2205 Capital Grants to Non-Public Institution - 018 Digitization of Economy Institution - 010 Software Development - 000 Total Expenditure 100,000	3 0		
Readiness Team (SL CERT) 1508	01.6		-
Information and Communication Technology Agency of Sri Lanka (ICTA) 1508	016		-
Technology Agency of Sri Lanka (ICTA)	150	Other	-
Capital Expenditure 100,000 Output Development Initiatives, 100,000 Coordination and Monitoring 2509 Other 100,000 Output Development Emergency 100,000 Output Development Emergency 100,000 Output Development Emergency 100,000 Output Development 100,000 Total Financing 100,000 Domestic 100,000 Output Districtives, 100,000 Out	017	Technology Agency of Sri Lanka	-
Development Initiatives, Coordination and Monitoring100,0002509Other100,000016Sri Lanka Computer Emergency Readiness Team (SL CERT)-2205Capital Grants to Non-Public Institution-017Information and Communication Technology Agency of Sri Lanka (ICTA)-2205Capital Grants to Non-Public Institution-018Digitization of Economy 	150	Other	-
Coordination and Monitoring 2509 Other 100,000 016 Sri Lanka Computer Emergency Readiness Team (SL CERT) 2205 Capital Grants to Non-Public Institution 017 Information and Communication Technology Agency of Sri Lanka (ICTA) 2205 Capital Grants to Non-Public Institution 018 Digitization of Economy 2106 Software Development Total Expenditure 100,000 Total Financing 100,000 Domestic 100,000		Capital Expenditure	100,000
2509 Other 100,000 016 Sri Lanka Computer Emergency Readiness Team (SL CERT) 2205 Capital Grants to Non-Public Institution 017 Information and Communication Technology Agency of Sri Lanka (ICTA) 2205 Capital Grants to Non-Public Institution 018 Digitization of Economy 2106 Software Development Total Expenditure 100,000 Total Financing 100,000 Domestic	003		100,000
O16 Sri Lanka Computer Emergency Readiness Team (SL CERT) 2205 Capital Grants to Non-Public Institution O17 Information and Communication Technology Agency of Sri Lanka (ICTA) 2205 Capital Grants to Non-Public Institution O18 Digitization of Economy 2106 Software Development Total Expenditure Total Financing 100,000 Total Financing 100,000	250	G	100.000
Readiness Team (SL CERT) 2205 Capital Grants to Non-Public Institution 017 Information and Communication Technology Agency of Sri Lanka (ICTA) 2205 Capital Grants to Non-Public Institution 018 Digitization of Economy 2106 Software Development Total Expenditure 100,000 Total Financing 100,000	016	5 2-10-1	-
Institution 017 Information and Communication Technology Agency of Sri Lanka (ICTA) 2205 Capital Grants to Non-Public Institution 018 Digitization of Economy 2106 Software Development Total Expenditure 100,000 Total Financing 100,000	010		
Information and Communication Technology Agency of Sri Lanka (ICTA) 2205 Capital Grants to Non-Public Institution 018 Digitization of Economy 2106 Software Development Total Expenditure 100,000 Total Financing 100,000	220	cupital Grants to Ivon I uone	-
Technology Agency of Sri Lanka (ICTA) 2205 Capital Grants to Non-Public Institution 018 Digitization of Economy 2106 Software Development Total Expenditure 100,000 Total Financing 100,000 Domestic 100,000		Institution	
(ICTA) 2205 Capital Grants to Non-Public Institution - 018 Digitization of Economy - 2106 Software Development - Total Expenditure 100,000 Total Financing 100,000 Domestic 100,000	017		-
Institution			
Digitization of Economy - 2106 Software Development - Total Expenditure 100,000 Total Financing 100,000 Domestic 100,000	220	Capital Grants to Non-Public	-
Total Expenditure 100,000 Total Financing 100,000 Domestic 100,000		Institution	
Total Expenditure 100,000 Total Financing 100,000 Domestic 100,000	018	Digitization of Economy	-
Total Financing 100,000 Domestic 100,000	210	Software Development	-
Domestic 100,000	Total Expenditure 10		
	Total Financing 100		
11 Domestic Funds 100,000		Domestic	100,000
	11	Domestic Funds	100,000

Head 002 - Office of the Prime Minister Summary

Rs '000 Description 2022 Revised Estimates Recurrent Expenditure 1,213,450 **Personal Emoluments** 469,000 Salaries and Wages 210,000 Overtime and Holiday Payments 70,000 Other Allowances 189,000 **Travelling Expenses** 19,000 Domestic 7,000 Foreign 12,000 Supplies 133,450 Stationery and Office Requisites 27,000 105,000 Diets and Uniforms 1,450 **Maintenance Expenditure** 229,500 Vehicles 153,000 Plant and Machinery 74,000 **Buildings and Structures** 2,500 Services 359,500 Transport 19,500 Postal and Communication 29,000 Electricity and Water 76,000 Rents and Local Taxes 16,000 Other 219,000 Transfers 3,000 Property Loan Interest to Public Servants 3,000 Capital Expenditure 219,300 Rehabilitation and Improvement of Capital 205,500 Assets **Buildings and Structures** 198,000 Plant, Machinery and Equipment 4,000 Vehicles 3,500 **Acquisition of Capital Assets** 13,000 Furniture and Office Equipment 6,000 Plant, Machinery and Equipment 7,000 **Capacity Building** 800 Staff Training 800 1,432,750 **Total Expenditure Total Financing** 1,432,750 Domestic 1,432,750

Employment Profile

Category	Approved	Actual
Senior Level	49	30
Tertiary Level	11	06
Secondary Level	157	144
Primary Level	172	132
Other (Casual/Temporary/Contract etc.)	186	10
Total	575	322

Salaries and Allowances for Revised Estimates 2022 are based on actual cadre as at 31.05.2022.

HEAD - 002 Office of the Prime Minister

1 - Operational Activities

01 - Office of the Prime Minister

		Rs '000
+	ਲ੍ਹੇ Category/Object/Item Description	2022
rojec t	8	Revised
Sub Project Object Item	Category/Object/Item Description	Estimate
S O	Recurrent Expenditure	759,950
	Personal Emoluments	180,000
1001	Salaries and Wages	82,000
1002	Overtime and Holiday Payments	29,000
1003	Other Allowances	69,000
	Travelling Expenses	13,000
1101	Domestic	3,000
1102	Foreign	10,000
	Supplies	79,450
1201	Stationery and Office Requisites	19,000
1202	Fuel	60,000
1203	Diets and Uniforms	450
	Maintenance Expenditure	179,000
1301	Vehicles	118,000
1302	Plant and Machinery	59,000
1303	Buildings and Structures	2,000
	Services	308,500
1401	Transport	14,500
1402	Postal and Communication	20,000
1403	Electricity and Water	65,000
1404	Rents and Local Taxes	15,000
1409	Other	194,000
	Capital Expenditure	204,500
	Rehabilitation and Improvement of	195,500
2001	Capital Assets	190,000
2001	Buildings and Structures Plant, Machinery and Equipment	3,000
2002	Vehicles	2,500
		9,000
2102	Acquisition of Capital Assets Furniture and Office Equipment	5,000
2102	Plant, Machinery and Equipment	4,000
2103	Total Expenditure	964,450
Total Financing		964,450
	mestic	964,450
	mestic Funds	964,450

HEAD - 002 Office of the Prime Minister

1 - Operational Activities

02 - General Administration and Establishment Services

Category/Object/Item Description 2022 Revised Estimate			Rs '000
Recurrent Expenditure 453,500 Personal Emoluments 289,000 1001 Salaries and Wages 128,000 1002 Overtime and Holiday Payments 41,000 1003 Other Allowances 6,000 Travelling Expenses 6,000 1101 Domestic 4,000 1102 Foreign 2,000 Supplies 54,000 1201 Stationery and Office Requisites 8,000 1202 Fuel 45,000 1203 Diets and Uniforms 1,000 Maintenance Expenditure 50,500 1301 Vehicles 35,000 1302 Plant and Machinery 15,000 1303 Buildings and Structures 50 Services 51,000 1401 Transport 5,000 1402 Postal and Communication 9,000 1403 Electricity and Water 11,000 1404 Rents and Local Taxes 1,000 1409 Other 25,000	#	ਲੂ Category/Object/Item Description	2022
Recurrent Expenditure 453,500 Personal Emoluments 289,000 1001 Salaries and Wages 128,000 1002 Overtime and Holiday Payments 41,000 1003 Other Allowances 6,000 Travelling Expenses 6,000 1101 Domestic 4,000 1102 Foreign 2,000 Supplies 54,000 1201 Stationery and Office Requisites 8,000 1202 Fuel 45,000 1203 Diets and Uniforms 1,000 Maintenance Expenditure 50,500 1301 Vehicles 35,000 1302 Plant and Machinery 15,000 1303 Buildings and Structures 50 Services 51,000 1401 Transport 5,000 1402 Postal and Communication 9,000 1403 Electricity and Water 11,000 1404 Rents and Local Taxes 1,000 1409 Other 25,000	rojec t	8	Revised
Recurrent Expenditure 453,500 Personal Emoluments 289,000 1001 Salaries and Wages 128,000 1002 Overtime and Holiday Payments 41,000 1003 Other Allowances 6,000 Travelling Expenses 6,000 1101 Domestic 4,000 1102 Foreign 2,000 Supplies 54,000 1201 Stationery and Office Requisites 8,000 1202 Fuel 45,000 1203 Diets and Uniforms 1,000 Maintenance Expenditure 50,500 1301 Vehicles 35,000 1302 Plant and Machinery 15,000 1303 Buildings and Structures 50 Services 51,000 1401 Transport 5,000 1402 Postal and Communication 9,000 1403 Electricity and Water 11,000 1404 Rents and Local Taxes 1,000 1409 Other 25,000	ub P Objec em	inan	Estimate
Personal Emoluments 289,000 1001 Salaries and Wages 128,000 1002 Overtime and Holiday Payments 41,000 1003 Other Allowances 120,000 Travelling Expenses 6,000 1101 Domestic 4,000 1102 Foreign 2,000 Supplies 54,000 1201 Stationery and Office Requisites 8,000 1202 Fuel 45,000 1203 Diets and Uniforms 1,000 Maintenance Expenditure 50,500 Wehicles 35,000 1301 Vehicles 35,000 1302 Plant and Machinery 15,000 1303 Buildings and Structures 500 Services 51,000 1401 Transport 5,000 1402 Postal and Communication 9,000 1403 Relate and Local Taxes 1,000 1404 Rents and Local Taxes 1,000 1506<	S		453,500
1002 Overtime and Holiday Payments 41,000 1003 Other Allowances 120,000 Travelling Expenses 6,000 1101 Domestic 4,000 1102 Foreign 2,000 Supplies 54,000 1201 Stationery and Office Requisites 8,000 1202 Fuel 45,000 1203 Diets and Uniforms 1,000 Maintenance Expenditure 50,500 1301 Vehicles 35,000 1302 Plant and Machinery 15,000 1303 Buildings and Structures 50 Services 51,000 Services 51,000 Services 51,000 Services 51,000 Services 51,000 Services 51,000 1401 Transport 5,000 1402 Postal and Communication 9,000 1403 Electricity and Water 1,000		-	·
1002 Overtime and Holiday Payments 41,000 1003 Other Allowances 120,000 Travelling Expenses 6,000 1101 Domestic 4,000 1102 Foreign 2,000 Supplies 54,000 1201 Stationery and Office Requisites 8,000 1202 Fuel 45,000 1203 Diets and Uniforms 1,000 Maintenance Expenditure 50,500 Maintenance Expenditure 50,500 1301 Vehicles 35,000 1302 Plant and Machinery 15,000 1303 Buildings and Structures 50,000 Services 51,000 1401 Transport 5,000 1402 Postal and Communication 9,000 1403 Electricity and Water 11,000 1404 Rents and Local Taxes 1,000 1409 Other 25,000 Transfers 3,000 5	1001	Salaries and Wages	128,000
1003 Other Allowances	1002	•	41,000
1101 Domestic 4,000 1102 Foreign 2,000 Supplies 54,000 1201 Stationery and Office Requisites 8,000 1202 Fuel 45,000 1203 Diets and Uniforms 1,000 Maintenance Expenditure 50,500 1301 Vehicles 35,000 1302 Plant and Machinery 15,000 1303 Buildings and Structures 500 Services 51,000 1401 Transport 5,000 1402 Postal and Communication 9,000 1403 Electricity and Water 11,000 1404 Rents and Local Taxes 1,000 1409 Other 25,000 Transfers 3,000 5ervants 3,000 Capital Expenditure 14,800 Rehabilitation and Improvement of Capital Assets 8,000 2001 Buildings and Structures 8,000 2002 Plant, Machinery an	1003	• •	120,000
1101 Domestic 4,000 1102 Foreign 2,000 Supplies 54,000 1201 Stationery and Office Requisites 8,000 1202 Fuel 45,000 1203 Diets and Uniforms 1,000 Maintenance Expenditure 50,500 1301 Vehicles 35,000 1302 Plant and Machinery 15,000 1303 Buildings and Structures 500 Services 51,000 1401 Transport 5,000 1402 Postal and Communication 9,000 1403 Electricity and Water 11,000 1404 Rents and Local Taxes 1,000 1409 Other 25,000 Transfers 3,000 5ervants 3,000 Expenditure 14,800 Rehabilitation and Improvement of Capital Assets 8,000 2001 Buildings and Structures 8,000 2002 Plant, Machinery and Equipm		Travelling Expenses	6,000
Supplies 54,000	1101		4,000
1201 Stationery and Office Requisites 8,000 1202 Fuel 45,000 1203 Diets and Uniforms 1,000 Maintenance Expenditure 50,500 1301 Vehicles 35,000 1302 Plant and Machinery 15,000 1303 Buildings and Structures 500 Services 51,000 1401 Transport 5,000 1402 Postal and Communication 9,000 1403 Electricity and Water 11,000 1404 Rents and Local Taxes 1,000 1409 Other 25,000 Transfers 3,000 5ervants 3,000 Capital Expenditure 14,800 Rehabilitation and Improvement of Capital Assets 10,000 2002 Plant, Machinery and Equipment 1,000 2003 Vehicles 1,000 Acquisition of Capital Assets 4,000 2102 Furniture and Office Equipment 1,000 210	1102	Foreign	2,000
1202 Fuel 45,000 1203 Diets and Uniforms 1,000 Maintenance Expenditure 50,500 1301 Vehicles 35,000 1302 Plant and Machinery 15,000 1303 Buildings and Structures 500 Services 51,000 1401 Transport 5,000 1402 Postal and Communication 9,000 1403 Electricity and Water 11,000 1404 Rents and Local Taxes 1,000 1409 Other 25,000 Transfers 3,000 1506 Property Loan Interest to Public Servants 3,000 Capital Expenditure 14,800 Rehabilitation and Improvement of Capital Assets 10,000 2001 Buildings and Structures 8,000 2002 Plant, Machinery and Equipment 1,000 2003 Vehicles 1,000 Acquisition of Capital Assets 4,000 2102 Furniture and Office Equipment <t< td=""><td></td><td>Supplies</td><td>54,000</td></t<>		Supplies	54,000
1203 Diets and Uniforms 1,000 Maintenance Expenditure 50,500 1301 Vehicles 35,000 1302 Plant and Machinery 15,000 1303 Buildings and Structures 500 Services 51,000 1401 Transport 5,000 1402 Postal and Communication 9,000 1403 Electricity and Water 11,000 1404 Rents and Local Taxes 1,000 1409 Other 25,000 Transfers 3,000 1506 Property Loan Interest to Public 3,000 Servants 14,800 Rehabilitation and Improvement of 10,000 Capital Expenditure 14,800 Rehabilitation and Improvement of 10,000 Capital Assets 8,000 2002 Plant, Machinery and Equipment 1,000 Acquisition of Capital Assets 4,000 2102 Furniture and Office Equipment 1,000 2103 Plan	1201	Stationery and Office Requisites	8,000
Maintenance Expenditure 50,500 1301 Vehicles 35,000 1302 Plant and Machinery 15,000 1303 Buildings and Structures 500 Services 51,000 1401 Transport 5,000 1402 Postal and Communication 9,000 1403 Electricity and Water 11,000 1404 Rents and Local Taxes 1,000 1409 Other 25,000 Transfers 3,000 1506 Property Loan Interest to Public 3,000 Servants 3,000 Capital Expenditure 14,800 Rehabilitation and Improvement of Capital Assets 10,000 2001 Buildings and Structures 8,000 2002 Plant, Machinery and Equipment 1,000 Acquisition of Capital Assets 4,000 2102 Furniture and Office Equipment 1,000 2103 Plant, Machinery and Equipment 3,000	1202	Fuel	45,000
1301 Vehicles 35,000 1302 Plant and Machinery 15,000 1303 Buildings and Structures 500 Services 51,000 1401 Transport 5,000 1402 Postal and Communication 9,000 1403 Electricity and Water 11,000 1404 Rents and Local Taxes 1,000 1409 Other 25,000 Transfers 3,000 1506 Property Loan Interest to Public 3,000 Servants 10,000 Capital Expenditure 14,800 Rehabilitation and Improvement of Capital Assets 8,000 2001 Buildings and Structures 8,000 2002 Plant, Machinery and Equipment 1,000 2003 Vehicles 1,000 Acquisition of Capital Assets 4,000 2102 Furniture and Office Equipment 1,000 2103 Plant, Machinery and Equipment 3,000	1203	Diets and Uniforms	1,000
1302 Plant and Machinery 15,000 1303 Buildings and Structures 500 Services 51,000 1401 Transport 5,000 1402 Postal and Communication 9,000 1403 Electricity and Water 11,000 1404 Rents and Local Taxes 1,000 1409 Other 25,000 Transfers 3,000 1506 Property Loan Interest to Public 3,000 Servants 14,800 Rehabilitation and Improvement of 10,000 Capital Expenditure 14,800 Rehabilitation and Improvement of 10,000 Capital Assets 8,000 2002 Plant, Machinery and Equipment 1,000 2003 Vehicles 1,000 Acquisition of Capital Assets 4,000 2102 Furniture and Office Equipment 1,000 2103 Plant, Machinery and Equipment 3,000		Maintenance Expenditure	50,500
1303 Buildings and Structures 500	1301	Vehicles	35,000
Services 51,000 1401 Transport 5,000 1402 Postal and Communication 9,000 1403 Electricity and Water 11,000 1404 Rents and Local Taxes 1,000 1409 Other 25,000 Transfers 3,000 1506 Property Loan Interest to Public Servants 3,000 Capital Expenditure 14,800 Rehabilitation and Improvement of Capital Assets 10,000 2001 Buildings and Structures 8,000 2002 Plant, Machinery and Equipment 1,000 2003 Vehicles 1,000 Acquisition of Capital Assets 4,000 2102 Furniture and Office Equipment 1,000 2103 Plant, Machinery and Equipment 3,000	1302	Plant and Machinery	15,000
1401 Transport 5,000 1402 Postal and Communication 9,000 1403 Electricity and Water 11,000 1404 Rents and Local Taxes 1,000 1409 Other 25,000 Transfers 3,000 1506 Property Loan Interest to Public Servants 3,000 Capital Expenditure 14,800 Rehabilitation and Improvement of Capital Assets 10,000 2001 Buildings and Structures 8,000 2002 Plant, Machinery and Equipment 1,000 2003 Vehicles 1,000 Acquisition of Capital Assets 4,000 2102 Furniture and Office Equipment 1,000 2103 Plant, Machinery and Equipment 3,000	1303	Buildings and Structures	500
1402 Postal and Communication 9,000 1403 Electricity and Water 11,000 1404 Rents and Local Taxes 1,000 1409 Other 25,000 Transfers 3,000 1506 Property Loan Interest to Public Servants 3,000 Capital Expenditure 14,800 Rehabilitation and Improvement of Capital Assets 10,000 2001 Buildings and Structures 8,000 2002 Plant, Machinery and Equipment 1,000 2003 Vehicles 1,000 Acquisition of Capital Assets 4,000 2102 Furniture and Office Equipment 1,000 2103 Plant, Machinery and Equipment 3,000		Services	51,000
1403 Electricity and Water 11,000 1404 Rents and Local Taxes 1,000 1409 Other 25,000 Transfers 3,000 1506 Property Loan Interest to Public Servants 3,000 Capital Expenditure 14,800 Rehabilitation and Improvement of Capital Assets 10,000 2001 Buildings and Structures 8,000 2002 Plant, Machinery and Equipment 1,000 2003 Vehicles 1,000 Acquisition of Capital Assets 4,000 2102 Furniture and Office Equipment 1,000 2103 Plant, Machinery and Equipment 3,000	1401	Transport	5,000
1404 Rents and Local Taxes 1,000 1409 Other 25,000 Transfers 3,000 1506 Property Loan Interest to Public Servants 3,000 Capital Expenditure 14,800 Rehabilitation and Improvement of Capital Assets 2001 Buildings and Structures 8,000 2002 Plant, Machinery and Equipment 1,000 2003 Vehicles 1,000 Acquisition of Capital Assets 4,000 2102 Furniture and Office Equipment 1,000 2103 Plant, Machinery and Equipment 3,000	1402	Postal and Communication	9,000
1409 Other 25,000 Transfers 3,000 1506 Property Loan Interest to Public Servants 3,000 Capital Expenditure 14,800 Rehabilitation and Improvement of Capital Assets 10,000 2001 Buildings and Structures 8,000 2002 Plant, Machinery and Equipment 1,000 2003 Vehicles 1,000 Acquisition of Capital Assets 4,000 2102 Furniture and Office Equipment 1,000 2103 Plant, Machinery and Equipment 3,000	1403	Electricity and Water	11,000
Transfers 3,000 1506 Property Loan Interest to Public Servants 3,000 Capital Expenditure 14,800 Rehabilitation and Improvement of Capital Assets 10,000 2001 Buildings and Structures 8,000 2002 Plant, Machinery and Equipment 1,000 2003 Vehicles 1,000 Acquisition of Capital Assets 4,000 2102 Furniture and Office Equipment 1,000 2103 Plant, Machinery and Equipment 3,000	1404	Rents and Local Taxes	1,000
1506 Property Loan Interest to Public Servants 3,000 Capital Expenditure 14,800 Rehabilitation and Improvement of Capital Assets 10,000 2001 Buildings and Structures 8,000 2002 Plant, Machinery and Equipment 1,000 2003 Vehicles 1,000 Acquisition of Capital Assets 4,000 2102 Furniture and Office Equipment 1,000 2103 Plant, Machinery and Equipment 3,000	1409	Other	25,000
Servants 14,800 Rehabilitation and Improvement of Capital Assets 2001 Buildings and Structures 8,000 2002 Plant, Machinery and Equipment 1,000 2003 Vehicles 1,000 Acquisition of Capital Assets 4,000 2102 Furniture and Office Equipment 1,000 2103 Plant, Machinery and Equipment 3,000 2103 Plant, Machinery and Equipment 3,000		Transfers	3,000
Capital Expenditure 14,800 Rehabilitation and Improvement of Capital Assets 10,000 2001 Buildings and Structures 8,000 2002 Plant, Machinery and Equipment 1,000 2003 Vehicles 1,000 Acquisition of Capital Assets 4,000 2102 Furniture and Office Equipment 1,000 2103 Plant, Machinery and Equipment 3,000	1506		3,000
Rehabilitation and Improvement of Capital Assets 10,000 2001 Buildings and Structures 8,000 2002 Plant, Machinery and Equipment 1,000 2003 Vehicles 1,000 Acquisition of Capital Assets 4,000 2102 Furniture and Office Equipment 1,000 2103 Plant, Machinery and Equipment 3,000			
Capital Assets 2001 Buildings and Structures 8,000 2002 Plant, Machinery and Equipment 1,000 2003 Vehicles 1,000 Acquisition of Capital Assets 4,000 2102 Furniture and Office Equipment 1,000 2103 Plant, Machinery and Equipment 3,000			
2001 Buildings and Structures 8,000 2002 Plant, Machinery and Equipment 1,000 2003 Vehicles 1,000 Acquisition of Capital Assets 4,000 2102 Furniture and Office Equipment 1,000 2103 Plant, Machinery and Equipment 3,000			10,000
2002 Plant, Machinery and Equipment 1,000 2003 Vehicles 1,000 Acquisition of Capital Assets 4,000 2102 Furniture and Office Equipment 1,000 2103 Plant, Machinery and Equipment 3,000	2001	-	8.000
2003Vehicles1,000Acquisition of Capital Assets4,0002102Furniture and Office Equipment1,0002103Plant, Machinery and Equipment3,000	2002	9	
Acquisition of Capital Assets 4,000 2102 Furniture and Office Equipment 1,000 2103 Plant, Machinery and Equipment 3,000	2003		
2102Furniture and Office Equipment1,0002103Plant, Machinery and Equipment3,000	-		4,000
2103 Plant, Machinery and Equipment 3,000	2102	1	
	2103		3,000
1 J			800
2401 Staff Training 800	2401	- •	800
Total Expenditure 468,300	ű		
Total Financing 468,300	Total Finar	-	468,300
Domestic 468,300			468,300
11 Domestic Funds 468,300	11 Doi	mestic Funds	468,300

Head 004 - Judges of the Superior Courts Summary

	Rs '000
Description	2022
	Revised
	Estimates
Recurrent Expenditure	405,100
Personal Emoluments	300,000
Salaries and Wages	81,000
Other Allowances	219,000
Travelling Expenses	6,600
Domestic	100
Foreign	6,500
Supplies	49,400
Stationery and Office Requisites	1,900
Fuel	47,500
Maintenance Expenditure	31,000
Vehicles	30,000
Plant and Machinery	1,000
Services	17,300
Postal and Communication	9,100
Electricity and Water	2,200
Rents and Local Taxes	3,000
Other	3,000
Transfers	800
Property Loan Interest to Public Servants	800
Capital Expenditure	10,800
Rehabilitation and Improvement of Capital	800
Assets	
Buildings and Structures	300
Vehicles	500
Acquisition of Capital Assets	2,000
Furniture and Office Equipment	800
Plant, Machinery and Equipment	1,200
Capacity Building	8,000
Staff Training	8,000
Total Expenditure	415,900
Total Financing	415,900
Domestic	415,900

Employment Profile

Category	Approved	Actual
Senior Level	37	37
Tertiary Level		
Secondary Level		
Primary Level		
Other (Casual/Temporary/Contract etc.)		
Total	37	37

Salaries and Allowances for Revised Estimates 2022 are based on actual cadre as at 31.05.2022.

$\ensuremath{\mathsf{HEAD}}$ - 004 Judges of the Superior Courts

1 - Operational Activities

01 - Judges of the Supreme Court

		Rs '000
+	ਲ੍ਹੇ Category/Object/Item Description	2022
Sub Project Object Item	Category/Object/Item Description	Revised
Sub Pr Object Item	nan	Estimate
<u>v</u> O 1 1	Recurrent Expenditure	192,650
	Personal Emoluments	137,000
1001	Salaries and Wages	40,000
	21	40,000
1003	Other Allowances	97,000
	Travelling Expenses	3,550
1101	Domestic	50
1102	Foreign	3,500
	Supplies	23,000
1201	Stationery and Office Requisites	1,000
1202	Fuel	22,000
-	Maintenance Expenditure	18,500
1301	Vehicles	18,000
1302	Plant and Machinery	500
	Services	10,000
1402	Postal and Communication	4,300
1403	Electricity and Water	2,200
1404	Rents and Local Taxes	1,000
1409	Other	2,500
-	Transfers	600
1506	Property Loan Interest to Public	600
	Servants	
	Capital Expenditure	5,300
	Rehabilitation and Improvement of Capital Assets	500
2001	Buildings and Structures	300
2003	Vehicles	200
-	Acquisition of Capital Assets	800
2102	Furniture and Office Equipment	400
2103	Plant, Machinery and Equipment	400
-	Capacity Building	4,000
2401	Staff Training	4,000
	Total Expenditure	197,950
Total Finan	cing	197,950
	nestic	197,950
	nestic Funds	157,950
21 Spec	rial Law	40,000

$\ensuremath{\mathsf{HEAD}}$ - 004 Judges of the Superior Courts

1 - Operational Activities

02 - Judges of the Appeal Court

		Rs '000
t	ਲੂ Category/Object/Item Description	2022
Sub Project Object Item	Category/Object/Item Description	Revised
Sub Pr Object Item	in i	Estimate
S	Recurrent Expenditure	212,450
	Personal Emoluments	163,000
1001	Salaries and Wages	41,000
	21	41,000
1003	Other Allowances	122,000
	Travelling Expenses	3,050
1101	Domestic	50
1102	Foreign	3,000
-	Supplies	26,400
1201	Stationery and Office Requisites	900
1202	Fuel	25,500
	Maintenance Expenditure	12,500
1301	Vehicles	12,000
1302	Plant and Machinery	500
	Services	7,300
1402	Postal and Communication	4,800
1404	Rents and Local Taxes	2,000
1409	Other	500
-	Transfers	200
1506	Property Loan Interest to Public	200
	Servants	
	Capital Expenditure	5,500
	Rehabilitation and Improvement of	300
	Capital Assets	
2003	Vehicles	300
	Acquisition of Capital Assets	1,200
2102	Furniture and Office Equipment	400
2103	Plant, Machinery and Equipment	800
	Capacity Building	4,000
2401	Staff Training	4,000
	Total Expenditure	217,950
Total Fina	•	217,950
	mestic	217,950
	mestic Funds	176,950
21 Sp6	ecial Law	41,000

Head 005 - Office of the Cabinet of Ministers Summary

	Rs '000
Description	2022
•	Revised
	Estimate
Recurrent Expenditure	183,650
Personal Emoluments	98,000
Salaries and Wages	48,000
Overtime and Holiday Payments	5,000
Other Allowances	45,000
Travelling Expenses	750
Domestic	250
Foreign	500
Supplies	20,700
Stationery and Office Requisites	5,500
Fuel	13,000
Diets and Uniforms	2,000
Other	200
Maintenance Expenditure	23,000
Vehicles	5,000
Plant and Machinery	10,000
Buildings and Structures	8,000
Services	40,300
Transport	3,000
Postal and Communication	2,200
Electricity and Water	20,000
Rents and Local Taxes	4,000
Interest Payment for Leased Vehicles	3,100
Other	8,000
Transfers	800
Property Loan Interest to Public Servants	800
Other Recurrent Expenditure	100
Implementation of the Official	
Languages Policy	100
Capital Expenditure	34,300
Rehabilitation and Improvement of Capital Assets	12,000
Buildings and Structures	10,000
Plant, Machinery and Equipment	1,000
Vehicles	1,000
Acquisition of Capital Assets	21,800
Furniture and Office Equipment	11,000
Capital Payment for Leased Vehicles	10,800
Capacity Building	500
Staff Training	500
Total Expenditure	217,950
Total Financing	217,950
Domestic	217,950

Employment Profile

Category	Approved	Actual
Senior Level	26	12
Tertiary Level	13	08
Secondary Level	39	28
Primary Level	38	30
Other (Casual/Temporary/Contract etc.)	03	03
Total	119	81

Salaries and Allowances for Revised Estimates 2022 are based on actual cadre as at 31.05.2022.

HEAD - 005 Office of the Cabinet of Ministers

1 - Operational Activities

01 - General Administration and Establishment Services

		Rs '000
+	ਰੂ Category/Object/Item Description	2022
rojec t	Ŭ 8	Revised
Sub Project Object Item	Category/Object/Item Description	Estimate
S	Recurrent Expenditure	183,650
	Personal Emoluments	98,000
1001	Salaries and Wages	48,000
1002	Overtime and Holiday Payments	5,000
1003	Other Allowances	45,000
	Travelling Expenses	750
1101	Domestic	250
1102	Foreign	500
	Supplies	20,700
1201	Stationery and Office Requisites	5,500
1202	Fuel	13,000
1203	Diets and Uniforms	2,000
1205	Other	200
	Maintenance Expenditure	23,000
1301	Vehicles	5,000
1302	Plant and Machinery	10,000
1303	Buildings and Structures	8,000
	Services	40,300
1401	Transport	3,000
1402	Postal and Communication	2,200
1403	Electricity and Water	20,000
1404	Rents and Local Taxes	4,000
1406	Interest Payment for Leased Vehicles	3,100
1409	Other	8,000
	Transfers	800
1506	Property Loan Interest to Public Servants	800
	Other Recurrent Expenditure	100
1703	Implementation of the Official	100
	Languages Policy	
	Capital Expenditure	34,300
	Rehabilitation and Improvement of Capital Assets	12,000
2001	Buildings and Structures	10,000
2002	Plant, Machinery and Equipment	1,000
2003	Vehicles	1,000
	Acquisition of Capital Assets	21,800
2102	Furniture and Office Equipment	11,000
2108	Capital Payment for Leased Vehicles	10,800
	Capacity Building	500
2401	Staff Training	500
	Total Expenditure	217,950
Total Finan		217,950
	nestic	217,950
11 Don	nestic Funds	217,950

Head 006 - Office of the Public Service Commission Summary

	Rs '000
Description	2022
	Revised
	Estimate
Programment Francis diturno	202.162
Recurrent Expenditure Personal Emoluments	292,163
	219,760
Salaries and Wages	136,760
Overtime and Holiday Payments	3,000
Other Allowances	80,000
Travelling Expenses	300
Domestic	100
Foreign	200
Supplies	19,125
Stationery and Office Requisites	4,000
Fuel	15,000
Diets and Uniforms	125
Maintenance Expenditure	7,500
Vehicles	5,000
Plant and Machinery	500
Buildings and Structures	2,000
Services	43,478
Transport	9,000
Postal and Communication	4,500
Electricity and Water	8,000
Rents and Local Taxes	400
Interest Payment for Leased Vehicles	1,578
Other	20,000
Transfers	2,000
Property Loan Interest to Public Servants	2,000
Capital Expenditure	11,800
Rehabilitation and Improvement of Capital	11,000
Assets	1,400
Plant, Machinery and Equipment	400
Vehicles	1,000
Acquisition of Capital Assets	9,400
Furniture and Office Equipment	400
Plant, Machinery and Equipment	400
Buildings and Structures	100
Capital Payment for Leased Vehicles	8,500
Capacity Building	1,000
Staff Training	1,000
Total Expenditure	303,963
Total Financing	303,963
Domestic	303,963

Employment Profile

Category	Approved	Actual
Senior Level	61	61
Tertiary Level	09	07
Secondary Level	138	133
Primary Level	54	47
Other (Casual/Temporary/Contract etc.)	01	01
Total	263	249

HEAD - 006 Office of the Public Service Commission 1 - Operational Activities

	Rs '000
ਰ Category/Object/Item Description	2022
ce C C	Revised
Sub Project Sub Pr	Estimate
Recurrent Expenditure	292,163
Personal Emoluments	219,760
1001 Salaries and Wages	136,760
Ü	126,500
21	10,260
1002 Overtime and Holiday Payments	3,000
1003 Other Allowances	80,000
Travelling Expenses	300
1101 Domestic	100
1102 Foreign	200
Supplies	19,125
1201 Stationery and Office Requisites	4,000
1202 Fuel	15,000
1203 Diets and Uniforms	125
Maintenance Expenditure	7,500
1301 Vehicles	5,000
1302 Plant and Machinery	500
1303 Buildings and Structures	2,000
Services	43,478
1401 Transport	9,000
Postal and Communication	4,500
1403 Electricity and Water	8,000
1404 Rents and Local Taxes	400
1406 Interest Payment for Leased Vehicles	1,578
1409 Other	20,000
Transfers	2,000
1506 Property Loan Interest to Public	2,000
Servants	
Capital Expenditure	11,800
Rehabilitation and Improvement of Capital Assets	1,400
2002 Plant, Machinery and Equipment	400
2003 Vehicles	1,000
Acquisition of Capital Assets	9,400
2102 Furniture and Office Equipment	400
2103 Plant, Machinery and Equipment	400
2104 Buildings and Structures	100
2108 Capital Payment for Leased Vehicles	8,500
Capacity Building	1,000
2401 Staff Training	1,000
Total Expenditure	303,963
Total Financing	
Domestic	303,963
11 Domestic Funds	293,703
21 Special Law	10,260

Head 007 - Judicial Service Commission Summary

Description 2022 Revised Estimate Recurrent Expenditure 99,442 Personal Emoluments 73,620 Salaries and Wages 37,000 Overtime and Holiday Payments 600 Other Allowances 36,020 Travelling Expenses 100 Domestic 100 Supplies 8,712 Stationery and Office Requisites 2,500 Fuel 6,200 Diets and Uniforms 12 Maintenance Expenditure 1,350 Vehicles 650 Plant and Machinery 650 Buildings and Structures 15,000 Services 15,300 Transport 5,100 Postal and Communication 2,000 Electricity and Water 2,000 Rents and Local Taxes 2,00 Other 6,000 Transfers 360 Property Loan Interest to Public Servants 360 Capital Expenditure 1,00 Acquisition of Capital Assets 900 <th< th=""><th></th><th>Rs '000</th></th<>		Rs '000
Recurrent Expenditure 99,442 Personal Emoluments 73,620 Salaries and Wages 37,000 Overtime and Holiday Payments 600 Other Allowances 36,020 Travelling Expenses 100 Domestic 100 Supplies 8,712 Stationery and Office Requisites 2,500 Fuel 6,200 Diets and Uniforms 12 Maintenance Expenditure 1,350 Vehicles 650 Plant and Machinery 650 Buildings and Structures 100 Services 15,300 Transport 5,100 Postal and Communication 2,000 Electricity and Water 2,000 Rents and Local Taxes 200 Other 6,000 Transfers 360 Property Loan Interest to Public Servants 360 Property Loan Interest to Public Servants 360 Furniture and Office Equipment 1,00 Pull Machinery and Equipment 400	Description	2022
Recurrent Expenditure 99,442 Personal Emoluments 73,620 Salaries and Wages 37,000 Overtime and Holiday Payments 600 Other Allowances 36,020 Travelling Expenses 100 Domestic 100 Supplies 8,712 Stationery and Office Requisites 6,200 Fuel 6,200 Diets and Uniforms 12 Maintenance Expenditure 1,350 Vehicles 600 Plant and Machinery 650 Buildings and Structures 100 Services 15,300 Transport 5,100 Postal and Communication 2,000 Electricity and Water 2,000 Rents and Local Taxes 200 Other 6,000 Transfers 360 Property Loan Interest to Public Servants 360 Capital Expenditure 1,100 Acquisition of Capital Assets 900 Furniture and Office Equipment 100 P		Revised
Personal Emoluments 73,620 Salaries and Wages 37,000 Overtime and Holiday Payments 600 Other Allowances 36,020 Travelling Expenses 100 Domestic 100 Supplies 8,712 Stationery and Office Requisites 2,500 Fuel 6,200 Diets and Uniforms 12 Maintenance Expenditure 1,350 Vehicles 600 Plant and Machinery 650 Buildings and Structures 100 Services 15,300 Transport 5,100 Postal and Communication 2,000 Electricity and Water 2,000 Rents and Local Taxes 200 Other 6,000 Transfers 360 Property Loan Interest to Public Servants 360 Capital Expenditure 1,100 Acquisition of Capital Assets 900 Furniture and Office Equipment 100 Plant, Machinery and Equipment 400		Estimate
Personal Emoluments 73,620 Salaries and Wages 37,000 Overtime and Holiday Payments 600 Other Allowances 36,020 Travelling Expenses 100 Domestic 100 Supplies 8,712 Stationery and Office Requisites 2,500 Fuel 6,200 Diets and Uniforms 12 Maintenance Expenditure 1,350 Vehicles 600 Plant and Machinery 650 Buildings and Structures 100 Services 15,300 Transport 5,100 Postal and Communication 2,000 Electricity and Water 2,000 Rents and Local Taxes 200 Other 6,000 Transfers 360 Property Loan Interest to Public Servants 360 Capital Expenditure 1,100 Acquisition of Capital Assets 900 Furniture and Office Equipment 100 Plant, Machinery and Equipment 400		
Salaries and Wages 37,000 Overtime and Holiday Payments 600 Other Allowances 36,020 Travelling Expenses 100 Domestic 100 Supplies 8,712 Stationery and Office Requisites 2,500 Fuel 6,200 Diets and Uniforms 12 Maintenance Expenditure 1,350 Vehicles 600 Plant and Machinery 650 Buildings and Structures 100 Services 15,300 Transport 5,100 Postal and Communication 2,000 Electricity and Water 2,000 Rents and Local Taxes 200 Other 6,000 Transfers 360 Property Loan Interest to Public Servants 360 Capital Expenditure 1,100 Acquisition of Capital Assets 900 Furniture and Office Equipment 100 Plant, Machinery and Equipment 400 Buildings and Structures 400	Recurrent Expenditure	99,442
Overtime and Holiday Payments 36,020 Travelling Expenses 100 Domestic 100 Supplies 8,712 Stationery and Office Requisites 2,500 Fuel 6,200 Diets and Uniforms 12 Maintenance Expenditure 1,350 Vehicles 600 Plant and Machinery 650 Buildings and Structures 100 Services 15,300 Transport 5,100 Postal and Communication 2,000 Electricity and Water 2,000 Rents and Local Taxes 200 Other 6,000 Transfers 360 Property Loan Interest to Public Servants 360 Capital Expenditure 1,100 Acquisition of Capital Assets 900 Furniture and Office Equipment 100 Plant, Machinery and Equipment 400 Buildings and Structures 400 Capacity Building 200 Staff Training 200 <td< td=""><td>Personal Emoluments</td><td>73,620</td></td<>	Personal Emoluments	73,620
Other Allowances 36,020 Travelling Expenses 100 Domestic 100 Supplies 8,712 Stationery and Office Requisites 2,500 Fuel 6,200 Diets and Uniforms 12 Maintenance Expenditure 1,350 Vehicles 600 Plant and Machinery 650 Buildings and Structures 100 Services 15,300 Transport 5,100 Postal and Communication 2,000 Rents and Local Taxes 200 Other 6,000 Transfers 360 Property Loan Interest to Public Servants 360 Capital Expenditure 1,100 Acquisition of Capital Assets 900 Furniture and Office Equipment 100 Plant, Machinery and Equipment 400 Buildings and Structures 400 Capacity Building 200 Staff Training 200 Total Expenditure 100,542 Total Financin	Salaries and Wages	37,000
Travelling Expenses 100 Domestic 100 Supplies 8,712 Stationery and Office Requisites 2,500 Fuel 6,200 Diets and Uniforms 12 Maintenance Expenditure 1,350 Vehicles 600 Plant and Machinery 650 Buildings and Structures 100 Services 15,300 Transport 5,100 Postal and Communication 2,000 Electricity and Water 2,000 Rents and Local Taxes 200 Other 6,000 Transfers 360 Property Loan Interest to Public Servants 360 Capital Expenditure 1,100 Acquisition of Capital Assets 900 Furniture and Office Equipment 100 Plant, Machinery and Equipment 400 Buildings and Structures 400 Capacity Building 200 Staff Training 200 Total Expenditure 100,542 Total Fina	Overtime and Holiday Payments	600
Domestic 8,712 Supplies 8,712 Stationery and Office Requisites 2,500 Fuel 6,200 Diets and Uniforms 12 Maintenance Expenditure 1,350 Vehicles 600 Plant and Machinery 650 Buildings and Structures 100 Services 15,300 Transport 5,100 Postal and Communication 2,000 Electricity and Water 2,000 Rents and Local Taxes 200 Other 6,000 Transfers 360 Property Loan Interest to Public Servants 360 Capital Expenditure 1,100 Acquisition of Capital Assets 900 Furniture and Office Equipment 100 Plant, Machinery and Equipment 400 Buildings and Structures 400 Capacity Building 200 Staff Training 200 Total Expenditure 100,542 Total Financing 100,542	Other Allowances	36,020
Supplies 8,712 Stationery and Office Requisites 2,500 Fuel 6,200 Diets and Uniforms 12 Maintenance Expenditure 1,350 Vehicles 600 Plant and Machinery 650 Buildings and Structures 100 Services 15,300 Transport 5,100 Postal and Communication 2,000 Rents and Local Taxes 200 Other 6,000 Transfers 360 Property Loan Interest to Public Servants 360 Capital Expenditure 1,100 Acquisition of Capital Assets 900 Furniture and Office Equipment 100 Plant, Machinery and Equipment 400 Buildings and Structures 400 Capacity Building 200 Staff Training 200 Total Expenditure 100,542 Total Financing 100,542	Travelling Expenses	100
Stationery and Office Requisites 2,500 Fuel 6,200 Diets and Uniforms 12 Maintenance Expenditure 1,350 Vehicles 600 Plant and Machinery 650 Buildings and Structures 100 Services 15,300 Transport 5,100 Postal and Communication 2,000 Electricity and Water 2,000 Rents and Local Taxes 200 Other 6,000 Transfers 360 Property Loan Interest to Public Servants 360 Capital Expenditure 1,100 Acquisition of Capital Assets 900 Furniture and Office Equipment 100 Plant, Machinery and Equipment 400 Buildings and Structures 400 Capacity Building 200 Staff Training 200 Total Expenditure 100,542 Total Financing 100,542		100
Fuel 6,200 Diets and Uniforms 12 Maintenance Expenditure 1,350 Vehicles 600 Plant and Machinery 650 Buildings and Structures 100 Services 15,300 Transport 5,100 Postal and Communication 2,000 Electricity and Water 2,000 Rents and Local Taxes 200 Other 6,000 Transfers 360 Property Loan Interest to Public Servants 360 Capital Expenditure 1,100 Acquisition of Capital Assets 900 Furniture and Office Equipment 100 Plant, Machinery and Equipment 400 Buildings and Structures 400 Capacity Building 200 Staff Training 200 Total Expenditure 100,542 Total Financing 100,542 Total Financing 100,542		8,712
Diets and Uniforms 12 Maintenance Expenditure 1,350 Vehicles 600 Plant and Machinery 650 Buildings and Structures 100 Services 15,300 Transport 5,100 Postal and Communication 2,000 Electricity and Water 2,000 Rents and Local Taxes 200 Other 6,000 Transfers 360 Property Loan Interest to Public Servants 360 Capital Expenditure 1,100 Acquisition of Capital Assets 900 Furniture and Office Equipment 100 Plant, Machinery and Equipment 400 Buildings and Structures 400 Capacity Building 200 Staff Training 200 Total Expenditure 100,542 Total Financing 100,542 Total Financing 100,542	Stationery and Office Requisites	2,500
Maintenance Expenditure 1,350 Vehicles 600 Plant and Machinery 650 Buildings and Structures 100 Services 15,300 Transport 5,100 Postal and Communication 2,000 Electricity and Water 2,000 Rents and Local Taxes 200 Other 6,000 Transfers 360 Property Loan Interest to Public Servants 360 Capital Expenditure 1,100 Acquisition of Capital Assets 900 Furniture and Office Equipment 100 Plant, Machinery and Equipment 400 Buildings and Structures 400 Capacity Building 200 Staff Training 200 Total Expenditure 100,542 Total Financing 100,542	Fuel	6,200
Vehicles 600 Plant and Machinery 650 Buildings and Structures 100 Services 15,300 Transport 5,100 Postal and Communication 2,000 Electricity and Water 2,000 Rents and Local Taxes 200 Other 6,000 Transfers 360 Property Loan Interest to Public Servants 360 Capital Expenditure 1,100 Acquisition of Capital Assets 900 Furniture and Office Equipment 100 Plant, Machinery and Equipment 400 Buildings and Structures 400 Capacity Building 200 Staff Training 200 Total Expenditure 100,542 Total Financing 100,542	Diets and Uniforms	12
Plant and Machinery 650 Buildings and Structures 100 Services 15,300 Transport 5,100 Postal and Communication 2,000 Electricity and Water 2,000 Rents and Local Taxes 200 Other 6,000 Transfers 360 Property Loan Interest to Public Servants 360 Capital Expenditure 1,100 Acquisition of Capital Assets 900 Furniture and Office Equipment 100 Plant, Machinery and Equipment 400 Buildings and Structures 400 Capacity Building 200 Staff Training 200 Total Expenditure 100,542 Total Financing 100,542	Maintenance Expenditure	1,350
Buildings and Structures 100 Services 15,300 Transport 5,100 Postal and Communication 2,000 Electricity and Water 2,000 Rents and Local Taxes 200 Other 6,000 Transfers 360 Property Loan Interest to Public Servants 360 Capital Expenditure 1,100 Acquisition of Capital Assets 900 Furniture and Office Equipment 100 Plant, Machinery and Equipment 400 Buildings and Structures 400 Capacity Building 200 Staff Training 200 Total Expenditure 100,542 Total Financing 100,542	Vehicles	600
Services 15,300 Transport 5,100 Postal and Communication 2,000 Electricity and Water 2,000 Rents and Local Taxes 200 Other 6,000 Transfers 360 Property Loan Interest to Public Servants 360 Capital Expenditure 1,100 Acquisition of Capital Assets 900 Furniture and Office Equipment 100 Plant, Machinery and Equipment 400 Buildings and Structures 400 Capacity Building 200 Staff Training 200 Total Expenditure 100,542 Total Financing 100,542	Plant and Machinery	650
Transport 5,100 Postal and Communication 2,000 Electricity and Water 2,000 Rents and Local Taxes 200 Other 6,000 Transfers 360 Property Loan Interest to Public Servants 360 Capital Expenditure 1,100 Acquisition of Capital Assets 900 Furniture and Office Equipment 100 Plant, Machinery and Equipment 400 Buildings and Structures 400 Capacity Building 200 Staff Training 200 Total Expenditure 100,542 Total Financing 100,542	Buildings and Structures	100
Postal and Communication 2,000 Electricity and Water 2,000 Rents and Local Taxes 200 Other 6,000 Transfers 360 Property Loan Interest to Public Servants 360 Capital Expenditure 1,100 Acquisition of Capital Assets 900 Furniture and Office Equipment 100 Plant, Machinery and Equipment 400 Buildings and Structures 400 Capacity Building 200 Staff Training 200 Total Expenditure 100,542 Total Financing 100,542	Services	15,300
Electricity and Water 2,000 Rents and Local Taxes 200 Other 6,000 Transfers 360 Property Loan Interest to Public Servants 360 Capital Expenditure 1,100 Acquisition of Capital Assets 900 Furniture and Office Equipment 100 Plant, Machinery and Equipment 400 Buildings and Structures 400 Capacity Building 200 Staff Training 200 Total Expenditure 100,542 Total Financing 100,542	Transport	5,100
Rents and Local Taxes 200 Other 6,000 Transfers 360 Property Loan Interest to Public Servants 360 Capital Expenditure 1,100 Acquisition of Capital Assets 900 Furniture and Office Equipment 100 Plant, Machinery and Equipment 400 Buildings and Structures 400 Capacity Building 200 Staff Training 200 Total Expenditure 100,542 Total Financing 100,542	Postal and Communication	2,000
Other 6,000 Transfers 360 Property Loan Interest to Public Servants 360 Capital Expenditure 1,100 Acquisition of Capital Assets 900 Furniture and Office Equipment 100 Plant, Machinery and Equipment 400 Buildings and Structures 400 Capacity Building 200 Staff Training 200 Total Expenditure 100,542 Total Financing 100,542	Electricity and Water	2,000
Transfers 360 Property Loan Interest to Public Servants 360 Capital Expenditure 1,100 Acquisition of Capital Assets 900 Furniture and Office Equipment 100 Plant, Machinery and Equipment 400 Buildings and Structures 400 Capacity Building 200 Staff Training 200 Total Expenditure 100,542 Total Financing 100,542	Rents and Local Taxes	200
Property Loan Interest to Public Servants 360 Capital Expenditure 1,100 Acquisition of Capital Assets 900 Furniture and Office Equipment 100 Plant, Machinery and Equipment 400 Buildings and Structures 400 Capacity Building 200 Staff Training 200 Total Expenditure 100,542 Total Financing 100,542	Other	6,000
Capital Expenditure 1,100 Acquisition of Capital Assets 900 Furniture and Office Equipment 100 Plant, Machinery and Equipment 400 Buildings and Structures 400 Capacity Building 200 Staff Training 200 Total Expenditure 100,542 Total Financing 100,542	Transfers	360
Acquisition of Capital Assets 900 Furniture and Office Equipment 100 Plant, Machinery and Equipment 400 Buildings and Structures 400 Capacity Building 200 Staff Training 200 Total Expenditure 100,542 Total Financing 100,542	Property Loan Interest to Public Servants	360
Furniture and Office Equipment 100 Plant, Machinery and Equipment 400 Buildings and Structures 400 Capacity Building 200 Staff Training 200 Total Expenditure 100,542 Total Financing 100,542	Capital Expenditure	1,100
Plant, Machinery and Equipment 400 Buildings and Structures 400 Capacity Building 200 Staff Training 200 Total Expenditure 100,542 Total Financing 100,542	Acquisition of Capital Assets	900
Buildings and Structures400Capacity Building200Staff Training200Total Expenditure100,542Total Financing100,542	Furniture and Office Equipment	100
Capacity Building200Staff Training200Total Expenditure100,542Total Financing100,542	Plant, Machinery and Equipment	400
Staff Training200Total Expenditure100,542Total Financing100,542	Buildings and Structures	400
Total Expenditure100,542Total Financing100,542	Capacity Building	200
Total Financing 100,542	Staff Training	200
	Total Expenditure	100,542
	Total Financing	100,542
		100,542

Employment Profile

Category	Approved	Actual
Senior Level	15	10
Tertiary Level	04	01
Secondary Level	73	46
Primary Level	25	12
Other (Casual/Temporary/Contract etc.)		
Total	117	69

HEAD - 007 Judicial Service Commission

1 - Operational Activities

		Rs '000
+	ਦੂ Category/Object/Item Description	2022
rojec t	Ŭ 8	Revised
Sub Project Object	Go Category/Object/Item Description	Estimate
Š O	Recurrent Expenditure	99,442
	Personal Emoluments	73,620
10	O1 Salaries and Wages	37,000
10	· ·	600
10		36,020
		33,500
	21	2,520
	Travelling Expenses	100
11	Domestic Domestic	100
	Supplies	8,712
12		2,500
12	92 Fuel	6,200
12	Diets and Uniforms	12
	Maintenance Expenditure	1,350
13		600
13	Plant and Machinery	650
13	Buildings and Structures	100
	Services	15,300
14	01 Transport	5,100
14	Postal and Communication	2,000
14	23 Electricity and Water	2,000
14	Name of the Name o	200
14	O9 Other	6,000
	Transfers	360
15	Property Loan Interest to Public	360
	Servants	
	Capital Expenditure	1,100
	Acquisition of Capital Assets	900
21	Turniture und emice Equipment	100
21	Turky Machinery and Equipment	400
21	82	400
	Capacity Building	200
24		200
	Total Expenditure	100,542
Total	Financing	100,542
	Domestic	100,542
11	Domestic Funds	98,022
21	Special Law	2,520

Head 008 - National Police Commission Summary

	Rs '000
Description	2022
	Revised Estimate
Recurrent Expenditure	148,600
Personal Emoluments	75,500
Salaries and Wages	43,000
Overtime and Holiday Payments	900
Other Allowances	31,600
Travelling Expenses	400
Domestic	300
Foreign	100
Supplies	9,100
Stationery and Office Requisites	3,500
Fuel	5,500
Diets and Uniforms	100
Maintenance Expenditure	2,350
Vehicles	2,000
Plant and Machinery	200
Buildings and Structures	150
Services	60,600
Transport	3,000
Postal and Communication	2,500
Electricity and Water	12,000
Rents and Local Taxes	38,500
Interest Payment for Leased Vehicles	600
Other	4,000
Transfers	650
Property Loan Interest to Public Servants	650
Capital Expenditure	4,410
Rehabilitation and Improvement of Capital	1,200
Assets	· ·
Buildings and Structures	200
Plant, Machinery and Equipment	200
Vehicles	800
Acquisition of Capital Assets	2,910
Furniture and Office Equipment	200
Plant, Machinery and Equipment	400
Capital Payment for Leased Vehicles	2,310
Capacity Building	300
Staff Training	300
Total Expenditure	153,010
Total Financing	153,010
Domestic	153,010

Employment Profile

Category	Approved	Actual
Senior Level	20	06
Tertiary Level	04	02
Secondary Level	50	43
Primary Level	20	15
Other (Casual/Temporary/Contract etc.)	01	07
Total	95	73

HEAD - 008 National Police Commission

1 - Operational Activities

		Rs '000
t	Category/Object/Item Description	2022
oject e Co	1	Revised
Sub Project Object Item Finance Code		Estimate
37 3 7 7	Dogganant Tamon ditum	149 600
	Recurrent Expenditure Personal Emoluments	148,600 75,500
1001	Salaries and Wages	43,000
1002	Overtime and Holiday Payments	900
1003	Other Allowances	31,600
1000	Other fullowances	23,500
21		8,100
	Travelling Expenses	400
1101	Domestic	300
1102	Foreign	100
	Supplies	9,100
1201	Stationery and Office Requisites	3,500
1202	Fuel	5,500
1203	Diets and Uniforms	100
-	Maintenance Expenditure	2,350
1301	Vehicles	2,000
1302	Plant and Machinery	200
1303	Buildings and Structures	150
	Services	60,600
1401	Transport	3,000
1402	Postal and Communication	2,500
1403	Electricity and Water	12,000
1404	Rents and Local Taxes	38,500
1406	Interest Payment for Leased Vehicles	600
1409	Other	4,000
	Transfers	650
1506	Property Loan Interest to Public	650
	Servants	
	Capital Expenditure	4,410
	Rehabilitation and Improvement of Capital Assets	1,200
2001	Buildings and Structures	200
2002	Plant, Machinery and Equipment	200
2003	Vehicles	800
	Acquisition of Capital Assets	2,910
2102	Furniture and Office Equipment	200
2103	Plant, Machinery and Equipment	400
2108	Capital Payment for Leased Vehicles	2,310
	Capacity Building	300
2401	Staff Training	300
	Total Expenditure	153,010
Total Financi	•	153,010
Dome		153,010
	stic Funds	144,910
21 Specia	I Law	8,100

Head 009 - Administrative Appeals Tribunal Summary

Rs '000 Description 2022 Revised Estimate Recurrent Expenditure 31,905 **Personal Emoluments** 17,700 Salaries and Wages 12,500 Overtime and Holiday Payments 200 Other Allowances 5,000 Travelling Expenses 5 Domestic 5 Supplies 1,650 Stationery and Office Requisites 450 1,200 **Maintenance Expenditure** 750 Vehicles 500 Plant and Machinery 250 Services 11,800 Transport 1,200 Postal and Communication 800 Electricity and Water 300 Rents and Local Taxes 7,400 Other 2,100 Capital Expenditure 200 Rehabilitation and Improvement of Capital 200 Assets Plant, Machinery and Equipment 200 32,105 **Total Expenditure Total Financing** 32,105 32,105 Domestic

Employment Profile

Category	Approved	Actual
Senior Level	02	03
Tertiary Level	01	01
Secondary Level	20	15
Primary Level	08	07
Other (Casual/Temporary/Contract etc.)	-	-
Total	31	26

HEAD - 009 Administrative Appeals Tribunal

1 - Operational Activities

		Rs '000
#	E Category/Object/Item Description	2022
rojec t	3	Revised
Sub Project Object Item		Estimate
SOF	Recurrent Expenditure	31,905
	Personal Emoluments	17,700
1001	Salaries and Wages	12,500
1002	Overtime and Holiday Payments	200
1003	Other Allowances	5,000
	Travelling Expenses	5
1101	Domestic	5
	Supplies	1,650
1201	Stationery and Office Requisites	450
1202	Fuel	1,200
-	Maintenance Expenditure	750
1301	Vehicles	500
1302	Plant and Machinery	250
	Services	11,800
1401	Transport	1,200
1402	Postal and Communication	800
1403	Electricity and Water	300
1404	Rents and Local Taxes	7,400
1409	Other	2,100
	Capital Expenditure	200
	Rehabilitation and Improvement of	200
2002	Capital Assets	200
2002	Plant, Machinery and Equipment	200
	Total Expenditure	32,105
Total Finance	· ·	32,105
	nestic	32,105
11 Dom	estic Funds	32,105

Head 010 - Commission to Investigate Allegations of Bribery or Corruption Summary

	Rs '000
Description	2022
	Revised
	Estimate
Recurrent Expenditure	575,545
Personal Emoluments	451,740
Salaries and Wages	219,740
Overtime and Holiday Payments	8,000
Other Allowances	224,000
Travelling Expenses	5,500
Domestic	3,500
Foreign	2,000
Supplies	27,600
Stationery and Office Requisites	6,000
Fuel	21,000
Diets and Uniforms	600
Maintenance Expenditure	16,500
Vehicles	11,000
Plant and Machinery	3,500
Buildings and Structures	2,000
Services	68,000
Transport	2,400
Postal and Communication	6,000
Electricity and Water	15,000
Rents and Local Taxes	1,600
Lease Rental for Vehicles procured	
Under Operational Leasing	27,000
Other	16,000
Transfers	6,200
Subscriptions and Contributions Fee	5,000
Property Loan Interest to Public Servants	1,200
Other Recurrent Expenditure	5
Losses and Write Off	5
Capital Expenditure	15,900
Rehabilitation and Improvement of Capital	11 000
Assets	11,000
Buildings and Structures	10,000
Vehicles	1,000
Acquisition of Capital Assets	1,100
Furniture and Office Equipment	500
Plant, Machinery and Equipment	600
Capacity Building	800
Staff Training	800
Other Capital Expenditure	3,000
Other	3,000
Total Expenditure	591,445
Total Financing	591,445
Domestic	591,445

Employment Profile

Category	Approved	Actual
Senior Level	70	35
Tertiary Level	232	35
Secondary Level	442	293
Primary Level	140	91
Other (Casual/Temporary/Contract etc.)	-	-
Total	884	454

HEAD - 010 Commission to Investigate Allegations of Bribery or Corruption 1 - Operational Activities

		Rs '000
t	Category/Object/Item Description	2022
Proje ct) and	Revised
Sub Project Object Item	Fina	Estimate
3, 3 -	Recurrent Expenditure	575,545
	Personal Emoluments	451,740
1001	Salaries and Wages	219,740
		215,000
	21	4,740
1002	Overtime and Holiday Payments	8,000
1003	Other Allowances	224,000
	Travelling Expenses	5,500
1101	Domestic	3,500
1102	Foreign	2,000
	Supplies	27,600
1201	Stationery and Office Requisites	6,000
1202	Fuel	21,000
1203	Diets and Uniforms	600
	Maintenance Expenditure	16,500
1301	Vehicles	11,000
1302	Plant and Machinery	3,500
1303	Buildings and Structures	2,000
-	Services	68,000
1401	Transport	2,400
1402	Postal and Communication	6,000
1403	Electricity and Water	15,000
1404	Rents and Local Taxes	1,600
1408	Lease Rental for Vehicles procured	27,000
1.100	Under Operational Leasing	17,000
1409	Other	16,000
	Transfers	6,200
1505	Subscriptions and Contributions Fee	5,000
1506	Property Loan Interest to Public Servants	1,200
-	Other Recurrent Expenditure	5
1701	Losses and Write Off	5
	Capital Expenditure	15,900
	Rehabilitation and Improvement of	11,000
	Capital Assets	
2001	Buildings and Structures	10,000
2003	Vehicles	1,000
	Acquisition of Capital Assets	1,100
2102	Furniture and Office Equipment	500
2103	Plant, Machinery and Equipment	600
	Capacity Building	800
2401	Staff Training	800
003	Bribery and Corruption Awareness Programme for the Public	3,000
2509	Other	3,000
	Total Expenditure	591,445
Total Fina		591,445
	mestic	591,445
	mestic Funds	586,705
	ecial Law	4,740
- r		

Head 011 - Office of the Finance Commission Summary

	Rs '000
Description	2022
	Revised Estimate
Recurrent Expenditure	97,826
Personal Emoluments	62,000
Salaries and Wages	42,000
Overtime and Holiday Payments	1,000
Other Allowances	19,000
Travelling Expenses	500
Domestic	400
Foreign	100
Supplies	7,486
Stationery and Office Requisites	750
Fuel	6,000
Diets and Uniforms	36
Other	700
Maintenance Expenditure	5,650
Vehicles	2,200
Plant and Machinery	3,400
Buildings and Structures	50
Services	21,190
Transport	4,000
Postal and Communication	1,800
Electricity and Water	6,000
Rents and Local Taxes	800
Interest Payment for Leased Vehicles	590
Other	8,000
Transfers	1,000
Property Loan Interest to Public Servants	1,000
Capital Expenditure	3,050
Rehabilitation and Improvement of Capital	250
Assets	
Plant, Machinery and Equipment Vehicles	50
	200
Acquisition of Capital Assets	2,500
Furniture and Office Equipment	150
Plant, Machinery and Equipment Capital Payment for Leased Vehicles	200
Capacity Building	2,150
Staff Training	300
	300
Total Expenditure	100,876
Total Financing	100,876
Domestic	100,876

Employment Profile

Category	Approved	Actual
Senior Level	17	14
Tertiary Level	05	02
Secondary Level	45	39
Primary Level	18	09
Other (Casual/Temporary/Contract etc.)	01	01
Total	86	65

HEAD - 011 Office of the Finance Commission

1 - Operational Activities

		Rs '000
ಕ	Category/Object/Item Description	2022
rojec	O	Revised
Sub Project Object Item	Category/Object/Item Description	Estimate
00 0 1	Recurrent Expenditure	97,826
	Personal Emoluments	62,000
1001	Salaries and Wages	42,000
1002	Overtime and Holiday Payments	1,000
1003	Other Allowances	19,000
	Travelling Expenses	500
1101	Domestic	400
1102	Foreign	100
	Supplies	7,486
1201	Stationery and Office Requisites	750
1202	Fuel	6,000
1203	Diets and Uniforms	36
1205	Other	700
	Maintenance Expenditure	5,650
1301	Vehicles	2,200
1302	Plant and Machinery	3,400
1303	Buildings and Structures	50
	Services	21,190
1401	Transport	4,000
1402	Postal and Communication	1,800
1403	Electricity and Water	6,000
1404	Rents and Local Taxes	800
1406	Interest Payment for Leased Vehicles	590
1409	Other	8,000
	Transfers	1,000
1506	Property Loan Interest to Public Servants	1,000
	Capital Expenditure	3,050
	Rehabilitation and Improvement of	250
2002	Capital Assets	F0
2002	Plant, Machinery and Equipment	50
2003	Vehicles	200
24.02	Acquisition of Capital Assets	2,500
2102	Furniture and Office Equipment	150
2103	Plant, Machinery and Equipment	200
2108	Capital Payment for Leased Vehicles	2,150
0.401	Capacity Building	300
2401	Staff Training	300
T (1 7)	Total Expenditure	100,876
Total Fina		100,876 100,876
	mestic mestic Funds	100,876
D01	nesuc runus	100,070

Head 013 - Human Rights Commission of Sri Lanka Summary

	Rs '000
Description	2022
	Revised
	Estimate
Recurrent Expenditure	235,300
Personal Emoluments	134,500
Salaries and Wages	87,000
Overtime and Holiday Payments	2,500
Other Allowances	45,000
Travelling Expenses	2,500
Domestic	1,000
Foreign	1,500
Supplies	10,450
Stationery and Office Requisites	3,500
Fuel	6,500
Other	450
Maintenance Expenditure	5,750
Vehicles	4,500
Plant and Machinery	1,100
Buildings and Structures	150
Services	75,900
Transport	5,800
Postal and Communication	4,500
Electricity and Water	7,500
Rents and Local Taxes	41,000
Other	17,100
Transfers	6,200
Retirement Benefits	1,700
Subscriptions and Contributions Fee	4,500
Capital Expenditure	2,600
Rehabilitation and Improvement of Capital	300
Assets	
Buildings and Structures	300
Acquisition of Capital Assets	1,300
Furniture and Office Equipment	1,000
Plant, Machinery and Equipment	300
Capacity Building	1,000
Staff Training	1,000
Total Expenditure	237,900
Total Financing	237,900
Domestic	237,900

Employment Profile

Category	Approved	Actual
Senior Level	46	24
Tertiary Level	58	19
Secondary Level	88	57
Primary Level	41	43
Other (Casual/Temporary/Contract etc.)	-	10
Total	233	153

HEAD - 013 Human Rights Commission of Sri Lanka 1 - Operational Activities

		Rs '000
+:	Category/Object/Item Description	2022
rojec) 3	Revised
Sub Project Object Item		Estimate
65 0 11 1	Recurrent Expenditure	235,300
	Personal Emoluments	134,500
1001	Salaries and Wages	87,000
1002	Overtime and Holiday Payments	2,500
1003	Other Allowances	45,000
	Travelling Expenses	2,500
1101	Domestic	1,000
1102	Foreign	1,500
	Supplies	10,450
1201	Stationery and Office Requisites	3,500
1202	Fuel	6,500
1205	Other	450
	Maintenance Expenditure	5,750
1301	Vehicles	4,500
1302	Plant and Machinery	1,100
1303	Buildings and Structures	150
	Services	69,600
1401	Transport	5,800
1402	Postal and Communication	4,500
1403	Electricity and Water	7,500
1404	Rents and Local Taxes	41,000
1409	Other	10,800
	Transfers	6,200
1502	Retirement Benefits	1,700
1505	Subscriptions and Contributions Fee	4,500
001	Human Rights Awareness	6,300
1409	Programmes Other	6,300
1409		
	Capital Expenditure Rehabilitation and Improvement of	2,600 300
	Capital Assets	300
2001	Buildings and Structures	300
	Acquisition of Capital Assets	1,300
2102	Furniture and Office Equipment	1,000
2103	Plant, Machinery and Equipment	300
	Capacity Building	1,000
2401	Staff Training	1,000
	Total Expenditure	237,900
Total Finance	ring	237,900
Dom	estic	237,900
11 Dom	estic Funds	237,900

Head 016 - Parliament Summary

	Rs '000
Description	2022
	Revised
	Estimate
Recurrent Expenditure	3,307,810
Personal Emoluments	1,388,700
Salaries and Wages	571,700
Overtime and Holiday Payments	4,500
Other Allowances	812,500
Fravelling Expenses	7,000
Domestic	3,000
Foreign	4,000
Gupplies	648,500
Stationery and Office Requisites	50,500
Fuel	460,000
Diets and Uniforms	138,000
Maintenance Expenditure	148,900
Vehicles	33,000
Plant and Machinery	103,500
Buildings and Structures	12,400
Services	723,710
Transport	91,500
Postal and Communication	160,000
Electricity and Water	104,000
Rents and Local Taxes	285,610
Interest Payment for Leased Vehicles	600
Other	82,000
Transfers	391,000
Retirement Benefits	340,000
Subscriptions and Contributions Fee	15,000
Property Loan Interest to Public Servants	6,000
Other	30,000
Capital Expenditure	132,000
Rehabilitation and Improvement of Capital	76,300
Assets	
Buildings and Structures	60,800
Plant, Machinery and Equipment	7,500
Vehicles	8,000
Acquisition of Capital Assets	54,700
Furniture and Office Equipment Plant, Machinery and Equipment	1,750
Capital Payment for Leased Vehicles	51,150
	1,800
Capacity Building Staff Training	1,000
Staff Training	1,000
Total Expenditure	3,439,810
Total Financing	3,439,810
Domestic	3,439,810

Employment Profile

Category	Approved	Actual
Senior Level	63	75
Tertiary Level	190	135
Secondary Level	247	233
Primary Level	543	479
Other (Casual/Temporary/Contract etc.)	-	01
Total	1043	923

HEAD - 016 Parliament

1 - Operational Activities

01 - Office of the Hon.Speaker

		Rs '000
.	Category/Object/Item Description	2022
rojec t	8	Revised
Sub Project Object Item	Category/Object/Item Description	Estimate
S	Recurrent Expenditure	203,110
	Personal Emoluments	94,000
1001	Salaries and Wages	39,000
1002	Overtime and Holiday Payments	3,500
1003	Other Allowances	51,500
•	Travelling Expenses	4,000
1101	Domestic	2,000
1102	Foreign	2,000
	Supplies	55,500
1201	Stationery and Office Requisites	2,500
1202	Fuel	50,000
1203	Diets and Uniforms	3,000
	Maintenance Expenditure	21,000
1301	Vehicles	18,000
1302	Plant and Machinery	2,000
1303	Buildings and Structures	1,000
	Services	28,610
1401	Transport	3,500
1402	Postal and Communication	3,000
1403	Electricity and Water	4,000
1404	Rents and Local Taxes	110
1409	Other	18,000
	Capital Expenditure	4,500
	Rehabilitation and Improvement of	3,300
	Capital Assets	
2001	Buildings and Structures	800
2002	Plant, Machinery and Equipment	500
2003	Vehicles	2,000
	Acquisition of Capital Assets	1,200
2102	Furniture and Office Equipment	200
2103	Plant, Machinery and Equipment	1,000
	Total Expenditure	207,610
Total Finan	cing	207,610
	nestic	207,610
11 Don	nestic Funds	207,610

HEAD - 016 Parliament

1 - Operational Activities

02 - Establishment Services

		Rs '000
sct .	Category/Object/Item Description	2022
Project		Revised
Sub Project Object Item	Category/Object/Item Description	Estimate
<u> </u>	Recurrent Expenditure	1,710,800
	Personal Emoluments	1,124,700
1001	Salaries and Wages	532,700
	· ·	530,000
:	21	2,700
1002	Overtime and Holiday Payments	1,000
1003	Other Allowances	591,000
	Travelling Expenses	3,000
1101	Domestic	1,000
1102	Foreign	2,000
\ <u></u>	Supplies	215,000
1201	Stationery and Office Requisites	40,000
1202	Fuel	40,000
1203	Diets and Uniforms	135,000
	Maintenance Expenditure	125,000
1301	Vehicles	15,000
1302	Plant and Machinery	100,000
1303	Buildings and Structures	10,000
\ <u></u>	Services	222,100
1401	Transport	60,000
1402	Postal and Communication	22,000
1403	Electricity and Water	90,000
1404	Rents and Local Taxes	5,500
1406	Interest Payment for Leased Vehicles	600
1409	Other	44,000
	Transfers	21,000
1505	Subscriptions and Contributions Fee	15,000
1506	Property Loan Interest to Public Servants	6,000
	Capital Expenditure	122,300
	Rehabilitation and Improvement of	18,000
	Capital Assets	
2001	Buildings and Structures	5,000
2002	Plant, Machinery and Equipment	7,000
2003	Vehicles	6,000
	Acquisition of Capital Assets	53,300
2102	Furniture and Office Equipment	1,500
2103	Plant, Machinery and Equipment	50,000
2108	Capital Payment for Leased Vehicles	1,800
	Capacity Building	1,000
2401	Staff Training	1,000
001	Refurbishment of Parliamentary Complex	50,000
2001	Buildings and Structures	50,000
	Total Expenditure	1,833,100
Total Finan		1,833,100
	nestic	1,833,100
11 Dom	nestic Funds	1,830,400
21 Spec	ial Law	2,700

HEAD - 016 Parliament

1 - Operational Activities

03 - Facilities to the Hon.Members of Parliament

		Rs '000
t	Category/Object/Item Description	2022
roje		Revised
Sub Project Object Item	Category/Object/Item Description	Estimate
55 O II I	Recurrent Expenditure	1,393,900
	Personal Emoluments	170,000
1003	Other Allowances	170,000
	Supplies	378,000
1201	Stationery and Office Requisites	8,000
1202	Fuel	370,000
	Maintenance Expenditure	2,900
1302	Plant and Machinery	1,500
1303	Buildings and Structures	1,400
	Services	473,000
1401	Transport	28,000
1402	Postal and Communication	135,000
1403	Electricity and Water	10,000
1404	Rents and Local Taxes	280,000
1409	Other	20,000
	Transfers	370,000
1502	Retirement Benefits	340,000
1508	Other	30,000
	Capital Expenditure	5,200
	Rehabilitation and Improvement of Capital Assets	5,000
2001	Buildings and Structures	5,000
	Acquisition of Capital Assets	200
2102	Furniture and Office Equipment	50
2103	Plant, Machinery and Equipment	150
	Total Expenditure	1,399,100
Total Finance	<u> </u>	1,399,100
	nestic	1,399,100
11 Dom	estic Funds	1,399,100

Head 017 - Office of the Leader of the House of Parliament Summary

Rs '000 Description 2022 Estimate 64,300 Recurrent Expenditure **Personal Emoluments** 48,000 Salaries and Wages 21,000 Other Allowances 27,000 **Travelling Expenses** 350 Domestic 50 Foreign 300 Supplies 9,600 Stationery and Office Requisites 900 Fuel 8,000 Diets and Uniforms 700 **Maintenance Expenditure** 2,450 Vehicles 2,250 Plant and Machinery 200 Services 3,500 Transport 2,200 Postal and Communication 800 Other 500 Transfers 400 Property Loan Interest to Public Servants 400 Capital Expenditure 850 Rehabilitation and Improvement of Capital 550 Assets Plant, Machinery and Equipment 50 Vehicles 500 **Acquisition of Capital Assets** 200 Furniture and Office Equipment 200 **Capacity Building** 100 Staff Training 100 **Total Expenditure** 65,150 **Total Financing** 65,150 65,150 Domestic

Employment Profile

Category	Approved	Actual
Senior Level	03	03
Tertiary Level	01	-
Secondary Level	11	11
Primary Level	19	20
Other (Casual/Temporary/Contract etc.)	05	03
Total	39	37

HEAD - 017 Office of the Leader of the House of Parliament 1 - Operational Activities

		Rs '000
#	ਰੂ Category/Object/Item Description	2022
Sub Project Object Item	Category/Object/Item Description	Revised
Sub Pr Object Item	un	Estimate
S C E	Recurrent Expenditure	64,300
	Personal Emoluments	48,000
1001	Salaries and Wages	21,000
1003	Other Allowances	27,000
	Travelling Expenses	350
1101	Domestic	50
1102	Foreign	300
	Supplies	9,600
1201	Stationery and Office Requisites	900
1201	Fuel	8,000
1202	Diets and Uniforms	700
1203		
1201	Maintenance Expenditure	2,450
1301	Vehicles	2,250 200
1302	Plant and Machinery	
1.401	Services	3,500
1401	Transport	2,200
1402	Postal and Communication	800
1409	Other	500
	Transfers	400
1506	Property Loan Interest to Public	400
	Servants	0.70
	Capital Expenditure	850
	Rehabilitation and Improvement of Capital Assets	550
2002	Plant, Machinery and Equipment	50
2003	Vehicles	500
	Acquisition of Capital Assets	200
2102	Furniture and Office Equipment	200
	Capacity Building	100
2401	Staff Training	100
2401	Total Expenditure	65,150
Total Eines		65,150
Total Finar	mestic	65,150
	nestic Funds	65,150
D01	icone i unuo	00/100

Head 018 - Office of the Chief Government Whip of Parliament Summary

	Rs '000
Description	2022
	Revised
	Estimate
Recurrent Expenditure	157,785
Personal Emoluments	92,500
Salaries and Wages	45,500
Overtime and Holiday Payments	2,000
Other Allowances	45,000
Travelling Expenses	785
Domestic	410
Foreign	375
Supplies	38,000
Stationery and Office Requisites	2,000
Fuel	35,000
Diets and Uniforms	1,000
Maintenance Expenditure	4,300
Vehicles	4,000
Plant and Machinery	300
Services	21,700
Transport	17,500
Postal and Communication	2,000
Other	2,200
Transfers	500
Property Loan Interest to Public Servants	500
Capital Expenditure	1,300
Rehabilitation and Improvement of Capital	800
Assets	
Plant, Machinery and Equipment	300
Vehicles	500
Acquisition of Capital Assets	300
Furniture and Office Equipment	300
Capacity Building	200
Staff Training	200
Total Expenditure	159,085
Total Financing	159,085
Domestic	159,085

Employment Profile

Category	Approved	Actual
Senior Level	05	04
Tertiary Level	07	05
Secondary Level	14	14
Primary Level	19	20
Other (Casual/Temporary/Contract etc.)	58	54
Total	103	97

HEAD - 018 Office of the Chief Government Whip of Parliament 1 - Operational Activities

		Rs '000
#	ਊ Category/Object/Item Description	2022
Sub Project Object Item	Category/Object/Item Description	Revised
Sub Pr Object Item	in	Estimate
S	Recurrent Expenditure	157,785
	Personal Emoluments	92,500
1001	Salaries and Wages	45,500
1002	Overtime and Holiday Payments	2,000
1003	Other Allowances	45,000
	Travelling Expenses	785
1101	Domestic	410
1102	Foreign	375
	Supplies	38,000
1201	Stationery and Office Requisites	2,000
1202	Fuel	35,000
1203	Diets and Uniforms	1,000
	Maintenance Expenditure	4,300
1301	Vehicles	4,000
1302	Plant and Machinery	300
	Services	21,700
1401	Transport	17,500
1402	Postal and Communication	2,000
1409	Other	2,200
	Transfers	500
1506	Property Loan Interest to Public	500
	Servants	
	Capital Expenditure	1,300
	Rehabilitation and Improvement of	800
	Capital Assets	
2002	Plant, Machinery and Equipment	300
2003	Vehicles	500
	Acquisition of Capital Assets	300
2102	Furniture and Office Equipment	300
	Capacity Building	200
2401	Staff Training	200
	Total Expenditure	159,085
Total Fina	•	159,085
	mestic	159,085
11 Do	mestic Funds	159,085

Head 019 - Office of the Leader of the Opposition of Parliament Summary

	Rs '000
Description	2022
	Revised Estimate
Recurrent Expenditure	183,080
Personal Emoluments	113,500
Salaries and Wages	46,000
Overtime and Holiday Payments	3,000
Other Allowances	64,500
Travelling Expenses	1,800
Domestic	800
Foreign	1,000
Supplies	30,400
Stationery and Office Requisites	2,200
Fuel	26,000
Diets and Uniforms	2,200
Maintenance Expenditure	8,800
Vehicles	7,500
Plant and Machinery	300
Buildings and Structures	1,000
Services	28,180
Transport	4,000
Postal and Communication	2,800
Electricity and Water	3,500
Rents and Local Taxes	230
Interest Payment for Leased Vehicles	4,650
Other	13,000
Transfers	400
Property Loan Interest to Public Servants	400
Capital Expenditure	16,000
Rehabilitation and Improvement of Capital	3,000
Assets Buildings and Structures	
Buildings and Structures Plant Machinery and Equipment	1,000
Plant, Machinery and Equipment Vehicles	500
	1,500
Acquisition of Capital Assets Furniture and Office Equipment	12,800
Furniture and Office Equipment Plant, Machinery and Equipment	800 500
Software Development	500
Capital Payment for Leased Vehicles	11,000
Capacity Building	200
Staff Training	200
Total Expenditure	199,080
Total Financing Domestic	199,080 199,080
Domestic	199,000

Employment Profile

Category	Approved	Actual
Senior Level	04	04
Tertiary Level	04	03
Secondary Level	14	14
Primary Level	23	23
Other (Casual/Temporary/Contract etc.)	57	57
Total	102	101

HEAD - 019 Office of the Leader of the Opposition of Parliament 1 - Operational Activities

		Rs '000
- 9	Category/Object/Item Description	2022
Sub Project Object Item		Revised
Sub Pr Object Item		Estimate
Sr. Ol	·	102.000
	Recurrent Expenditure Personal Emoluments	183,080 113,500
1001	Salaries and Wages	46,000
1002	Overtime and Holiday Payments	3,000
1003	Other Allowances	64,500
	Travelling Expenses	1,800
1101	Domestic	800
1102	Foreign	1,000
	Supplies	30,400
1201	Stationery and Office Requisites	2,200
1202	Fuel	26,000
1203	Diets and Uniforms	2,200
	Maintenance Expenditure	8,800
1301	Vehicles	7,500
1302	Plant and Machinery	300
1303	Buildings and Structures	1,000
1000	Services	28,180
1401		4,000
1402	Transport Postal and Communication	2,800
1403	Electricity and Water	3,500
1404	Rents and Local Taxes	230
1406	Interest Payment for Leased Vehicles	4,650
1409	Other	13,000
	Transfers	400
1506	Property Loan Interest to Public	400
1000	Servants	100
	Capital Expenditure	16,000
	Rehabilitation and Improvement of	3,000
	Capital Assets	
2001	Buildings and Structures	1,000
2002	Plant, Machinery and Equipment	500
2003	Vehicles	1,500
	Acquisition of Capital Assets	12,800
2102	Furniture and Office Equipment	800
2103	Plant, Machinery and Equipment	500
2106	Software Development	500
2108	Capital Payment for Leased Vehicles	11,000
	Capacity Building	200
2401	Staff Training	200
	Total Expenditure	199,080
Total Finance		199,080
Dom		199,080
11 Dom	estic Funds	199,080

Head 020 - Election Commission Summary

	Rs '000
Description	2022
	Revised
	Estimate
Doggement Ermon Aitum	967 240
Recurrent Expenditure Personal Emoluments	867,240
Salaries and Wages	545,940
Overtime and Holiday Payments	312,940
Other Allowances	13,000
Travelling Expenses	220,000
Domestic	5,200
	4,500
Foreign	700
Supplies Stationers and Office Population	35,600
Stationery and Office Requisites	10,000
Fuel	25,000
Diets and Uniforms	600
Maintenance Expenditure	26,500
Vehicles	18,000
Plant and Machinery	8,000
Buildings and Structures	500
Services	249,000
Transport	10,000
Postal and Communication	20,000
Electricity and Water	17,000
Rents and Local Taxes	9,000
Lease Rental for Vehicles procured	6,000
Under Operational Leasing	
Other	187,000
Transfers	5,000
Property Loan Interest to Public Servants	5,000
Capital Expenditure	61,000
Rehabilitation and Improvement of Capital	40,000
Assets Buildings and Structures	20,000
Plant, Machinery and Equipment	20,000
Acquisition of Capital Assets	20,000
Furniture and Office Equipment	20,000
Plant, Machinery and Equipment	4,000
Buildings and Structures	10,000 5,000
Land and Land Improvements	1,000
Capacity Building	
Staff Training	1,000
	1,000
Total Expenditure	928,240
Total Financing	928,240
Domestic	928,240

Employment Profile

Category	Approved	Actual
Senior Level	56	45
Tertiary Level	21	18
Secondary Level	484	446
Primary Level	243	203
Other (Casual/Temporary/Contract etc.)	02	03
Total	806	715

HEAD - 020 Election Commission

1 - Operational Activities

	or - General Auministration and Establishment Services	Rs '000
t	Category/Object/Item Description	2022
roje		Revised
Sub Project Object Item		Estimate
4. O I	Recurrent Expenditure	867,240
	Personal Emoluments	545,940
1001	Salaries and Wages	312,940
		307,000
	21	5,940
1002	Overtime and Holiday Payments	13,000
1003	Other Allowances	220,000
	Travelling Expenses	5,200
1101	Domestic	4,500
1102	Foreign	700
	Supplies	35,600
1201	Stationery and Office Requisites	10,000
1202	Fuel	25,000
1203	Diets and Uniforms	600
	Maintenance Expenditure	26,500
1301	Vehicles	18,000
1302	Plant and Machinery	8,000
1303	Buildings and Structures	500
	Services	92,000
1401	Transport	10,000
1402	Postal and Communication	20,000
1403	Electricity and Water	17,000
1404	Rents and Local Taxes	9,000
1408	Lease Rental for Vehicles procured Under Operational Leasing	6,000
1409	Other	30,000
	Transfers	5,000
1506	Property Loan Interest to Public	5,000
	Servants	5,000
002	Voters Registration & Awareness	157,000
	Programme <style size="2"></td><td></td></tr><tr><td>1400</td><td></style>	157,000
1409 003	Other Resistantian of Vatana	157,000 157,000
003	Registration of Voters	
	Capital Expenditure Rehabilitation and Improvement of	61,000 40,000
	Capital Assets	10,000
2001	Buildings and Structures	20,000
2002	Plant, Machinery and Equipment	20,000
	Acquisition of Capital Assets	20,000
2102	Furniture and Office Equipment	4,000
2103	Plant, Machinery and Equipment	10,000
2104	Buildings and Structures	5,000
2105	Land and Land Improvements	1,000
-	Capacity Building	1,000
2401	Staff Training	1,000
	Total Expenditure	928,240
Total Financ	•	928,240
	eestic	928,240
	estic Funds	922,300
21 Spec	ial Law -	

Head 021 - National Audit Office Summary

	Rs '000
Description	2022
	Revised Estimate
Recurrent Expenditure	2,082,080
Personal Emoluments	1,736,880
Salaries and Wages	921,880
Overtime and Holiday Payments	15,000
Other Allowances	800,000
Travelling Expenses	20,000
Domestic	18,000
Foreign	2,000
Supplies	73,000
Stationery and Office Requisites	20,000
Fuel	52,000
Diets and Uniforms	1,000
Maintenance Expenditure	21,000
Vehicles	10,000
Plant and Machinery	6,000
Buildings and Structures	5,000
Services	214,700
Transport	25,000
Postal and Communication	23,000
Electricity and Water	18,000
Rents and Local Taxes	17,000
Lease Rental for Vehicles procured	62 700
Under Operational Leasing	62,700
Other	69,000
Transfers	16,500
Subscriptions and Contributions Fee	1,000
Property Loan Interest to Public Servants	15,500
Capital Expenditure	
Rehabilitation and Improvement of Capital	12,000
Assets Buildings and Structures	
Buildings and Structures Plant, Machinery and Equipment	5,000
Vehicles	1,000
	6,000
Acquisition of Capital Assets Furniture and Office Equipment	5,500
Plant, Machinery and Equipment	500
Capacity Building	5,000
Staff Training	3,000
	3,000
Total Expenditure	2,102,580
Total Financing	2,102,580
Domestic	2,102,580

Employment Profile

Category	Approved	Actual
Senior Level	355	224
Tertiary Level	1215	1,150
Secondary Level	169	154
Primary Level	215	194
Other (Casual/Temporary/Contract etc.)	-	-
Total	1,952	1,722

HEAD - 021 National Audit Office

1 - Operational Activities

01 - General Administration & Direct Audit Services

Recurrent Expenditure 2,082,080			Rs '000	
Recurrent Expenditure 2,082,080 Personal Emoluments 1,736,880 1001 Salaries and Wages 921,880 202 920,000 21 1,880 1002 Overtime and Holiday Payments 15,000 1003 Other Allowances 800,000 Travelling Expenses 20,000 1101 Domestic 18,000 1102 Foreign 2,000 Supplies 73,000 Supplies 73,000 1201 Stationery and Office Requisites 20,000 1202 Fuel 52,000 1203 Diets and Uniforms 1,000 Maintenance Expenditure 21,000 1301 Vehicles 10,000 1302 Plant and Machinery 6,000 1303 Buildings and Structures 5,000 Services 214,700 1401 Transport 25,000 1402 Postal and Communication 23,000 1403 Electricity and Water 18	#	ਊ Category/Object/Item Description	2022	
Recurrent Expenditure 2,082,080 Personal Emoluments 1,736,880 1001 Salaries and Wages 921,880 202 920,000 21 1,880 1002 Overtime and Holiday Payments 15,000 1003 Other Allowances 800,000 Travelling Expenses 20,000 1101 Domestic 18,000 1102 Foreign 2,000 Supplies 73,000 Supplies 73,000 1201 Stationery and Office Requisites 20,000 1202 Fuel 52,000 1203 Diets and Uniforms 1,000 Maintenance Expenditure 21,000 1301 Vehicles 10,000 1302 Plant and Machinery 6,000 1303 Buildings and Structures 5,000 Services 214,700 1401 Transport 25,000 1402 Postal and Communication 23,000 1403 Electricity and Water 18	rojec t	O 93	Revised	
Recurrent Expenditure 2,082,080 Personal Emoluments 1,736,880 1001 Salaries and Wages 921,880 202 920,000 21 1,880 1002 Overtime and Holiday Payments 15,000 1003 Other Allowances 800,000 Travelling Expenses 20,000 1101 Domestic 18,000 1102 Foreign 2,000 Supplies 73,000 Supplies 73,000 1201 Stationery and Office Requisites 20,000 1202 Fuel 52,000 1203 Diets and Uniforms 1,000 Maintenance Expenditure 21,000 1301 Vehicles 10,000 1302 Plant and Machinery 6,000 1303 Buildings and Structures 5,000 Services 214,700 1401 Transport 25,000 1402 Postal and Communication 23,000 1403 Electricity and Water 18	ub P. Objec em	inan	Estimate	
Personal Emoluments	S		2.082.080	
21		•		
1,880 1,500 1,880 1,80	1001	Salaries and Wages	921,880	
1002 Overtime and Holiday Payments 15,000 1003 Other Allowances 800,000 Travelling Expenses 20,000 1101 Domestic 18,000 1102 Foreign 2,000 Supplies 73,000 1201 Stationery and Office Requisites 20,000 1202 Fuel 52,000 1203 Diets and Uniforms 1,000 Maintenance Expenditure 21,000 1301 Vehicles 10,000 1302 Plant and Machinery 6,000 1303 Buildings and Structures 5,000 Services 2214,700 1401 Transport 25,000 1402 Postal and Communication 23,000 1403 Electricity and Water 18,000 1404 Rents and Local Taxes 17,000 1408 Lease Rental for Vehicles procured 62,700 Under Operational Leasing 1409 Other 69,000 Transfers 16,500 1505 Subscriptions and Contributions Fee 1,000 1506 Property Loan Interest to Public 5,500 Servants 20,000 Rehabilitation and Improvement of 20,000 Capital Assets 5,500 2001 Buildings and Structures 5,000 Acquisition of Capital Assets 5,500 2002 Plant, Machinery and Equipment 1,000 2003 Vehicles 5,000 Capacity Building 3,000 2401 Staff Training 3,000 Capacity Building 2,102,580 Total Financing 2,102,580 Total Financing 2,102,580		O .	920,000	
Travelling Expenses 20,000		21	1,880	
Travelling Expenses 20,000 1101 Domestic 18,000 1102 Foreign 2,000 Supplies 73,000 1201 Stationery and Office Requisites 20,000 1202 Fuel 52,000 1203 Diets and Uniforms 1,000 Maintenance Expenditure 21,000 1301 Vehicles 10,000 1302 Plant and Machinery 6,000 1303 Buildings and Structures 5,000 Services 214,700 1401 Transport 25,000 1402 Postal and Communication 23,000 1403 Electricity and Water 18,000 1404 Rents and Local Taxes 17,000 1408 Lease Rental for Vehicles procured 62,700 Under Operational Leasing 69,000 Transfers 16,500 1505 Subscriptions and Contributions Fee 1,000 1506 Property Loan Interest to Public 5,500 Servants 20,	1002	Overtime and Holiday Payments	15,000	
1101 Domestic 18,000 1002 Foreign 2,000 2,000 3 2,000 3 2,000	1003	Other Allowances	800,000	
1102 Foreign 2,000		Travelling Expenses	20,000	
Supplies 73,000	1101	Domestic	18,000	
1201 Stationery and Office Requisites 20,000 1202 Fuel 52,000 1203 Diets and Uniforms 1,000 Maintenance Expenditure 21,000 1301 Vehicles 10,000 1302 Plant and Machinery 6,000 1303 Buildings and Structures 5,000 Services 214,700 1401 Transport 25,000 1402 Postal and Communication 23,000 1403 Electricity and Water 18,000 1404 Rents and Local Taxes 17,000 1408 Lease Rental for Vehicles procured 62,700 Under Operational Leasing 69,000 Transfers 16,500 1505 Subscriptions and Contributions Fee 1,000 1506 Property Loan Interest to Public Servants 15,500 2015 Rehabilitation and Improvement of Capital Assets 20,500 Rehabilitation and Improvement of Capital Assets 5,000 2002 Plant, Machinery and Equipment 1,000	1102	Foreign	2,000	
1202 Fuel 52,000 1203 Diets and Uniforms 1,000 Maintenance Expenditure 21,000 1301 Vehicles 10,000 1302 Plant and Machinery 6,000 1303 Buildings and Structures 5,000 Services 214,700 1401 Transport 25,000 1402 Postal and Communication 23,000 1403 Electricity and Water 18,000 1404 Rents and Local Taxes 17,000 1408 Lease Rental for Vehicles procured 62,700 Under Operational Leasing 0 1409 Other 69,000 Transfers 16,500 1505 Subscriptions and Contributions Fee 1,000 1506 Property Loan Interest to Public 15,500 Servants 20,500 Rehabilitation and Improvement of 12,000 Capital Assets 5,000 2001 Buildings and Structures 5,000 2002		Supplies	73,000	
1203 Diets and Uniforms 1,000	1201	Stationery and Office Requisites	20,000	
Maintenance Expenditure 21,000 1301 Vehicles 10,000 1302 Plant and Machinery 6,000 1303 Buildings and Structures 5,000 Services 214,700 1401 Transport 25,000 1402 Postal and Communication 23,000 1403 Electricity and Water 18,000 1404 Rents and Local Taxes 17,000 1408 Lease Rental for Vehicles procured 62,700 Under Operational Leasing 69,000 1409 Other 69,000 Transfers 16,500 1505 Subscriptions and Contributions Fee 1,000 1506 Property Loan Interest to Public 15,500 Servants 20,500 Rehabilitation and Improvement of Capital Assets 20,500 Rehabilitation and Improvement of Capital Assets 5,000 2001 Buildings and Structures 5,000 2002 Plant, Machinery and Equipment 1,000 2003 Vehicles	1202	Fuel	52,000	
1301 Vehicles 10,000 1302 Plant and Machinery 6,000 1303 Buildings and Structures 5,000 Services 214,700 1401 Transport 25,000 1402 Postal and Communication 23,000 1403 Electricity and Water 18,000 1404 Rents and Local Taxes 17,000 1408 Lease Rental for Vehicles procured 62,700 Under Operational Leasing 1409 1409 Other 69,000 Transfers 16,500 1505 Subscriptions and Contributions Fee 1,000 1506 Property Loan Interest to Public 15,500 Servants 20,500 Rehabilitation and Improvement of 12,000 Capital Expenditure 20,500 Rehabilitation and Improvement of 12,000 2002 Plant, Machinery and Equipment 1,000 2003 Vehicles 5,500 2102 Furniture and Office Equipment 5,000	1203	Diets and Uniforms	1,000	
1302 Plant and Machinery 5,000		Maintenance Expenditure	21,000	
1303 Buildings and Structures 5,000 Services 214,700 1401 Transport 25,000 1402 Postal and Communication 23,000 1403 Electricity and Water 18,000 1404 Rents and Local Taxes 17,000 1408 Lease Rental for Vehicles procured Under Operational Leasing 62,700 1409 Other 69,000 Transfers 16,500 1505 Subscriptions and Contributions Fee 1,000 1506 Property Loan Interest to Public Servants 15,500 Exprants 20,500 Rehabilitation and Improvement of Capital Assets 12,000 2001 Buildings and Structures 5,000 2002 Plant, Machinery and Equipment 1,000 2003 Vehicles 6,000 Acquisition of Capital Assets 5,500 2102 Furniture and Office Equipment 5,000 2103 Plant, Machinery and Equipment 5,000 Capacity Building 3,000 2401	1301	Vehicles	10,000	
Services 214,700 1401 Transport 25,000 1402 Postal and Communication 23,000 1403 Electricity and Water 18,000 1404 Rents and Local Taxes 17,000 1408 Lease Rental for Vehicles procured Under Operational Leasing 62,700 Under Operational Leasing 69,000 Transfers 16,500 1505 Subscriptions and Contributions Fee 1,000 1506 Property Loan Interest to Public 15,500 Servants 20,500 Rehabilitation and Improvement of Capital Assets 20,500 Rehabilitation and Improvement of Capital Assets 5,000 2002 Plant, Machinery and Equipment 1,000 2003 Vehicles 6,000 Acquisition of Capital Assets 5,500 2102 Furniture and Office Equipment 5,000 2103 Plant, Machinery and Equipment 5,000 Capacity Building 3,000 2401 Staff Training 3,000 Total Expenditure 2,102,	1302	Plant and Machinery	6,000	
1401 Transport 25,000 1402 Postal and Communication 23,000 1403 Electricity and Water 18,000 1404 Rents and Local Taxes 17,000 1408 Lease Rental for Vehicles procured Under Operational Leasing 62,700 1409 Other 69,000 Transfers 16,500 1505 Subscriptions and Contributions Fee 1,000 1506 Property Loan Interest to Public 15,500 Servants 20,500 Rehabilitation and Improvement of Capital Assets 20,500 Rehabilitation and Improvement of Capital Assets 5,000 2002 Plant, Machinery and Equipment 1,000 2003 Vehicles 6,000 Acquisition of Capital Assets 5,500 2102 Furniture and Office Equipment 500 2103 Plant, Machinery and Equipment 5,000 Capacity Building 3,000 2401 Staff Training 3,000 Total Expenditure 2,102,580 Total Expenditure 2,102,580 <td col<="" td=""><td>1303</td><td>Buildings and Structures</td><td>5,000</td></td>	<td>1303</td> <td>Buildings and Structures</td> <td>5,000</td>	1303	Buildings and Structures	5,000
1402 Postal and Communication 23,000 1403 Electricity and Water 18,000 1404 Rents and Local Taxes 17,000 1408 Lease Rental for Vehicles procured 62,700 Under Operational Leasing 69,000 Transfers 16,500 1505 Subscriptions and Contributions Fee 1,000 1506 Property Loan Interest to Public 15,500 Servants 20,500 Rehabilitation and Improvement of Capital Assets 12,000 2001 Buildings and Structures 5,000 2002 Plant, Machinery and Equipment 1,000 2003 Vehicles 6,000 Acquisition of Capital Assets 5,500 2102 Furniture and Office Equipment 5,000 2103 Plant, Machinery and Equipment 5,000 Capacity Building 3,000 2401 Staff Training 3,000 Total Expenditure 2,102,580 Total Financing 2,102,580	•	Services	214,700	
1403 Electricity and Water 18,000 1404 Rents and Local Taxes 17,000 1408 Lease Rental for Vehicles procured Under Operational Leasing 62,700 1409 Other 69,000 Transfers 16,500 1505 Subscriptions and Contributions Fee 1,000 1506 Property Loan Interest to Public Servants 15,500 Capital Expenditure 20,500 Rehabilitation and Improvement of Capital Assets 12,000 2001 Buildings and Structures 5,000 2002 Plant, Machinery and Equipment 1,000 2003 Vehicles 6,000 Acquisition of Capital Assets 5,500 2102 Furniture and Office Equipment 5,000 2103 Plant, Machinery and Equipment 5,000 Capacity Building 3,000 2401 Staff Training 3,000 Total Expenditure 2,102,580 Total Expenditure 2,102,580	1401	Transport	25,000	
1404 Rents and Local Taxes 17,000 1408 Lease Rental for Vehicles procured Under Operational Leasing 62,700 1409 Other 69,000 Transfers 16,500 1505 Subscriptions and Contributions Fee 1,000 1506 Property Loan Interest to Public Servants 20,500 Capital Expenditure 20,500 Rehabilitation and Improvement of Capital Assets 12,000 2001 Buildings and Structures 5,000 2002 Plant, Machinery and Equipment 1,000 2003 Vehicles 6,000 Acquisition of Capital Assets 5,500 2102 Furniture and Office Equipment 500 2103 Plant, Machinery and Equipment 5,000 Capacity Building 3,000 2401 Staff Training 3,000 Total Expenditure 2,102,580 Total Expenditure 2,102,580 Domestic	1402	Postal and Communication	23,000	
1408 Lease Rental for Vehicles procured Under Operational Leasing 62,700 1409 Other 69,000 Transfers 16,500 1505 Subscriptions and Contributions Fee 1,000 1506 Property Loan Interest to Public Servants 15,500 Capital Expenditure 20,500 Rehabilitation and Improvement of Capital Assets 2001 Buildings and Structures 5,000 2002 Plant, Machinery and Equipment 1,000 2003 Vehicles 6,000 Acquisition of Capital Assets 5,500 2102 Furniture and Office Equipment 500 2103 Plant, Machinery and Equipment 5,000 Capacity Building 3,000 2401 Staff Training 3,000 Total Expenditure 2,102,580 Total Financing 2,102,580 Domestic	1403	Electricity and Water	18,000	
Under Operational Leasing 69,000	1404	Rents and Local Taxes	17,000	
1409 Other 69,000 Transfers 16,500 1505 Subscriptions and Contributions Fee 1,000 1506 Property Loan Interest to Public Servants 15,500 Capital Expenditure 20,500 Rehabilitation and Improvement of Capital Assets 12,000 2001 Buildings and Structures 5,000 2002 Plant, Machinery and Equipment 1,000 2003 Vehicles 6,000 Acquisition of Capital Assets 5,500 2102 Furniture and Office Equipment 500 2103 Plant, Machinery and Equipment 5,000 Capacity Building 3,000 2401 Staff Training 3,000 Total Expenditure 2,102,580 Total Financing 2,102,580 Domestic 2,102,580	1408	Lease Rental for Vehicles procured	62,700	
Transfers 16,500 1505 Subscriptions and Contributions Fee 1,000 1506 Property Loan Interest to Public Servants 15,500 Capital Expenditure 20,500 Rehabilitation and Improvement of Capital Assets 2001 Buildings and Structures 5,000 2002 Plant, Machinery and Equipment 1,000 2003 Vehicles 6,000 Acquisition of Capital Assets 5,500 2102 Furniture and Office Equipment 500 2103 Plant, Machinery and Equipment 5,000 Capacity Building 3,000 2401 Staff Training 3,000 Total Expenditure 2,102,580 Total Financing 2,102,580 Domestic 2,102,580		Under Operational Leasing		
1505 Subscriptions and Contributions Fee 1,000 1506 Property Loan Interest to Public 15,500 Servants Capital Expenditure 20,500 Rehabilitation and Improvement of Capital Assets 12,000 2001 Buildings and Structures 5,000 2002 Plant, Machinery and Equipment 1,000 2003 Vehicles 6,000 Acquisition of Capital Assets 5,500 2102 Furniture and Office Equipment 500 2103 Plant, Machinery and Equipment 5,000 Capacity Building 3,000 2401 Staff Training 3,000 Total Expenditure 2,102,580 Total Financing 2,102,580 Domestic 2,102,580	1409	Other		
1506 Property Loan Interest to Public 15,500 Servants 20,500 Rehabilitation and Improvement of 12,000 Capital Assets 2001 Buildings and Structures 5,000 2002 Plant, Machinery and Equipment 1,000 2003 Vehicles 6,000 Acquisition of Capital Assets 5,500 2102 Furniture and Office Equipment 500 2103 Plant, Machinery and Equipment 5,000 Capacity Building 3,000 2401 Staff Training 3,000 Total Expenditure 2,102,580 Total Financing 2,102,580 Domestic 2,102,580			•	
Servants Capital Expenditure 20,500 Rehabilitation and Improvement of Capital Assets 12,000 2001 Buildings and Structures 5,000 2002 Plant, Machinery and Equipment 1,000 2003 Vehicles 6,000 Acquisition of Capital Assets 5,500 2102 Furniture and Office Equipment 500 2103 Plant, Machinery and Equipment 5,000 Capacity Building 3,000 2401 Staff Training 3,000 Total Expenditure 2,102,580 Total Financing 2,102,580 Domestic 2,102,580		-		
Capital Expenditure 20,500 Rehabilitation and Improvement of Capital Assets 12,000 2001 Buildings and Structures 5,000 2002 Plant, Machinery and Equipment 1,000 2003 Vehicles 6,000 Acquisition of Capital Assets 5,500 2102 Furniture and Office Equipment 500 2103 Plant, Machinery and Equipment 5,000 Capacity Building 3,000 2401 Staff Training 3,000 Total Expenditure 2,102,580 Total Financing 2,102,580 Domestic 2,102,580	1506	1 9	15,500	
Rehabilitation and Improvement of Capital Assets 12,000 2001 Buildings and Structures 5,000 2002 Plant, Machinery and Equipment 1,000 2003 Vehicles 6,000 Acquisition of Capital Assets 5,500 2102 Furniture and Office Equipment 500 2103 Plant, Machinery and Equipment 5,000 Capacity Building 3,000 2401 Staff Training 3,000 Total Expenditure 2,102,580 Total Financing 2,102,580 Domestic 2,102,580			20 500	
Capital Assets 2001 Buildings and Structures 5,000 2002 Plant, Machinery and Equipment 1,000 2003 Vehicles 6,000 Acquisition of Capital Assets 5,500 2102 Furniture and Office Equipment 500 2103 Plant, Machinery and Equipment 5,000 Capacity Building 3,000 2401 Staff Training 3,000 Total Expenditure 2,102,580 Total Financing 2,102,580 Domestic 2,102,580		1 1		
2001 Buildings and Structures 5,000 2002 Plant, Machinery and Equipment 1,000 2003 Vehicles 6,000 Acquisition of Capital Assets 5,500 2102 Furniture and Office Equipment 500 2103 Plant, Machinery and Equipment 5,000 Capacity Building 3,000 2401 Staff Training 3,000 Total Expenditure 2,102,580 Total Financing 2,102,580 Domestic 2,102,580			12,000	
2002 Plant, Machinery and Equipment 1,000 2003 Vehicles 6,000 Acquisition of Capital Assets 5,500 2102 Furniture and Office Equipment 500 2103 Plant, Machinery and Equipment 5,000 Capacity Building 3,000 2401 Staff Training 3,000 Total Expenditure 2,102,580 Total Financing 2,102,580 Domestic 2,102,580	2001	-	5.000	
2003 Vehicles 6,000 Acquisition of Capital Assets 5,500 2102 Furniture and Office Equipment 500 2103 Plant, Machinery and Equipment 5,000 Capacity Building 3,000 2401 Staff Training 3,000 Total Expenditure 2,102,580 Total Financing 2,102,580 Domestic 2,102,580		•	,	
Acquisition of Capital Assets 5,500 2102 Furniture and Office Equipment 500 2103 Plant, Machinery and Equipment 5,000 Capacity Building 3,000 2401 Staff Training 3,000 Total Expenditure 2,102,580 Total Financing 2,102,580 Domestic 2,102,580				
2102 Furniture and Office Equipment 500 2103 Plant, Machinery and Equipment 5,000 Capacity Building 3,000 2401 Staff Training 3,000 Total Expenditure 2,102,580 Total Financing 2,102,580 Domestic 2,102,580	•			
2103 Plant, Machinery and Equipment 5,000 Capacity Building 3,000 2401 Staff Training 3,000 Total Expenditure 2,102,580 Total Financing 2,102,580 Domestic 2,102,580	2102	-		
Capacity Building 3,000 2401 Staff Training 3,000 Total Expenditure 2,102,580 Total Financing 2,102,580 Domestic 2,102,580	2103	* *	5,000	
2401 Staff Training 3,000 Total Expenditure 2,102,580 Total Financing 2,102,580 Domestic 2,102,580				
Total Expenditure 2,102,580 Total Financing 2,102,580 Domestic 2,102,580	2401	1 , 0		
Total Financing 2,102,580 Domestic 2,102,580		0		
Domestic 2,102,580	Total Finar	•		
		· ·		
Domestic Funds 2,100,700	-	mestic Funds	2,100,700	
21 Special Law 1,880			1,880	

Head 022 - Office of the Parliamentary Commissioner for Administration Summary

	Rs '000
Description	2022
	Revised
	Estimate
Recurrent Expenditure	28,650
Personal Emoluments	15,420
Salaries and Wages	10,620
Overtime and Holiday Payments	300
Other Allowances	4,500
Travelling Expenses	400
Domestic	100
Foreign	300
Supplies	1,340
Stationery and Office Requisites	500
Fuel	700
Diets and Uniforms	140
Maintenance Expenditure	720
Vehicles	600
Plant and Machinery	100
Buildings and Structures	20
Services	10,370
Transport	20
Postal and Communication	500
Electricity and Water	1,500
Rents and Local Taxes	8,000
Other	350
Transfers	400
Subscriptions and Contributions Fee	200
Property Loan Interest to Public Servants	200
Capital Expenditure	
Acquisition of Capital Assets	100
Furniture and Office Equipment	100
Capacity Building	100
Staff Training	100
Total Expenditure	28,850
Total Financing	28,850
Domestic	28,850

Employment Profile

Category	Approved	Actual
Senior Level	01	01
Tertiary Level	04	02
Secondary Level	17	13
Primary Level	09	05
Other (Casual/Temporary/Contract etc.)	01	01
Total	32	22

HEAD - 022 Office of the Parliamentary Commissioner for Administration 1 - Operational Activities

		Rs '000
ъ.	ਊ Category/Object/Item Description	2022
rojec t	<u>y</u>	Revised
Sub Project Object Item	Category/Object/Item Description	Estimate
0 O I	Recurrent Expenditure	28,650
	Personal Emoluments	15,420
1001	Salaries and Wages	10,620
		9,000
	21	1,620
1002	Overtime and Holiday Payments	300
1003	Other Allowances	4,500
	Travelling Expenses	400
1101	Domestic	100
1102	Foreign	300
	Supplies	1,340
1201	Stationery and Office Requisites	500
1202	Fuel	700
1203	Diets and Uniforms	140
	Maintenance Expenditure	720
1301	Vehicles	600
1302	Plant and Machinery	100
1303	Buildings and Structures	20
	Services	10,370
1401	Transport	20
1402	Postal and Communication	500
1403	Electricity and Water	1,500
1404	Rents and Local Taxes	8,000
1409	Other	350
	Transfers	400
1505	Subscriptions and Contributions Fee	200
1506	Property Loan Interest to Public	200
	Servants	
	Capital Expenditure	200
2102	Acquisition of Capital Assets	100
2102	Furniture and Office Equipment	100
2404	Capacity Building	100
2401	Staff Training	100
	Total Expenditure	28,850
Total Finan	•	28,850
	nestic	28,850
	nestic Funds	27,230
21 Spec	ial Law	1,620

Head 025 - Delimitation Commission Summary

	Rs '000
Description	2022
	Revised
	Estimate
Recurrent Expenditure	14,810
Personal Emoluments	9,890
Salaries and Wages	7,500
Overtime and Holiday Payments	150
Other Allowances	2,240
Travelling Expenses	50
Domestic	50
Supplies	1,940
Stationery and Office Requisites	280
Fuel	1,650
Diets and Uniforms	10
Maintenance Expenditure	880
Vehicles	800
Plant and Machinery	80
Services	2,050
Transport	1,000
Postal and Communication	500
Electricity and Water	250
Other	300
Capital Expenditure	75
Acquisition of Capital Assets	25
Plant, Machinery and Equipment	25
Capacity Building	50
Staff Training	50
Total Expenditure	14,885
Total Financing	14,885
Domestic	14,885

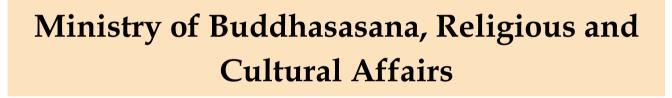
Employment Profile

Category	Approved	Actual
Senior Level	02	08
Tertiary Level	02	01
Secondary Level	07	02
Primary Level	04	04
Other (Casual/Temporary/Contract etc.)	-	-
Total	15	15

HEAD - 025 Delimitation Commission

1 - Operational Activities

		Rs '000
c c	Category/Object/Item Description	2022
rojer t		Revised
Sub Project Object Item		Estimate
SOH	Recurrent Expenditure	14,810
	Personal Emoluments	9,890
1001	Salaries and Wages	7,500
1002	Overtime and Holiday Payments	150
1003	Other Allowances	2,240
	Travelling Expenses	50
1101	Domestic	50
	Supplies	1,940
1201	Stationery and Office Requisites	280
1202	Fuel	1,650
1203	Diets and Uniforms	10
	Maintenance Expenditure	880
1301	Vehicles	800
1302	Plant and Machinery	80
	Services	2,050
1401	Transport	1,000
1402	Postal and Communication	500
1403	Electricity and Water	250
1409	Other	300
	Capital Expenditure	75
	Acquisition of Capital Assets	25
2103	Plant, Machinery and Equipment	25
	Capacity Building	50
2401	Staff Training	50
	Total Expenditure	14,885
Total Financ	O	14,885
Dom		14,885
11 Dom	estic Funds	14,885



REVISED ESTIMATES 2022

Ministry of Buddhasasana, Religious and Cultural Affairs

Key Functions

Formulation, implementation, monitoring and evaluation of national policies, programmes and projects; in relation to subject of Buddhasasana, Hindu, Christian, and Muslim Religious and Cultural Affairs and the subjects of the departments, statutory institutions

Assure and protect all the rights to practice all religions including Buddhism and take action against religious extremism

Facilitates to Dhamma School education

Conservation and Development of sacred areas

Development of places of religious worship in remote areas

Creation of a digital archaeological encyclopedia for all religions

Systematic management and preservation of state records

Administration of the Central Cultural Fund, and taking action to conduct a study for its restructuring

Adoption of necessary measures for the advancement of all aspects in the national culture of Sri Lanka, conservation and promotion of historical, archeological, cultural heritages modern & traditional cultural creations and to incentivize artistes

Maintenance of cultural relations with foreign countries

Extending necessary cooperation for tourism promotion programmes that showcase the pride of cultural and national heritage in a manner that protects cultural and archeological heritages

Identifying trends in the employment of cultural contribution in building inter-ethnic cooperation and taking necessary measures to implement them

Introduction of a mechanism for payment of royalties in line with international conventions

Departments

Department of Buddhist Affairs

Department of Hindu Religious and Cultural Affairs

Department of Christian Religious Affairs

Department of Muslim Religious and Cultural Affairs

Department of National Museums

Department of National Archives

Department of Public Trustee

Department of Cultural Affairs

Department of Archaeology

Statutory Boards /State Owned Enterprises

S W R D Bandaranaike National Memorial Foundation

J.R. Jayewardene Centre

Central Cultural Fund

Buddha Sasana Fund

Buddhist Renaissance Fund

Tower Hall Theatre Foundation

National Art Council

Gramodaya Folk Arts Centre

Galle Heritage Foundation

Mahinda Rajapaksa National Tele Cinema Park

National Performing Arts Theatre (NelumPokuna)

"Ape Gama"

Ministry of Buddha Sasana, Religious and Cultural Affairs Summary

Rs '000

Description	2022
Description	Estimate
	Estimate
Recurrent Expenditure	5,712,000
Personal Emoluments	3,578,040
Salaries and Wages	2,302,950
Overtime and Holiday Payments	124,830
Other Allowances	1,150,260
Travelling Expenses	92,265
Domestic	81,770
Foreign	10,495
Supplies	170,585
Stationery and Office Requisites	44,000
Fuel	113,265
Diets and Uniforms	6,620
Medical Supplies	-
Other	6,700
Maintenance Expenditure	90,125
Vehicles	56,175
Plant and Machinery	16,150
Buildings and Structures	17,800
Services	768,775
Transport	23,386
Postal and Communication	31,430
Electricity and Water	92,500
Rents and Local Taxes	155,450
Interest Payment for Leased	
Vehicles	1,200
Lease Rental for Vehicles procured	8,240
Under Operational Leasing	0,240
Other	456,569
Transfers	1,011,710
Welfare Programmes	666,200
Public Institutions (Personal	68,700
Emoluments)	00,700
Subscriptions and Contributions Fee	20,600
Property Loan Interest to Public Servants	29,710
Other	174,500
Public Institutions (Other	174,500
Operational Expenditure)	52,000
Other Recurrent Expenditure	500
Losses and Write Off	200
Implementation of the Official	
Languages Policy	300
Capital Expenditure	1,165,600
Rehabilitation and Improvement of	
Capital Assets	238,650
Buildings and Structures	208,150
Plant, Machinery and Equipment	8,000
Vehicles	22,500

	KS 000
Description	2022
	Estimate
Acquisition of Capital Assets	425,400
Furniture and Office Equipment	78,785
Plant, Machinery and Equipment	79,415
Buildings and Structures	255,300
Land and Land Improvements	7,500
Software Development	800
Capital Payment for Leased	2.600
Vehicles	3,600
Capital Transfers	276,350
Public Institutions	44,000
Development Assistance	23,500
Capital Grants to Non-Public	208,850
Institution	200,030
Capacity Building	9,500
Staff Training	9,500
Other Capital Expenditure	215,700
Infrastructure Development	70,000
Research and Development	800
Other	144,900
Total Expenditure	6,877,600
Total Financing	6,877,600
Domestic	6,868,000
Foreign	9,600

Ministry of Buddha Sasana, Religious and Cultural Affairs Programme Summary

	- g	Rs '000
	Description	2022
Head No.		Estimates
101 -	Minister of Buddhasasana, Religious and Cultural Affairs	
	Operational Activities	588,950
	Recurrent Expenditure	512,000
	Capital Expenditure	76,950
	Development Activities	1,362,150
	Recurrent Expenditure	913,000
	Capital Expenditure	449,150
	Total Expenditure	1,951,100
	Recurrent Expenditure	1,425,000
	Capital Expenditure	526,100
201 -	Department of Buddhist Affairs	
	Operational Activities	101,000
	Recurrent Expenditure	92,000
	Capital Expenditure	9,000
	Development Activities	1,175,500
	Recurrent Expenditure	1,125,000
	Capital Expenditure	50,500
	Total Expenditure	1,276,500
	Recurrent Expenditure	1,217,000
	Capital Expenditure	59,500
202 -	Department of Muslim Religious and	
	Cultural Affairs	
	Development Activities	153,000
	Recurrent Expenditure	137,000
	Capital Expenditure	16,000
	Total Expenditure	153,000
203 -	Department of Christian Religious Affairs	
	Development Activities	183,000
	Recurrent Expenditure	171,000
	Capital Expenditure	12,000
	Total Expenditure	183,000
204 -	Department of Hindu Religious and Cultural Affairs	
	Development Activities	247,000
	Recurrent Expenditure	212,000
	Capital Expenditure	35,000
	Total Expenditure	247,000
205 -	Department of Public Trustee	, , , ,
	Operational Activities	76,000
	Recurrent Expenditure	73,000
	Capital Expenditure	3,000
	Total Expenditure	76,000
	TOMI ENPERMINIC	70,000

	Rs '000
Description	2022
No.	Estimates
206 - Department of Cultural Affairs	
Operational Activities	156,100
Recurrent Expenditure	150,600
Capital Expenditure	5,500
Development Activities	718,900
Recurrent Expenditure	609,400
Capital Expenditure	109,500
Total Expenditure	875,000
Recurrent Expenditure	760,000
Capital Expenditure	115,000
207 - Department of Archaeology	
Operational Activities	298,900
Recurrent Expenditure	292,900
Capital Expenditure	6,000
Development Activities	1,089,100
Recurrent Expenditure	981,100
Capital Expenditure	108,000
Total Expenditure	1,388,000
Recurrent Expenditure	1,274,000
Capital Expenditure	114,000
208 - Department of National Museums	
Operational Activities	69,400
Recurrent Expenditure	55,400
Capital Expenditure	14,000
Development Activities	377,600
Recurrent Expenditure	219,600
Capital Expenditure	158,000
Total Expenditure	447,000
Recurrent Expenditure	275,000
Capital Expenditure	172,000
209 - Department of National Archives	
Operational Activities	100,500
Recurrent Expenditure	93,500
Capital Expenditure	7,000
Development Activities	180,500
Recurrent Expenditure	74,500
Capital Expenditure	106,000
Total Expenditure	281,000
Recurrent Expenditure	168,000
Capital Expenditure	113,000
Grand Total	6,877,600
Total Recurrent	5,712,000
Total Capital	1,165,600

Head 101 - Minister of Buddhasasana, Religious and Cultural Affairs Summary

	Rs '000
Description	2022
	Estimate
Recurrent Expenditure	1,425,000
Personal Emoluments	853,630
Salaries and Wages	538,450
Overtime and Holiday Payments	41,720
Other Allowances	273,460
Travelling Expenses	14,765
Domestic	12,220
Foreign	2,545
Supplies	58,940
Stationery and Office Requisites	15,100
Fuel	41,790
Diets and Uniforms	1,950
Other	100
Maintenance Expenditure	25,400
Vehicles	19,600
Plant and Machinery	3,450
Buildings and Structures	2,350
Services	301,255
Transport	14,750
Postal and Communication	7,830
Electricity and Water	20,800
Rents and Local Taxes	92,100
Lease Rental for Vehicles procured Under Operational Leasing	440
Other	165,335
Transfers	170,910
Welfare Programmes	2,000
Public Institutions (Personal Emoluments)	68,700
Subscriptions and Contributions Fee	20,000
Property Loan Interest to Public Servants	5,210
Other	23,000
Public Institutions (Other Operational Expenditure)	52,000
Other Recurrent Expenditure	100
Implementation of the Official	100
Languages Policy	100
Capital Expenditure	526,100
Rehabilitation and Improvement of Capital Assets	87,550
Buildings and Structures	73,000
Plant, Machinery and Equipment	1,800
Vehicles	12,750
Acquisition of Capital Assets	183,000
Furniture and Office Equipment	8,000
Plant, Machinery and Equipment	10,000
Buildings and Structures	165,000
Capital Transfers	222,500
Public Institutions	44,000
Development Assistance	23,500
Capital Grants to Non-Public Institution	155,000
Capacity Building	2,200
Staff Training	2,200

	Rs '000
Description	2022
	Estimate
Other Capital Expenditure	30,850
Infrastructure Development	1,500
Research and Development	800
Other	28,550
Total Expenditure	1,951,100
Total Financing	1,951,100
Domestic	1,949,100
Foreign	2,000

Employment Profile As at 31.05.2022

Category	Approved	Actual
Senior Level	55	38
Tertiary Level	17	6
Secondary Level	812	732
Primary Level	630	561
Other (Casual/Temporary/Contract etc.)	3	0
Total	1,517	1,337

Salaries and Allowances for Revised Estimates 2022 are based on actual cadre as at 31.05.2022.

01 - Minister's office

		Rs '000
Ħ	© Category/Object/Item Description	2022
rojec t	<u>ଞ</u>	Revised
Sub Project Object Item	Category/Object/Item Description	Estimate
S	Recurrent Expenditure	34,400
	Personal Emoluments	16,700
1001	Salaries and Wages	8,500
1002	Overtime and Holiday Payments	3,000
1003	Other Allowances	5,200
	Travelling Expenses	1,000
1101	Domestic	500
1102	Foreign	500
	Supplies	8,000
1201	Stationery and Office Requisites	700
1202	Fuel	7,200
1203	Diets and Uniforms	100
	Maintenance Expenditure	2,900
1301	Vehicles	2,000
1302	Plant and Machinery	500
1303	Buildings and Structures	400
	Services	5,800
1401	Transport	4,000
1402	Postal and Communication	600
1403	Electricity and Water	200
1409	Other	1,000
	Capital Expenditure	3,500
	Rehabilitation and Improvement of Capital Assets	2,100
2002	Plant, Machinery and Equipment	100
2003	Vehicles	2,000
_	Acquisition of Capital Assets	1,400
2102	Furniture and Office Equipment	400
2103	Plant, Machinery and Equipment	1,000
	Total Expenditure	37,900
Total Finan	ncing	37,900
	nestic	37,900
11 Don	nestic Funds	37,900

02 - Administration and Establishment Services

		Rs '000
+	ਲ੍ਹੇ Category/Object/Item Description	2022
Sub Project Object Item	Category/Object/Item Description	Revised
Sub Pr Object Item	name	Estimate
S O ±	Recurrent Expenditure	153,600
	Personal Emoluments	112,900
1001	Salaries and Wages	72,000
1002	Overtime and Holiday Payments	6,000
1003	Other Allowances	34,900
	Travelling Expenses	2,500
1101	Domestic	2,000
1102	Foreign	500
-	Supplies	12,450
1201	Stationery and Office Requisites	2,750
1202	Fuel	9,500
1203	Diets and Uniforms	200
	Maintenance Expenditure	8,500
1301	Vehicles	7,000
1302	Plant and Machinery	750
1303	Buildings and Structures	750
	Services	16,800
1401	Transport	4,400
1402	Postal and Communication	2,500
1403	Electricity and Water	9,000
1404	Rents and Local Taxes	900
	Transfers	450
1506	Property Loan Interest to Public Servants	450
	Capital Expenditure	62,200
	Rehabilitation and Improvement of	8,800
	Capital Assets	
2001	Buildings and Structures	2,000
2002	Plant, Machinery and Equipment	800
2003	Vehicles	6,000
	Acquisition of Capital Assets	3,000
2102	Furniture and Office Equipment	2,000
2103	Plant, Machinery and Equipment	1,000
	Capacity Building	400
2401	Staff Training	400
001	Establishment of the Ministry in New Premises	50,000
2001	Buildings and Structures	50,000
	Total Expenditure	215,800
Total Finar	cing	215,800
Dor	nestic	215,800
11 Don	nestic Funds	215,800

03 - Administration & Establishment Services (Cultural Affairs)

		Rs '000
#	ਰੂ Category/Object/Item Description	2022
rojec :t	o g	Estimate
Sub Project Object Item	Category/Object/Item Description	
0 0 1	Recurrent Expenditure	146,000
	Personal Emoluments	65,300
1001	Salaries and Wages	40,800
1002	Overtime and Holiday Payments	7,000
1003	Other Allowances	17,500
	Travelling Expenses	1,700
1101	Domestic	1,500
1102	Foreign	200
	Supplies	11,900
1201	Stationery and Office Requisites	3,500
1202	Fuel	8,300
1203	Diets and Uniforms	100
	Maintenance Expenditure	6,200
1301	Vehicles	5,000
1302	Plant and Machinery	1,000
1303	Buildings and Structures	200
	Services	60,440
1401	Transport	2,500
1402	Postal and Communication	2,900
1403	Electricity and Water	1,600
1404	Rents and Local Taxes	48,000
1408	Lease Rental for Vehicles procured	440
	Under Operational Leasing	
1409	Other	5,000
	Transfers	460
1506	Property Loan Interest to Public	460
	Servants	
	Capital Expenditure	5,600
	Rehabilitation and Improvement of Capital Assets	2,700
2002	Plant, Machinery and Equipment	200
2003	Vehicles	2,500
	Acquisition of Capital Assets	2,500
2102	Furniture and Office Equipment	500
2103	Plant, Machinery and Equipment	2,000
	Capacity Building	400
2401	Staff Training	400
	Total Expenditure	151,600
Total Fina		151,600
	mestic	151,600
-	mestic Funds	151,600

07 - Former State Ministry - 401-1-01

ੁ Category/Object/Item Description	
category/Object/Item Description	2022
roje C	Revised
Category/Object/Item Description Figure 2	Estimate
Recurrent Expenditure	8,500
Personal Emoluments	4,930
1001 Salaries and Wages	3,150
1002 Overtime and Holiday Payments	720
1003 Other Allowances	1,060
Travelling Expenses	265
1101 Domestic	220
1102 Foreign	45
Supplies	1,890
1201 Stationery and Office Requisites	100
1202 Fuel	1,790
Maintenance Expenditure	1,100
1301 Vehicles	1,100
Services	315
1401 Transport	150
1402 Postal and Communication	130
1409 Other	35
Capital Expenditure	150
Rehabilitation and Improvement of	50
Capital Assets	
2003 Vehicles	50
Acquisition of Capital Assets	100
2102 Furniture and Office Equipment	100
Total Expenditure	8,650
Total Financing	8,650
Domestic	8,650
11 Domestic Funds	8,650

08 - Former State Ministry - 401-1-02

		Rs '000
Ħ	ਉ Category/Object/Item Description	2022
roje t	9	Revised
Sub Project Object Item	Category/Object/Item Description	Estimate
	Recurrent Expenditure	169,500
	Personal Emoluments	86,500
1001	Salaries and Wages	44,000
1002	Overtime and Holiday Payments	15,000
1003	Other Allowances	27,500
	Travelling Expenses	3,000
1101	Domestic	2,000
1102	Foreign	1,000
	Supplies	12,200
1201	Stationery and Office Requisites	4,250
1202	Fuel	7,800
1203	Diets and Uniforms	50
1205	Other	100
	Maintenance Expenditure	3,500
1301	Vehicles	1,500
1302	Plant and Machinery	1,000
1303	Buildings and Structures	1,000
-	Services	63,600
1401	Transport	3,600
1402	Postal and Communication	1,500
1403	Electricity and Water	3,000
1404	Rents and Local Taxes	43,000
1409	Other	12,500
	Transfers	600
1506	Property Loan Interest to Public	600
	Servants	
	Other Recurrent Expenditure	100
1703	Implementation of the Official	100
	Languages Policy	
	Capital Expenditure	5,500
	Rehabilitation and Improvement of Capital Assets	1,700
2001	Buildings and Structures	500
2002	Plant, Machinery and Equipment	500
2003	Vehicles	700
	Acquisition of Capital Assets	3,000
2102	Furniture and Office Equipment	2,000
2103	Plant, Machinery and Equipment	1,000
	Capacity Building	800
2401	Staff Training	800
2101	Total Expenditure	175,000
Total Eiro		175,000
Total Fina	omestic	175,000
•	omestic Funds	175,000
	moone i unu	1. 5,000

HEAD - 101 Minister of Buddhasasana, Religious and Cultural Affairs 2 - Development Activities

05 - Socio Cultural Integration

	Cotonomy/Ohiost/Hom Documention	Rs '000 2022
ect	Category/Object/Item Description	
Sub Project Object Item	Category/Object/Item Description	Revised
Sub Pro Object Item	Fina	Estimate
	Recurrent Expenditure	708,900
	Personal Emoluments	567,300
1001	Salaries and Wages	370,000
1002	Overtime and Holiday Payments	10,000
1003	Other Allowances	187,300
	Travelling Expenses	6,300
1101	Domestic	6,000
1102	Foreign	300
-	Supplies	12,500
1201	Stationery and Office Requisites	3,800
1202	Fuel	7,200
1203	Diets and Uniforms	1,500
-	Maintenance Expenditure	3,200
1301	Vehicles	3,000
1302	Plant and Machinery	200
-	Services	12,900
1401	Transport	100
1402	Postal and Communication	200
1403	Electricity and Water	7,000
1404	Rents and Local Taxes	200
1409	Other	5,400
	Transfers	23,700
1505	Subscriptions and Contributions Fee	20,000
1506	Property Loan Interest to Public	3,700
	Servants	
006	Special Events and Socio Cultural	10,000
	Integration	
1508	Other	10,000
008	Public Service Literary Competition	3,000
1409	Other	3,000
009	Training Programmer of Cultural	60,000
	Centers	
1409	Other	60,000
027	Foreign Liaison	10,000
1409	Other	10,000
	Capital Expenditure	157,300
	Rehabilitation and Improvement of Capital Assets	21,700
2001	Buildings and Structures	20,000
2001	Plant, Machinery and Equipment	20,000
2002	Vehicles	1,500
	Acquisition of Capital Assets	8,000
2102		3,000
2102	Furniture and Office Equipment	5,000
2103	Plant, Machinery and Equipment	3,000
2401	Capacity Building	
-	Staff Training	300
021	Shilpa Gammana Programme	1,500
2506	Infrastructure Development	1,500

de	Category/Object/Item Description	Rs '000 2022
Sub Project Object Item Finance Code		Revised Estimate
023	Construction of Thirteen Cultural	40,000
	Centers	
2104	Buildings and Structures	40,000
029	Research Activities on Indigenous	800
	Knowledge & Cultural Values	
2507	Research and Development	800
031	Heritage Conservation & Promotion of Initiatives	10,000
2509	Other	10,000
037	Construction of Amaradewa Asapuwa	75,000
2104	Buildings and Structures	75,000
	Total Expenditure	866,200
Total Financing		866,200
Dome	estic	866,200
11 Dome	estic Funds	866,200

HEAD - 101 Minister of Buddhasasana, Religious and Cultural Affairs 2 - Development Activities

06 - Upliftment of Religious Activities

		Rs '000
#	ਲੂੰ Category/Object/Item Description	2022
Sub Project Object	မီ Category/Object/Item Description	Revised
Sub Pr Object	Finan	Estimate
8 0	Recurrent Expenditure	51,300
	Services	51,300
1409	Other	51,300
(National Vesak Festival	10,000
(06 Punyagrama	2,000
(07 Other Services	15,000
(Upliftment of Religious Activities	19,300
(09 Commemoration of "Anubudu Mihindu	5,000
	Mahimi"	
001	Capital Expenditure	205,000
001	Sacred Area Development	15,000
2205	Capital Grants to Non-Public Institution	15,000
004	Sri Daladha Maligawa-Cultural	3,000
	Heritage Project (India-GOSL)	
2205	Capital Grants to Non-Public	3,000
	Institution	2.000
	13 17	2,000 1,000
008	Development of under-developed	100,000
	Buddhist Temples	
2205	Capital Grants to Non-Public Institution	100,000
009	Punyagrama Programme (including drug prevention programme)	30,000
2205	Capital Grants to Non-Public	30,000
	Institution	
012	Bhikku Training and Religious Co- existence	7,000
2205	Capital Grants to Non-Public	7,000
	Institution	
021	Construction of Damma School	50,000
	Builing of St.Sebastion's church,	
	Katuwapitiya	
2104	2 differences	50,000
	Total Expenditure	256,300
Total Fi	<u> </u>	256,300
	Domestic Domestic Funds	254,300 253,300
_	Foreign Finance Associated Costs	1,000
	Foreign	2,000
	Foreign Grants	2,000
	oreign oranio	2,000

HEAD - 101 Minister of Buddhasasana, Religious and Cultural Affairs 2 - Development Activities

09 - Former State Ministry - 401-2-03

			Rs '000
せ		ਰੂ Category/Object/Item Description	2022
Proje	ct) DC	Revised
Sub Project	Object Item	Category/Object/Item Description	Estimate
		Recurrent Expenditure	152,800
001		Protection of Kandyan Heritage	10,000
	1409	Other	10,000
002		Accident and Medical Insurance	2,000
	1501	Scheme for Artist	2 000
	1501	Welfare Programmes	2,000
004		Galle Heritage Foundation	12,000
	1503	Public Institutions (Personal Emoluments)	9,000
	1509	Public Institutions (Other Operational	3,000
		Expenditure)	0,000
005		Maintenance of Dambana Jana Uruma	1,500
		Center	
	1409	Other	1,500
006		Towerhall Theater Foundation	64,200
	1503	Public Institutions (Personal	54,200
	1500	Emoluments)	10.000
	1509	Public Institutions (Other Operational Expenditure)	10,000
007		Royal Asiatic Society	1,000
007	1508	Other	1,000
008		Folk Art Center	12,000
000	1508	Other	12,000
009		Sri Lanka Art Councils	14,500
	1503	Public Institutions (Personal	5,500
		Emoluments)	
	1509	Public Institutions (Other Operational	9,000
		Expenditure)	
010		Ranminithenna Tele - Cinema Village	30,000
	1509	Public Institutions (Other Operational	30,000
020		Expenditure)	5,500
020		Preserving a Community with a Special identity / Native People	3,300
	1409	Other	5,500
021		Daye Urumaya Daruwantai -	100
		Implement Programme to improve the	
		Artistic taste for Children	400
	1409	Other	100
001		Capital Expenditure	86,850
001	2202	Protection of Kandyan Heritage Development Assistance	5,500 5,500
004		Galle Heritage Foundation	18,000
001	2202	Development Assistance	18,000
006		Towerhall Theater Foundation	20,000
550	2201	Public Institutions	20,000
008		Folk Art Center	4,000
200	2509	Other	4,000
009		Sri Lanka Art Councils	3,000
	2509	Other	3,000
010		Ranminithenna Tele - Cinema Village	24,000
	2201	Public Institutions	24,000

		Rs '000
t de	Category/Object/Item Description	2022
rojec		Revised
Sub Project Object Item		Estimate
3, 9	Liurmaria Damiriranta:	300
2 u y v	e Urumaya Daruwantai reness Programme	300
	Training	300
012 Prese	ervation of Native Habits	500
2001 Build	dings and Structures	500
015 Intro	oduce Digital Technology for the	4,000
Pron	notion of National Heritage	
2509 Othe	r	4,000
016 Estal	blish a Research and Preservation	250
unit	for National Heritage	
2509 Othe	er	250
	l Art Villages - Create programme	100
	rt Villages Associated with	
	ous Artists	100
2509 Othe	r	100
	blish and Update a Database of	6,500
Artis	···	
2509 Othe		6,500
	oduce a System Mechanism in	700
	ordance with Recognized	
	rnational Conventions to pay	
	lly Based Royalties	700
	Total Expenditure	239,650
Total Financing		239,650
Domestic		239,650
11 Domestic F	unds	239,650

Head 201 - Department of Buddhist Affairs Summary

	Rs '000
Description	2022
*	Revised
	Estimate
Recurrent Expenditure	1,217,000
Personal Emoluments	512,400
Salaries and Wages	343,000
Overtime and Holiday Payments	23,000
Other Allowances	146,400
Travelling Expenses	33,300
Domestic	33,000
Foreign	300
Supplies	17,500
Stationery and Office Requisites	3,900
Fuel	13,500
Diets and Uniforms	100
Maintenance Expenditure	8,300
Vehicles	5,700
Plant and Machinery	1,300
Buildings and Structures	1,300
Services	67,800
Transport	2,400
Postal and Communication	3,300
Electricity and Water	1,300
Interest Payment for Leased Vehicles	1,200
Other	59,600
Transfers	577,700
Welfare Programmes	520,000
Property Loan Interest to Public Servants	7,700
Other	50,000
Capital Expenditure	59,500
Rehabilitation and Improvement of Capital	
Assets	3,400
Buildings and Structures	1,500
Plant, Machinery and Equipment	400
Vehicles	1,500
Acquisition of Capital Assets	11,600
Furniture and Office Equipment	1,000
Plant, Machinery and Equipment	500
Buildings and Structures	6,500
Capital Payment for Leased Vehicles	3,600
Capital Transfers	44,000
Capital Grants to Non-Public Institution	44,000
Capacity Building	500
Staff Training	500
Total Expenditure	1,276,500
Total Financing	1,276,500
Domestic	1,276,500
Domestic	1,270,500

Employment Profile

Category	Approved	Actual
Senior Level	17	15
Tertiary Level	1	1
Secondary Level	804	710
Primary Level	41	32
Other (Casual/Temporary/Contract etc.)	3	2
Total	866	760

HEAD - 201 Department of Buddhist Affairs

1 - Operational Activities

01 - General Administration

		Rs '000
#	ਲੋ Category/Object/Item Description	2022
rojec t	8 8	Revised
Sub Project Object Item	Category/Object/Item Description	Estimate
S	Recurrent Expenditure	92,000
	Personal Emoluments	61,400
1001	Salaries and Wages	36,000
1002	Overtime and Holiday Payments	8,000
1003	Other Allowances	17,400
	Travelling Expenses	3,300
1101	Domestic	3,000
1102	Foreign	300
	Supplies	11,100
1201	Stationery and Office Requisites	2,000
1202	Fuel	9,000
1203	Diets and Uniforms	100
	Maintenance Expenditure	6,800
1301	Vehicles	4,500
1302	Plant and Machinery	1,000
1303	Buildings and Structures	1,300
	Services	8,700
1401	Transport	1,800
1402	Postal and Communication	2,500
1403	Electricity and Water	800
1406	Interest Payment for Leased Vehicles	1,200
1409	Other	2,400
	Transfers	700
1506	Property Loan Interest to Public	700
	Servants	
	Capital Expenditure	9,000
	Rehabilitation and Improvement of Capital Assets	3,400
2001	Buildings and Structures	1,500
2002	Plant, Machinery and Equipment	400
2003	Vehicles	1,500
	Acquisition of Capital Assets	5,100
2102	Furniture and Office Equipment	1,000
2103	Plant, Machinery and Equipment	500
2108	Capital Payment for Leased Vehicles	3,600
	Capacity Building	500
2401	Staff Training	500
	Total Expenditure	101,000
Total Fina	•	101,000
	mestic	101,000
11 Doi	mestic Funds	101,000

HEAD - 201 Department of Buddhist Affairs

2 - Development Activities

02 - Upliftment of Buddhist Religious Activities

		Rs '000
t :	Category/Object/Item Description	2022
rojec		Revised
Sub Project Object Item		Estimate
5 0 1	Recurrent Expenditure	1,125,000
-	Personal Emoluments	451,000
1001	Salaries and Wages	307,000
1002	Overtime and Holiday Payments	15,000
1003	Other Allowances	129,000
	Travelling Expenses	30,000
1101	Domestic	30,000
	Supplies	6,400
1201	Stationery and Office Requisites	1,900
1202	Fuel	4,500
	Maintenance Expenditure	1,500
1301	Vehicles	1,200
1302	Plant and Machinery	300
	Services	59,100
1401	Transport	600
1402	Postal and Communication	800
1403	Electricity and Water	500
1409	Other	57,200
007	Other Services	20,200
010	For Upasampada Ceremony	2,500
011	Publication of Tripitakaya	3,000
012	Sasanarakshaka Bala Mandala	9,500
013	Dhamma School teacher's certificate examination	3,500
014	Cremations of Buddhist Bikkus	15,000
015	Printing of Buddhist Encyclopaedia	3,500
	Transfers	7,000
1506	Property Loan Interest to Public Servants	7,000
005	Conducting of Dhamma School Examination	22,000
1508	Other	22,000
006	All Island Dhamma School Competition	28,000
1508	Other	28,000
015	Facilitate Dhamma School Teachers	520,000
1501	Welfare Programmes	520,000
	Capital Expenditure	50,500
008	Facilitation of Dhamma Schools	40,700
2205	Capital Grants to Non-Public Institution	40,700
009	Facilitation of Sasanarakshaka Bala Mandala	800
2205	Capital Grants to Non-Public Institution	800
010	Facilitation of Seelamatha Arama	500
2205	Capital Grants to Non-Public Institution	500

		Rs '000
ect	Category/Object/Item Description	2022
rojec		Revised
Sub Project Object Item		Estimate
011	Dhamma School Teacher's Training &	2,000
	Daham Sarasaviya Programme	
2205	Capital Grants to Non-Public	2,000
	Institution	
014	Renovating the Mahanayake	6,500
	Charikaramaya	
2104	Buildings and Structures	6,500
	Total Expenditure	1,175,500
Total Finance	ring	1,175,500
Dom	estic	1,175,500
11 Dom	estic Funds	1,175,500

Head 202 - Department of Muslim Religious and Cultural Affairs Summary

	Rs '000
Description	2022
·	Revised
	Estimate
D. J. W.	40000
Recurrent Expenditure	137,000
Personal Emoluments	71,900
Salaries and Wages	46,500
Overtime and Holiday Payments	1,800
Other Allowances	23,600
Travelling Expenses Domestic	4,200
	2,200
Foreign	2,000
Supplies Challenger and Office Providing	5,550
Stationery and Office Requisites	2,300
Fuel	3,000
Diets and Uniforms	250
Maintenance Expenditure	2,500
Vehicles	1,600
Plant and Machinery	800
Buildings and Structures	100
Services	26,400
Transport	300
Postal and Communication	1,200
Electricity and Water	4,000
Rents and Local Taxes	800
Other	20,100
Transfers	26,050
Welfare Programmes	26,000
Property Loan Interest to Public Servants	50
Other	
Other Recurrent Expenditure	400
Losses and Write Off	200
Implementation of the Official Languages Policy	200
Capital Expenditure	16,000
Rehabilitation and Improvement of Capital	2,000
Assets	·
Buildings and Structures	500
Plant, Machinery and Equipment	500
Vehicles	1,000
Acquisition of Capital Assets	7,100
Furniture and Office Equipment	1,500
Plant, Machinery and Equipment	600
Buildings and Structures	5,000
Capacity Building	900
Staff Training	900
Other Capital Expenditure	6,000
Infrastructure Development	6,000
Total Expenditure	153,000
Total Financing	153,000
Domestic	153,000

Employment Profile

Category	Approved	Actual
Senior Level	9	3
Tertiary Level	2	-
Secondary Level	95	95
Primary Level	17	11
Other (Casual/Temporary/Contract etc.)	-	-
Total	123	109

Salaries and Allowances for Revised Estimates 2022 are based on actual cadre as at 31.05.2022.

HEAD - 202 Department of Muslim Religious and Cultural Affairs 2 - Development Activities

01 - Fostering and Promotion of Muslim Religious and Cultural Affairs

		Rs '000
#	ਲ੍ਹ Category/Object/Item Description	
rojec t	O 8	Revised
Sub Project Object	है Category/Object/Item Description	Estimate
0, 0	Recurrent Expenditure	137,000
	Personal Emoluments	71,900
1001	Salaries and Wages	46,500
1002	Overtime and Holiday Payments	1,800
1003	Other Allowances	23,600
	Travelling Expenses	4,200
1101	Domestic	2,200
1102	Foreign	2,000
	Supplies	5,550
1201	Stationery and Office Requisites	2,300
1202	Fuel	3,000
1203	Diets and Uniforms	250
	Maintenance Expenditure	2,500
1301	Vehicles	1,600
1302	Plant and Machinery	800
1303	Buildings and Structures	100
	Services	26,400
1401	Transport	300
1402	Postal and Communication	1,200
1403	Electricity and Water	4,000
1404	Rents and Local Taxes	800
1409	Other	20,100
(135 Custom Duty & Transpotation of Dates	7,000
(Conducting the annual national examination of Dhamma schools	-
(99 Other	13,100
	Transfers	50
1506	Property Loan Interest to Public Servants	50
	Other Recurrent Expenditure	400
1701	Losses and Write Off	200
1703	Implementation of the Official Languages Policy	200
001	Uniform Allowance for Dhamma School Teachers	-
1501	Welfare Programmes	-
002	Allowance for Dhamma School Teachers	-
1501	Welfare Programmes	-
003	Dhamma School Text Books	-
1501	Welfare Programmes	-
008	Finacial Assistantace for Quran's Madrasas	-
1508	Other	_
010	Facilitate Dhamma School Teachers	26,000
1501	Welfare Programmes	26,000
	<u> </u>	

		Rs '000
t ·	Category/Object/Item Description	
rojec t		Revised
Sub Project Object Item	Category/Object/Item Description	Estimate
0 0 1	Capital Expenditure	16,000
	Rehabilitation and Improvement of	2,000
	Capital Assets	
2001	Buildings and Structures	500
2002	Plant, Machinery and Equipment	500
2003	Vehicles	1,000
	Acquisition of Capital Assets	2,100
2102	Furniture and Office Equipment	1,500
2103	Plant, Machinery and Equipment	600
	Capacity Building	900
2401	Staff Training	900
006	Facilitation for Dhamma Schools	5,000
2104	Buildings and Structures	5,000
007	Contruction of Islamic Cultural	6,000
	Centres & Improvement of Mosque	
2506	Infrastructure Development	6,000
Total Expenditure 153,000		153,000
Total Finan	cing	153,000
Don	nestic	153,000
11 Don	nestic Funds	153,000

Head 203 - Department of Christian Religious Affairs Summary

	Rs '000
Description	2022
1	Revised
	Estimate
Recurrent Expenditure	171,000
Personal Emoluments	34,060
Salaries and Wages	23,000
Overtime and Holiday Payments	660
Other Allowances	10,400
Travelling Expenses	950
Domestic	950
Foreign	-
Supplies	2,670
Stationery and Office Requisites	750
Fuel	1,500
Diets and Uniforms	20
Other	400
Maintenance Expenditure	1,450
Vehicles	1,000
Plant and Machinery	400
Buildings and Structures	50
Services	15,070
Transport	70
Postal and Communication	400
Electricity and Water	250
Rents and Local Taxes	5,250
Other	9,100
Transfers	116,800
Welfare Programmes	82,000
Property Loan Interest to Public Servants	300
Other	34,500
Capital Expenditure	12,000
Rehabilitation and Improvement of Capital	800
Assets Buildings and Structures	50
	50
Plant, Machinery and Equipment Vehicles	150
Acquisition of Capital Assets	600
Furniture and Office Equipment	550
Plant, Machinery and Equipment	50
Capital Transfers	500
Capital Grants to Non-Public Institution	9,850 9,850
Capacity Building	
Staff Training	800
	182 000
Total Expenditure	183,000
Total Financing	183,000
Domestic	183,000

Employment Profile

Category	Approved	Actual
Senior Level	3	2
Tertiary Level	1	1
Secondary Level	50	47
Primary Level	-	-
Other (Casual/Temporary/Contract etc.)	7	5
Total	61	55

Salaries and Allowances for Revised Estimates 2022 are based on actual cadre as at 31.05.2022.

HEAD - 203 Department of Christian Religious Affairs 2 - Development Activities

01 - Development of Christian Religious and Cultural Affairs

		Rs '000
+	Category/Object/Item Description	2022
rojec		Revised
Sub Project Object Item	Category/Object/Item Description	Estimate
S O H	Recurrent Expenditure	171,000
	Personal Emoluments	34,060
1001	Salaries and Wages	23,000
1002	Overtime and Holiday Payments	660
1003	Other Allowances	10,400
	Travelling Expenses	950
1101	Domestic	950
1102	Foreign	-
	Supplies	2,670
1201	Stationery and Office Requisites	750
1202	Fuel	1,500
1203	Diets and Uniforms	20
1205	Other	400
	Maintenance Expenditure	1,450
1301	Vehicles	1,000
1302	Plant and Machinery	400
1303	Buildings and Structures	50
	Services	10,070
1401	Transport	70
1402	Postal and Communication	400
1403	Electricity and Water	250
1404	Rents and Local Taxes	5,250
1409	Other	4,100
	Transfers	14,800
1506	Property Loan Interest to Public	300
	Servants	
1508	Other	14,500
017	Religious Project and Programme	3,000
018	National Religious Function and Activities	11,500
002	Promoting Christian Religious	5,000
1409	Literature Other	5,000
003	Providing Uniforms to Dhamma	3,000
003	School Teachers	-
1501	Welfare Programmes	_
004	Main Church Feasts gazette under	12,000
	pilgrims ordinance	ŕ
1508	Other	12,000
005	Religious & Dhamma Schools Activities	8,000
1508	Other	8,000
013	Assistance to Dhamma School Teachers ("Dehemi Diriya" and Library Allowance)	-
1501	Welfare Programmes	_
017	Facilitate Dhamma School Teachers	82,000
1501	Welfare Programmes	82,000

		Rs '000
ಕ	Category/Object/Item Description	2022
roje	<u>5</u>	Revised
Sub Project Object Item	Category/Object/Item Description	Estimate
S	Capital Expenditure	12,000
	Rehabilitation and Improvement of	800
	Capital Assets	
2001	Buildings and Structures	50
2002	Plant, Machinery and Equipment	150
2003	Vehicles	600
	Acquisition of Capital Assets	550
2102	Furniture and Office Equipment	50
2103	Plant, Machinery and Equipment	500
	Capital Transfers	-
2205	Capital Grants to Non-Public	-
	Institution	
	Capacity Building	800
2401	Staff Training	800
010	Renovation & Rehabilitation of	-
2205	Infrastructure Facilities of Churches	
2205	Capital Grants to Non-Public Institution	-
011	Development of Facilities for	5,000
V11	Pilgrims (Churches under the Pilgrims	2,332
	Ordinance)	
2205	Capital Grants to Non-Public	5,000
	Institution	
015	Improve Infrastructure Facilities at Madhu Church	-
2205	Capital Grants to Non-Public	-
	Institution	
018	Facilitate Christian Religious Places	4,850
	and Churches	
2205	Capital Grants to Non-Public	4,850
	Institution Total Farmon distance	182 000
Total Expenditure 183,000		183,000
Total Finan	estic	183,000
•	estic Funds	183,000
	cone i direc	,,,

Head 204 - Department of Hindu Religious and Cultural Affairs Summary

	Rs '000
Description	2022
	Revised Estimate
Recurrent Expenditure	212,000
Personal Emoluments	102,300
Salaries and Wages	68,000
Overtime and Holiday Payments	2,300
Other Allowances	32,000
Travelling Expenses	3,500
Domestic	2,000
Foreign	1,500
Supplies	4,350
Stationery and Office Requisites	2,000
Fuel	2,300
Diets and Uniforms	50
Maintenance Expenditure	2,200
Vehicles	1,000
Plant and Machinery	1,200
Services	55,200
Transport	1,200
Postal and Communication	1,400
Electricity and Water	2,200
Rents and Local Taxes	7,900
Other	42,500
Transfers	44,450
Welfare Programmes	36,200
Property Loan Interest to Public Servants	250
Other	8,000
Capital Expenditure	35,000
Rehabilitation and Improvement of Capital	
Assets	2,000
Buildings and Structures	1,500
Vehicles	500
Acquisition of Capital Assets	1,500
Furniture and Office Equipment	1,000
Plant, Machinery and Equipment	500
Capacity Building	500
Staff Training	500
Other Capital Expenditure	31,000
Infrastructure Development	31,000
Total Expenditure	247,000
Total Financing	247,000
Domestic	247,000

Employment Profile

Category	Approved	Actual
Senior Level	6	4
Tertiary Level	1	-
Secondary Level	152	136
Primary Level	26	22
Other (Casual/Temporary/Contract etc.)	-	-
Total	185	162

Salaries and Allowances for Revised Estimates 2022 are based on actual cadre as at 31.05.2022.

HEAD - 204 Department of Hindu Religious and Cultural Affairs 2 - Development Activities

01 - Promotion of Hindu Religious and Cultural Affairs

		Rs '000
t	Category/Object/Item Description	2022
rojec t		Revised
Sub Project Object Item Finance Code		Estimate
S O H H	Recurrent Expenditure	212,000
	Personal Emoluments	102,300
1001	Salaries and Wages	68,000
1002	Overtime and Holiday Payments	2,300
1003	Other Allowances	32,000
-	Travelling Expenses	3,500
1101	Domestic	2,000
1102	Foreign	1,500
-	Supplies	4,350
1201	Stationery and Office Requisites	2,000
1202	Fuel	2,300
1203	Diets and Uniforms	50
-	Maintenance Expenditure	2,200
1301	Vehicles	1,000
1302	Plant and Machinery	1,200
-	Services	55,200
1401	Transport	1,200
1402	Postal and Communication	1,400
1403	Electricity and Water	2,200
1404	Rents and Local Taxes	7,900
1409	Other	42,500
104	Improvements of Regional Centers	6,000
105	Development of Hindu Education	26,500
106	Promotion of Hindu Religious and Culture Activities	10,000
	Transfers	8,250
1506	Property Loan Interest to Public	250
	Servants	
1508	Other	8,000
002	Uniforms for Dhamma School Teachers	-
1501	Welfare Programmes	-
004	Dhamma School Teachers' Training Programmes	-
1409	Other	-
008	Allowance to the Dhamma School	-
	Teachers	
1501	Welfare Programmes	_
009	Facilitate Dhamma School Teachers	36,200
1501	Welfare Programmes	36,200
	Capital Expenditure	35,000
	Rehabilitation and Improvement of Capital Assets	2,000
2001	Buildings and Structures	1,500
2003	Vehicles	500
	Acquisition of Capital Assets	1,500
2102	Furniture and Office Equipment	1,000
2103	Plant, Machinery and Equipment	500
	Capacity Building	500
2401	Staff Training	500

	Rs '000
ਦੂ Category/Object/Item Description	2022
rojec Ce C	Revised
Category/Object/Item Description Figure 1	Estimate
005 Renovation, Rehabilitation of	31,000
Infrastructure Facilitice of Hindu	
Temples	
2506 Infrastructure Development	31,000
006 Furniture for Dhamma Schools	-
2102 Furniture and Office Equipment	-
Total Expenditure	247,000
Total Financing	247,000
Domestic	247,000
11 Domestic Funds	247,000

Head 205 - Department of Public Trustee Summary

Rs '000 Description 2022 Revised Estimate **Recurrent Expenditure** 73,000 **Personal Emoluments** 42,950 Salaries and Wages 29,800 Overtime and Holiday Payments 750 Other Allowances 12,400 Travelling Expenses 400 Domestic 400 Foreign Supplies 7,375 Stationery and Office Requisites 1,500 5,775 Diets and Uniforms 100 **Maintenance Expenditure** 2,825 Vehicles 1,825 Plant and Machinery 1,000 Services 19,150 Transport 966 Postal and Communication 1,100 Electricity and Water 1,200 Rents and Local Taxes 11,400 Other 4,484 Transfers 300 Property Loan Interest to Public Servants 300 Capital Expenditure 3,000 Rehabilitation and Improvement of Capital 1,400 Assets **Buildings and Structures** 300 Plant, Machinery and Equipment 500 Vehicles 600 **Acquisition of Capital Assets** 1,100 Furniture and Office Equipment 435 Plant, Machinery and Equipment 665 **Capacity Building** 500 Staff Training 500 **Total Expenditure** 76,000 **Total Financing** 76,000 76,000 Domestic

Employment Profile

Category	Approved	Actual
Senior Level	7	6
Tertiary Level	2	-
Secondary Level	61	45
Primary Level	17	14
Other (Casual/Temporary/Contract etc.)	=	-
Total	87	65

Salaries and Allowances for Revised Estimates 2022 are based on actual cadre as at 31.05.2022.

HEAD - 205 Department of Public Trustee

1 - Operational Activities

01 - General Administration and Establishment Services

		Rs '000
Ħ	ਰੂ Category/Object/Item Description	2022
rojec :t	O	Revised
Sub Project Object Item	Category/Object/Item Description	Estimate
	Recurrent Expenditure	73,000
	Personal Emoluments	42,950
1001	Salaries and Wages	29,800
1002	Overtime and Holiday Payments	750
1003	Other Allowances	12,400
	Travelling Expenses	400
1101	Domestic	400
1102	Foreign	-
	Supplies	7,375
1201	Stationery and Office Requisites	1,500
1202	Fuel	5,775
1203	Diets and Uniforms	100
	Maintenance Expenditure	2,825
1301	Vehicles	1,825
1302	Plant and Machinery	1,000
	Services	19,150
1401	Transport	966
1402	Postal and Communication	1,100
1403	Electricity and Water	1,200
1404	Rents and Local Taxes	11,400
1409	Other	4,484
	Transfers	300
1506	Property Loan Interest to Public	300
	Servants	2.000
	Capital Expenditure	3,000 1,400
	Rehabilitation and Improvement of Capital Assets	1,400
2001	Buildings and Structures	300
2002	Plant, Machinery and Equipment	500
2003	Vehicles	600
	Acquisition of Capital Assets	1,100
2102	Furniture and Office Equipment	435
2103	Plant, Machinery and Equipment	665
	Capacity Building	500
2401	Staff Training	500
	Total Expenditure	76,000
Total Fina		76,000
	mestic	76,000
11 Dor	nestic Funds	76,000

Head 206 - Department of Cultural Affairs Summary

	Rs '000
Description	2022
	Revised
	Estimate
Recurrent Expenditure	760,000
Personal Emoluments	490,100
Salaries and Wages	333,200
Overtime and Holiday Payments	14,300
Other Allowances	142,600
Travelling Expenses	14,500
Domestic	13,500
Foreign	1,000
Supplies	23,600
Stationery and Office Requisites	6,600
Fuel	15,700
Diets and Uniforms	500
Other	800
Maintenance Expenditure	9,600
Vehicles	6,900
Plant and Machinery	1,700
Buildings and Structures	1,000
Services	158,100
Transport	300
Postal and Communication	6,100
Electricity and Water	7,800
Rents and Local Taxes	30,700
Lease Rental for Vehicles procured	6,000
Under Operational Leasing	0,000
Other	107,200
Transfers	64,100
Property Loan Interest to Public Servants	7,100
Other	57,000
Capital Expenditure	115,000
Rehabilitation and Improvement of Capital Assets	31,700
Buildings and Structures	29,200
Plant, Machinery and Equipment	1,500
Vehicles	1,000
Acquisition of Capital Assets	82,400
Furniture and Office Equipment	1,500
Plant, Machinery and Equipment	1,500
Buildings and Structures	78,800
Software Development	600
Capacity Building	900
Staff Training	900
Total Expenditure	875,000
Total Financing 875,000	
Domestic	875,000

Employment Profile

Category	Approved	Actual
Senior Level	28	13
Tertiary Level	4	1
Secondary Level	629	593
Primary Level	192	114
Other (Casual/Temporary/Contract etc.)	84	41
Total	937	762

Salaries and Allowances for Revised Estimates 2022 are based on actual cadre as at 31.05.2022.

HEAD - 206 Department of Cultural Affairs

1 - Operational Activities

01 - General Administration

		Rs '000
#:	ਰੂ Category/Object/Item Description	2022
Sub Project Object Item	Category/Object/Item Description	Revised
Sub Pr Object Item	inan	Estimate
S C S	Recurrent Expenditure	150,600
	Personal Emoluments	80,200
1001	Salaries and Wages	49,000
1002	Overtime and Holiday Payments	8,200
1003	Other Allowances	23,000
	Travelling Expenses	3,000
1101	Domestic	2,500
1102	Foreign	500
	Supplies	11,100
1201	Stationery and Office Requisites	1,900
1202	Fuel	8,100
1203	Diets and Uniforms	500
1205	Other	600
	Maintenance Expenditure	4,100
1301	Vehicles	3,500
1302	Plant and Machinery	600
	Services	51,500
1401	Transport	300
1402	Postal and Communication	3,200
1404	Rents and Local Taxes	28,000
1408	Lease Rental for Vehicles procured	6,000
1400	Under Operational Leasing	14 000
1409	Other	14,000
1506	Transfers	700
1506	Property Loan Interest to Public Servants	700
	Capital Expenditure	5,500
	Rehabilitation and Improvement of	3,000
	Capital Assets	
2001	Buildings and Structures	1,000
2002	Plant, Machinery and Equipment	1,000
2003	Vehicles	1,000
	Acquisition of Capital Assets	2,100
2102	Furniture and Office Equipment	500
2103	Plant, Machinery and Equipment	1,000
2106	Software Development	600
	Capacity Building	400
2401	Staff Training	400
	Total Expenditure	156,100
Total Finar	8	156,100
	nestic	156,100
11 Dor	mestic Funds	156,100

HEAD - 206 Department of Cultural Affairs

2 - Development Activities

02 - Publication and Literary Activities

		Rs '000
+	ਰੂ Category/Object/Item Description	2022
Sub Project Object Item	Category/Object/Item Description	Revised
Sub Pr Object Item	nanc	Estimate
S O H		62 500
	Recurrent Expenditure Personal Emoluments	63,500 23,300
1001	Salaries and Wages	15,200
1002	Overtime and Holiday Payments	2,100
1003	Other Allowances	6,000
	Travelling Expenses	1,000
1101	Domestic	1,000
		5,300
1201	Supplies Stationers and Office Requisites	1,700
1201	Stationery and Office Requisites	3,600
1202	Fuel Maintage of Europe diture	
1301	Maintenance Expenditure	1,400
	Vehicles	1,100
1302	Plant and Machinery	300
1400	Services	6,700
1402	Postal and Communication	700
1403	Electricity and Water	2,800
1404	Rents and Local Taxes	2,500
1409	Other	700
.=0.	Transfers	800
1506	Property Loan Interest to Public Servants	800
001	Printing of Dictionary, Encyclopaedia	5,000
	and Others	
1409	Other	5,000
002	Divisional Literary Festivals	10,000
1409	Other	10,000
003	State Literary Festival	5,000
1409	Other	5,000
005	Facilitating to Writers and Editors	5,000
1409	Other	5,000
	Capital Expenditure	300
	Capacity Building	300
2401	Staff Training	300
Total Expenditure 63,800		
Total Finar	ncing	63,800
	nestic	63,800
11 Dor	mestic Funds	63,800

HEAD - 206 Department of Cultural Affairs

2 - Development Activities

03 - Development of Arts and Crafts

-		Rs '000
t	ਦੂ Category/Object/Item Description	2022
roje st	O Page	Revised
Sub Project Object Item	Category/Object/Item Description	Estimate
3, 3 F	Recurrent Expenditure	545,900
	Personal Emoluments	386,600
1001	Salaries and Wages	269,000
1002	Overtime and Holiday Payments	4,000
1003	Other Allowances	113,600
	Travelling Expenses	10,500
1101	Domestic	10,000
1102	Foreign	500
	Supplies	7,200
1201	Stationery and Office Requisites	3,000
1202	Fuel	4,000
1205	Other	200
	Maintenance Expenditure	4,100
1301	Vehicles	2,300
1302	Plant and Machinery	800
1303	Buildings and Structures	1,000
	Services	12,900
1402	Postal and Communication	2,200
1403	Electricity and Water	5,000
1404	Rents and Local Taxes	200
1409	Other	5,500
	Transfers	5,600
1506	Property Loan Interest to Public	5,600
000	Servants	6.000
003	Assistance to Kalayathana	6,000
1508	Other	6,000
004	Assistance to Needy Artists	45,000
1508	Other	45,000
005	Payments to State Dance and Music Esemble	5,000
1508	Other	5,000
		45,000
006 1409	National Arts Festival Other	45,000
009	District Cultural Affairs	5,000
1409	Other	5,000
011	Exhibition of Cultural Arts and Crafts	1,000
1409	Other	1,000
		6,000
012	Project for Preservation and Promotion of Intangible Heritage	0,000
1409	Other	6,000
013	Ape Sonduru Pawla- (Our loving	5,000
-	Family) Social and Curltural	5,000
	Promotion Project	
1409	Other	5,000
014	Coordinating Office of Mahawansha	1,000
1508	Other	1,000

		Rs '000
+ .	Category/Object/Item Description	2022
rojec		Revised
Sub Project Object Item	Category/Object/Item Description	Estimate
v O ≒ i	Capital Expenditure	109,200
	Rehabilitation and Improvement of	1,500
	Capital Assets	
2001	Buildings and Structures	1,000
2002	Plant, Machinery and Equipment	500
	Acquisition of Capital Assets	1,500
2102	Furniture and Office Equipment	1,000
2103	Plant, Machinery and Equipment	500
	Capacity Building	200
2401	Staff Training	200
001	Construction Project of Kundasale	-
	Kala Nikethanaya	
2104	Buildings and Structures	-
002	Uthuru Dakunu Mithuru Sevana -	3,000
	Mihinthalawa	
2104	Buildings and Structures	3,000
015	Renovate John De Silva Theatre	75,800
2104	Buildings and Structures	75,800
016	Modernize National Art Gallery	27,200
2001	Buildings and Structures	27,200
	Total Expenditure	655,100
Total Finan	cing	655,100
Don	nestic	655,100
11 Dom	nestic Funds	655,100

Head 207 - Department of Archaeology Summary

	Rs '000
Description	2022
•	Revised
	Estimate
Recurrent Expenditure	1,274,000
Personal Emoluments	1,161,000
Salaries and Wages	736,000
Overtime and Holiday Payments	12,000
Other Allowances	413,000
Travelling Expenses	16,050
Domestic	15,000
Foreign	1,050
Supplies	31,100
Stationery and Office Requisites	6,800
Fuel	18,600
Diets and Uniforms	1,200
Other	4,500
Maintenance Expenditure	26,550
Vehicles	16,150
Plant and Machinery	1,900
Buildings and Structures	8,500
Services	30,800
Transport	3,200
Postal and Communication	6,800
Electricity and Water	10,650
Rents and Local Taxes	4,400
Other	5,750
Transfers	8,500
Property Loan Interest to Public Servants	6,500
Other	2,000
Capital Expenditure	114,000
Rehabilitation and Improvement of Capital	6,500
Assets	
Buildings and Structures	3,500
Plant, Machinery and Equipment	1,000
Vehicles	2,000
Acquisition of Capital Assets	3,500
Furniture and Office Equipment	1,000
Plant, Machinery and Equipment	2,500
Capacity Building	1,500
Staff Training Other Capital Funda distant	1,500
Other Capital Expenditure	102,500
Other	102,500
Total Expenditure	1,388,000
Total Financing	1,388,000
Domestic	1,380,400
Foreign	7,600

Employment Profile

Category	Approved	Actual
Senior Level	54	15
Tertiary Level	56	35
Secondary Level	829	622
Primary Level	3,434	1,214
Other (Casual/Temporary/Contract etc.)	-	-
Total	4,373	1,886

Salaries and Allowances for Revised Estimates 2022 are based on actual cadre as at 31.05.2022.

HEAD - 207 Department of Archaeology

1 - Operational Activities

01 - General Administration

		Rs '000
#	ਊ Category/Object/Item Description	2022
Sub Project Object Item	Category/Object/Item Description	Revised
Sub Pr Object Item	inan	Estimate
is O is	Recurrent Expenditure	292,900
	Personal Emoluments	226,500
1001	Salaries and Wages	152,000
1002	Overtime and Holiday Payments	4,000
1003	Other Allowances	70,500
-	Travelling Expenses	5,300
1101	Domestic	5,000
1102	Foreign	300
-	Supplies	13,800
1201	Stationery and Office Requisites	3,800
1202	Fuel	8,000
1203	Diets and Uniforms	500
1205	Other	1,500
	Maintenance Expenditure	12,450
1301	Vehicles	9,150
1302	Plant and Machinery	1,300
1303	Buildings and Structures	2,000
	Services	26,350
1401	Transport	3,000
1402	Postal and Communication	6,800
1403	Electricity and Water	10,650
1404	Rents and Local Taxes	4,400
1409	Other	1,500
	Transfers	8,500
1506	Property Loan Interest to Public	6,500
	Servants	
1508	Other	2,000
	Capital Expenditure	6,000
	Rehabilitation and Improvement of	3,000
2001	Capital Assets Buildings and Structures	500
2001	Plant, Machinery and Equipment	500
2002	Vehicles	2,000
	Acquisition of Capital Assets	2,000
2102	Furniture and Office Equipment	500
2103	Plant, Machinery and Equipment	1,500
	Capacity Building	1,000
2401	Staff Training	1,000
	Total Expenditure	298,900
Total Financing 298,900		
	omestic	298,900
	mestic Funds	298,900

HEAD - 207 Department of Archaeology

2 - Development Activities

02 - Archaeological Services

		Rs '000
t	ਰੂੰ Category/Object/Item Description	2022
roje	9 O	Revised
Sub Project Object Item	Category/Object/Item Description	Estimate
0, O I	Recurrent Expenditure	981,100
	Personal Emoluments	934,500
1001	Salaries and Wages	584,000
1002	Overtime and Holiday Payments	8,000
1003	Other Allowances	342,500
	Travelling Expenses	10,750
1101	Domestic	10,000
1102	Foreign	750
	Supplies	17,300
1201	Stationery and Office Requisites	3,000
1202	Fuel	10,600
1203	Diets and Uniforms	700
1205	Other	3,000
	Maintenance Expenditure	14,100
1301	Vehicles	7,000
1302	Plant and Machinery	600
1303	Buildings and Structures	6,500
	Services	4,450
1401	Transport	200
1409	Other	4,250
	Capital Expenditure	108,000
	Rehabilitation and Improvement of	2,500
2001	Capital Assets	2 000
2001	Buildings and Structures	2,000 500
2002	Plant, Machinery and Equipment	1,500
2102	Acquisition of Capital Assets	500
2102	Furniture and Office Equipment	1,000
	Plant, Machinery and Equipment	500
2401	Capacity Building	500
-	Staff Training	
005	Rajagalathenna Archaeological Sites Conservation & Preservation Project	36,000
2001	Buildings and Structures	1,000
2509	Other	35,000
008	Exploration, Excavation & Research of	9,000
	Archaeological Sites and Monuments	.,
2509	Other	9,000
009	Conservation and Maintenance of	51,500
	Archaeological Sites and Monuments	
2509	Other	51,500
		43,900
-	13	7,600
010	Promotion and Exhibition of	5,000
	Archaeological Sites and Monuments	
2509	Other	5,000

	Rs '000
ਦੂ Category/Object/Item Description	2022
	Revised
Category/Object/Item Description Einance Code Code	Estimate
012 Ritigala Archeological Sites	500
Conservation & Preservation Project	
2509 Other	500
015 Maintenance of Kanniya Hot Water	1,500
Wells	
2509 Other	1,500
Total Expenditure	1,089,100
Total Financing	1,089,100
Domestic	1,081,500
11 Domestic Funds	1,081,500
Foreign	7,600
13 Foreign Grants	7,600

Head 208 - Department of National Museums Summary

Description 2022 Revised Estimate		Rs '000
Recurrent Expenditure 275,000 Personal Emoluments 206,500 Salaries and Wages 127,700 Overtime and Holiday Payments 8,500 Other Allowances 70,300 Travelling Expenses 2,000 Domestic 1,400 Foreign 6,00 Supplies 8,600 Stationery and Office Requisites 1,950 Fuel 5,300 Diets and Uniforms 450 Medical Supplies - Other 900 Maintenance Expenditure 3,900 Vehicles 1,000 Plant and Machinery 900 Buildings and Structures 2,000 Services 52,400 Transport 1,00 Postal and Communication 1,700 Electricity and Water 20,800 Rents and Local Taxes 1,600 Lease Rental for Vehicles procured 1,800 Under Operational Leasing 1,800 Other 1,900 Rehabilitation and Improv	Description	2022
Recurrent Expenditure 275,000 Personal Emoluments 206,500 Salaries and Wages 127,700 Overtime and Holiday Payments 8,500 Other Allowances 70,300 Travelling Expenses 2,000 Domestic 1,400 Foreign 600 Supplies 8,600 Stationery and Office Requisites 1,950 Fuel 5,300 Diets and Uniforms 450 Medical Supplies - Other 900 Maintenance Expenditure 3,900 Vehicles 1,000 Plant and Machinery 900 Buildings and Structures 2,000 Services 52,400 I ransport 100 Postal and Communication 1,700 Electricity and Water 20,800 Rents and Local Taxes 1,600 Lease Rental for Vehicles procured 1,800 Under Operational Leasing 6,600 Other 2,600 Transfers <th< td=""><td>1</td><td>Revised</td></th<>	1	Revised
Personal Emoluments 206,500 Salaries and Wages 127,700 Overtime and Holiday Payments 8,500 Other Allowances 70,300 Travelling Expenses 2,000 Domestic 1,400 Foreign 8,600 Supplies 8,600 Stationery and Office Requisites 1,950 Fuel 5,300 Diets and Uniforms 455 Medical Supplies - Other 900 Maintenance Expenditure 3,900 Vehicles 1,000 Plant and Machinery 900 Buildings and Structures 52,400 Services 52,400 Transport 100 Postal and Communication 1,700 Electricity and Water 2,080 Rents and Local Taxes 1,600 Lease Rental for Vehicles procured 1,800 Under Operational Leasing 0,0ther Other 26,400 Transfers 1,600 Subscriptions and Contributions Fee<		
Personal Emoluments 206,500 Salaries and Wages 127,700 Overtime and Holiday Payments 8,500 Other Allowances 70,300 Travelling Expenses 2,000 Domestic 1,400 Foreign 8,600 Supplies 8,600 Stationery and Office Requisites 1,950 Fuel 5,300 Diets and Uniforms 455 Medical Supplies - Other 900 Maintenance Expenditure 3,900 Vehicles 1,000 Plant and Machinery 900 Buildings and Structures 52,400 Services 52,400 Transport 100 Postal and Communication 1,700 Electricity and Water 2,080 Rents and Local Taxes 1,600 Lease Rental for Vehicles procured 1,800 Under Operational Leasing 0,0ther Other 26,400 Transfers 1,600 Subscriptions and Contributions Fee<		
Salaries and Wages 127,700 Overtime and Holiday Payments 8,500 Other Allowances 70,300 Travelling Expenses 2,000 Domestic 1,400 Foreign 600 Supplies 8,600 Stationery and Office Requisites 1,950 Fuel 5,300 Diets and Uniforms 450 Medical Supplies - Other 900 Maintenance Expenditure 3,900 Vehicles 1,000 Plant and Machinery 900 Buildings and Structures 2,000 Services 52,400 Transport 100 Postal and Communication 1,700 Electricity and Water 20,800 Rents and Local Taxes 1,600 Lease Rental for Vehicles procured 1,800 Under Operational Leasing 1,800 Other 26,400 Transfers 1,600 Subscriptions and Contributions Fee 10 Property Loan Interest to Pub	Recurrent Expenditure	275,000
Overtime and Holiday Payments 8,500 Other Allowances 70,300 Travelling Expenses 2,000 Domestic 1,400 Foreign 600 Supplies 8,600 Stationery and Office Requisites 1,950 Fuel 5,300 Diets and Uniforms 450 Medical Supplies - Other 900 Maintenance Expenditure 3,900 Vehicles 1,000 Plant and Machinery 900 Buildings and Structures 2,000 Services 52,400 Transport 100 Postal and Communication 1,000 Electricity and Water 20,800 Rents and Local Taxes 1,600 Lease Rental for Vehicles procured 1,800 Under Operational Leasing 1,800 Other 26,400 Transfers 1,600 Subscriptions and Contributions Fee 1,00 Property Loan Interest to Public Servants 1,500 Capita	Personal Emoluments	206,500
Other Allowances 70,300 Travelling Expenses 2,000 Domestic 1,400 Foreign 600 Supplies 8,600 Stationery and Office Requisites 1,950 Fuel 5,300 Diets and Uniforms 450 Medical Supplies 2 Other 900 Maintenance Expenditure 3,900 Vehicles 1,000 Plant and Machinery 900 Buildings and Structures 2,000 Services 52,400 Transport 100 Postal and Communication 1,700 Electricity and Water 20,800 Rents and Local Taxes 1,600 Lease Rental for Vehicles procured 1,800 Under Operational Leasing 2,6400 Transfers 1,600 Subscriptions and Contributions Fee 100 Property Loan Interest to Public Servants 1,500 Capital Expenditure 1,200 Rehabilitation and Improvement of Capital 48,885	Salaries and Wages	127,700
Travelling Expenses 2,000 Domestic 1,400 Foreign 600 Supplies 8,600 Stationery and Office Requisites 1,950 Fuel 5,300 Diets and Uniforms 450 Medical Supplies - Other 900 Maintenance Expenditure 3,900 Vehicles 1,000 Plant and Machinery 900 Buildings and Structures 2,000 Services 52,400 Transport 100 Postal and Communication 1,700 Electricity and Water 20,800 Rents and Local Taxes 1,600 Lease Rental for Vehicles procured 1,800 Under Operational Leasing 1,800 Other 26,400 Transfers 1,600 Subscriptions and Contributions Fee 100 Property Loan Interest to Public Servants 1,500 Capital Expenditure 172,000 Rehabilitation and Improvement of Capital Assets 1,250 <	Overtime and Holiday Payments	8,500
Domestic Foreign 600 Supplies 8,600 Stationery and Office Requisites 1,950 Fuel 5,300 Diets and Uniforms 450 Medical Supplies - Other 900 Maintenance Expenditure 3,900 Vehicles 1,000 Plant and Machinery 900 Buildings and Structures 2,000 Services 52,400 Transport 100 Postal and Communication 1,700 Electricity and Water 20,800 Rents and Local Taxes 1,600 Lease Rental for Vehicles procured 1,800 Under Operational Leasing 26,400 Transfers 1,600 Subscriptions and Contributions Fee 100 Property Loan Interest to Public Servants 1,500 Capital Expenditure 172,000 Rehabilitation and Improvement of Capital 85,850 Buildings and Structures 83,300 Plant, Machinery and Equipment 1,300 Vehicles	Other Allowances	70,300
Foreign 600 Supplies 8,600 Stationery and Office Requisites 1,950 Fuel 5,300 Diets and Uniforms 450 Medical Supplies - Other 900 Maintenance Expenditure 3,900 Vehicles 1,000 Plant and Machinery 900 Buildings and Structures 2,000 Services 52,400 Transport 100 Postal and Communication 1,700 Electricity and Water 20,800 Rents and Local Taxes 1,600 Lease Rental for Vehicles procured 1,800 Under Operational Leasing 1,800 Other 26,400 Transfers 1,600 Subscriptions and Contributions Fee 100 Property Loan Interest to Public Servants 1,500 Capital Expenditure 172,000 Rehabilitation and Improvement of Capital Assets 83,300 Buildings and Structures 83,300 Plant, Machinery and Equipment <	Travelling Expenses	2,000
Supplies 8,600 Stationery and Office Requisites 1,950 Fuel 5,300 Diets and Uniforms 450 Medical Supplies - Other 900 Maintenance Expenditure 3,900 Vehicles 1,000 Plant and Machinery 900 Buildings and Structures 2,000 Services 52,400 Transport 100 Postal and Communication 1,700 Electricity and Water 20,800 Rents and Local Taxes 1,600 Lease Rental for Vehicles procured 1,800 Under Operational Leasing 26,400 Other 26,400 Transfers 1,600 Subscriptions and Contributions Fee 100 Property Loan Interest to Public Servants 1,500 Capital Expenditure 172,000 Rehabilitation and Improvement of Capital 85,850 Buildings and Structures 83,300 Plant, Machinery and Equipment 1,300 Vehicles	Domestic	1,400
Stationery and Office Requisites 1,950 Fuel 5,300 Diets and Uniforms 455 Medical Supplies - Other 900 Maintenance Expenditure 3,900 Vehicles 1,000 Plant and Machinery 900 Buildings and Structures 2,000 Services 52,400 Transport 100 Postal and Communication 1,700 Electricity and Water 20,800 Rents and Local Taxes 1,600 Lease Rental for Vehicles procured 1,800 Under Operational Leasing 26,400 Other 26,400 Transfers 1,600 Subscriptions and Contributions Fee 100 Property Loan Interest to Public Servants 1,500 Capital Expenditure 172,000 Rehabilitation and Improvement of Capital 85,850 Assets 83,300 Plant, Machinery and Equipment 1,300 Vehicles 1,250 Acquisition of Capital Assets <	Foreign	600
Fuel 5,300 Diets and Uniforms 450 Medical Supplies - Other 900 Maintenance Expenditure 3,900 Vehicles 1,000 Plant and Machinery 900 Buildings and Structures 2,000 Services 52,400 Transport 100 Postal and Communication 1,700 Electricity and Water 20,800 Rents and Local Taxes 1,600 Lease Rental for Vehicles procured 1,800 Under Operational Leasing 1,800 Other 26,400 Transfers 1,600 Subscriptions and Contributions Fee 100 Property Loan Interest to Public Servants 1,500 Capital Expenditure 172,000 Rehabilitation and Improvement of Capital 85,850 Buildings and Structures 83,300 Plant, Machinery and Equipment 1,300 Vehicles 71,700 Acquisition of Capital Assets 71,700 Furniture and Office Equipme	Supplies	8,600
Diets and Uniforms 450 Medical Supplies - Other 900 Maintenance Expenditure 3,900 Vehicles 1,000 Plant and Machinery 900 Buildings and Structures 2,000 Services 52,400 Transport 100 Postal and Communication 1,700 Electricity and Water 20,800 Rents and Local Taxes 1,600 Lease Rental for Vehicles procured 1,800 Under Operational Leasing 26,400 Other 26,400 Transfers 1,600 Subscriptions and Contributions Fee 100 Property Loan Interest to Public Servants 1,500 Capital Expenditure 172,000 Rehabilitation and Improvement of Capital 85,850 Assets 83,300 Plant, Machinery and Equipment 1,300 Vehicles 1,250 Acquisition of Capital Assets 7,700 Furniture and Office Equipment 3,000 Plant, Machinery and	Stationery and Office Requisites	1,950
Medical Supplies - Other 900 Maintenance Expenditure 3,900 Vehicles 1,000 Plant and Machinery 900 Buildings and Structures 2,000 Services 52,400 Transport 100 Postal and Communication 1,700 Electricity and Water 20,800 Rents and Local Taxes 1,600 Lease Rental for Vehicles procured 1,800 Under Operational Leasing 1,800 Other 26,400 Transfers 1,600 Subscriptions and Contributions Fee 100 Property Loan Interest to Public Servants 1,500 Capital Expenditure 172,000 Rehabilitation and Improvement of Capital 85,850 Buildings and Structures 83,300 Plant, Machinery and Equipment 1,250 Vehicles 1,250 Acquisition of Capital Assets 71,700 Furniture and Office Equipment 3,000 Plant, Machinery and Equipment 61,200	Fuel	5,300
Other 900 Maintenance Expenditure 3,900 Vehicles 1,000 Plant and Machinery 900 Buildings and Structures 2,000 Services 52,400 Transport 100 Postal and Communication 1,700 Electricity and Water 20,800 Rents and Local Taxes 1,600 Lease Rental for Vehicles procured 1,800 Under Operational Leasing 1,800 Other 26,400 Transfers 1,600 Subscriptions and Contributions Fee 100 Property Loan Interest to Public Servants 1,500 Capital Expenditure 172,000 Rehabilitation and Improvement of Capital 85,850 Buildings and Structures 83,300 Plant, Machinery and Equipment 1,250 Acquisition of Capital Assets 71,700 Furniture and Office Equipment 3,000 Plant, Machinery and Equipment 61,200 Land and Land Improvements 7,500 Capacity Building 600 <td>Diets and Uniforms</td> <td>450</td>	Diets and Uniforms	450
Maintenance Expenditure 3,900 Vehicles 1,000 Plant and Machinery 900 Buildings and Structures 2,000 Services 52,400 Transport 100 Postal and Communication 1,700 Electricity and Water 20,800 Rents and Local Taxes 1,600 Lease Rental for Vehicles procured 1,800 Under Operational Leasing 1,600 Other 26,400 Transfers 1,600 Subscriptions and Contributions Fee 100 Property Loan Interest to Public Servants 1,500 Capital Expenditure 172,000 Rehabilitation and Improvement of Capital 85,850 Assets 83,300 Plant, Machinery and Equipment 1,300 Vehicles 1,250 Acquisition of Capital Assets 71,700 Furniture and Office Equipment 3,000 Plant, Machinery and Equipment 61,200 Land and Land Improvements 7,500 Capacity Building 600	Medical Supplies	-
Vehicles 1,000 Plant and Machinery 900 Buildings and Structures 2,000 Services 52,400 Transport 100 Postal and Communication 1,700 Electricity and Water 20,800 Rents and Local Taxes 1,600 Lease Rental for Vehicles procured 1,800 Under Operational Leasing 1,600 Other 26,400 Transfers 1,600 Subscriptions and Contributions Fee 100 Property Loan Interest to Public Servants 1,500 Capital Expenditure 172,000 Rehabilitation and Improvement of Capital 85,850 Buildings and Structures 83,300 Plant, Machinery and Equipment 1,300 Vehicles 1,250 Acquisition of Capital Assets 71,700 Furniture and Office Equipment 3,000 Plant, Machinery and Equipment 61,200 Land and Land Improvements 7,500 Capacity Building 600 Staff Training 600	Other	900
Plant and Machinery 900 Buildings and Structures 2,000 Services 52,400 Transport 100 Postal and Communication 1,700 Electricity and Water 20,800 Rents and Local Taxes 1,600 Lease Rental for Vehicles procured 1,800 Under Operational Leasing 26,400 Other 26,400 Transfers 1,600 Subscriptions and Contributions Fee 100 Property Loan Interest to Public Servants 1,500 Capital Expenditure 172,000 Rehabilitation and Improvement of Capital 85,850 Assets 85,850 Buildings and Structures 83,300 Plant, Machinery and Equipment 1,300 Vehicles 1,250 Acquisition of Capital Assets 71,700 Furniture and Office Equipment 3,000 Plant, Machinery and Equipment 61,200 Land and Land Improvements 7,500 Capacity Building 600 Other Capital Expenditure 13	Maintenance Expenditure	3,900
Buildings and Structures 2,000 Services 52,400 Transport 100 Postal and Communication 1,700 Electricity and Water 20,800 Rents and Local Taxes 1,600 Lease Rental for Vehicles procured Under Operational Leasing Other 26,400 Transfers 1,600 Subscriptions and Contributions Fee 100 Property Loan Interest to Public Servants 1,500 Capital Expenditure 172,000 Rehabilitation and Improvement of Capital Assets 83,300 Plant, Machinery and Equipment 1,300 Vehicles 1,250 Acquisition of Capital Assets 71,700 Furniture and Office Equipment 3,000 Plant, Machinery and Equipment 61,200 Land and Land Improvements 7,500 Capacity Building 600 Other Capital Expenditure 13,850 Other 13,850 Total Expenditure 447,000 Furniture and Office Equipment 13,850	Vehicles	1,000
Services 52,400 Transport 100 Postal and Communication 1,700 Electricity and Water 20,800 Rents and Local Taxes 1,600 Lease Rental for Vehicles procured 1,800 Under Operational Leasing 26,400 Other 26,400 Transfers 1,600 Subscriptions and Contributions Fee 100 Property Loan Interest to Public Servants 1,500 Capital Expenditure 172,000 Rehabilitation and Improvement of Capital Assets 85,850 Buildings and Structures 83,300 Plant, Machinery and Equipment 1,200 Vehicles 1,250 Acquisition of Capital Assets 71,700 Furniture and Office Equipment 3,000 Plant, Machinery and Equipment 61,200 Land and Land Improvements 7,500 Capacity Building 600 Other Capital Expenditure 13,850 Other 13,850 Other 13,850 Other 13,850 <td>-</td> <td>900</td>	-	900
Transport 100 Postal and Communication 1,700 Electricity and Water 20,800 Rents and Local Taxes 1,600 Lease Rental for Vehicles procured Under Operational Leasing Other 1,800 Other 26,400 Transfers 1,600 Subscriptions and Contributions Fee 100 Property Loan Interest to Public Servants 1,500 Capital Expenditure 172,000 Rehabilitation and Improvement of Capital Assets 85,850 Buildings and Structures 83,300 Plant, Machinery and Equipment 1,300 Vehicles 1,250 Acquisition of Capital Assets 71,700 Furniture and Office Equipment 3,000 Plant, Machinery and Equipment 61,200 Land and Land Improvements 7,500 Capacity Building 600 Staff Training 600 Other Capital Expenditure 13,850 Other 13,850 Total Expenditure 447,000 Total Financing 447,000		2,000
Postal and Communication 1,700 Electricity and Water 20,800 Rents and Local Taxes 1,600 Lease Rental for Vehicles procured Under Operational Leasing 1,800 Other 26,400 Transfers 1,600 Subscriptions and Contributions Fee 100 Property Loan Interest to Public Servants 1,500 Capital Expenditure 172,000 Rehabilitation and Improvement of Capital Assets 85,850 Buildings and Structures 83,300 Plant, Machinery and Equipment 1,200 Vehicles 1,250 Acquisition of Capital Assets 71,700 Furniture and Office Equipment 3,000 Plant, Machinery and Equipment 61,200 Land and Land Improvements 7,500 Capacity Building 600 Staff Training 600 Other Capital Expenditure 13,850 Other 13,850 Total Expenditure 447,000 Total Financing 447,000		52,400
Electricity and Water 20,800 Rents and Local Taxes 1,600 Lease Rental for Vehicles procured 1,800 Under Operational Leasing 26,400 Other 26,400 Transfers 1,600 Subscriptions and Contributions Fee 100 Property Loan Interest to Public Servants 1,500 Capital Expenditure 172,000 Rehabilitation and Improvement of Capital 85,850 Buildings and Structures 83,300 Plant, Machinery and Equipment 1,300 Vehicles 1,250 Acquisition of Capital Assets 71,700 Furniture and Office Equipment 3,000 Plant, Machinery and Equipment 61,200 Land and Land Improvements 7,500 Capacity Building 600 Staff Training 600 Other Capital Expenditure 13,850 Other 13,850 Total Expenditure 447,000 Total Financing 447,000	•	100
Rents and Local Taxes 1,600 Lease Rental for Vehicles procured Under Operational Leasing Other 1,800 Other 26,400 Transfers 1,600 Subscriptions and Contributions Fee Property Loan Interest to Public Servants 1,500 Capital Expenditure 172,000 Rehabilitation and Improvement of Capital Assets 85,850 Buildings and Structures 83,300 Plant, Machinery and Equipment 1,250 Acquisition of Capital Assets 71,700 Furniture and Office Equipment 3,000 Plant, Machinery and Equipment 61,200 Land and Land Improvements 7,500 Capacity Building 600 Staff Training 600 Other Capital Expenditure 13,850 Other 13,850 Total Expenditure 447,000 Total Financing 447,000		1,700
Lease Rental for Vehicles procured Under Operational Leasing Other 1,800 Other 26,400 Transfers 1,600 Subscriptions and Contributions Fee 100 Property Loan Interest to Public Servants 1,500 Capital Expenditure 172,000 Rehabilitation and Improvement of Capital Assets 85,850 Buildings and Structures 83,300 Plant, Machinery and Equipment 1,300 Vehicles 1,250 Acquisition of Capital Assets 71,700 Furniture and Office Equipment 3,000 Plant, Machinery and Equipment 61,200 Land and Land Improvements 7,500 Capacity Building 600 Staff Training 600 Other Capital Expenditure 13,850 Other 13,850 Total Expenditure 447,000 Total Financing 447,000		20,800
Under Operational Leasing 1,800 Other 26,400 Transfers 1,600 Subscriptions and Contributions Fee 100 Property Loan Interest to Public Servants 1,500 Capital Expenditure 172,000 Rehabilitation and Improvement of Capital 85,850 Buildings and Structures 83,300 Plant, Machinery and Equipment 1,300 Vehicles 1,250 Acquisition of Capital Assets 71,700 Furniture and Office Equipment 3,000 Plant, Machinery and Equipment 61,200 Land and Land Improvements 7,500 Capacity Building 600 Staff Training 600 Other Capital Expenditure 13,850 Other 13,850 Total Expenditure 447,000 Total Financing 447,000		1,600
Other 26,400 Transfers 1,600 Subscriptions and Contributions Fee 100 Property Loan Interest to Public Servants 1,500 Capital Expenditure 172,000 Rehabilitation and Improvement of Capital Assets 85,850 Buildings and Structures 83,300 Plant, Machinery and Equipment 1,300 Vehicles 1,250 Acquisition of Capital Assets 71,700 Furniture and Office Equipment 3,000 Plant, Machinery and Equipment 61,200 Land and Land Improvements 7,500 Capacity Building 600 Staff Training 600 Other Capital Expenditure 13,850 Other 13,850 Total Expenditure 447,000 Total Financing 447,000		1,800
Transfers 1,600 Subscriptions and Contributions Fee 100 Property Loan Interest to Public Servants 1,500 Capital Expenditure 172,000 Rehabilitation and Improvement of Capital Assets 85,850 Buildings and Structures 83,300 Plant, Machinery and Equipment 1,300 Vehicles 1,250 Acquisition of Capital Assets 71,700 Furniture and Office Equipment 3,000 Plant, Machinery and Equipment 61,200 Land and Land Improvements 7,500 Capacity Building 600 Staff Training 600 Other Capital Expenditure 13,850 Other 13,850 Total Expenditure 447,000 Total Financing 447,000	•	26 400
Subscriptions and Contributions Fee 100 Property Loan Interest to Public Servants 1,500 Capital Expenditure 172,000 Rehabilitation and Improvement of Capital Assets 85,850 Buildings and Structures 83,300 Plant, Machinery and Equipment 1,300 Vehicles 1,250 Acquisition of Capital Assets 71,700 Furniture and Office Equipment 3,000 Plant, Machinery and Equipment 61,200 Land and Land Improvements 7,500 Capacity Building 600 Staff Training 600 Other Capital Expenditure 13,850 Other 13,850 Total Expenditure 447,000 Total Financing 447,000		
Property Loan Interest to Public Servants 1,500 Capital Expenditure 172,000 Rehabilitation and Improvement of Capital Assets 85,850 Buildings and Structures 83,300 Plant, Machinery and Equipment 1,300 Vehicles 1,250 Acquisition of Capital Assets 71,700 Furniture and Office Equipment 3,000 Plant, Machinery and Equipment 61,200 Land and Land Improvements 7,500 Capacity Building 600 Staff Training 600 Other Capital Expenditure 13,850 Other 13,850 Total Expenditure 447,000 Total Financing 447,000		
Capital Expenditure 172,000 Rehabilitation and Improvement of Capital 85,850 Assets 83,300 Plant, Machinery and Equipment 1,300 Vehicles 1,250 Acquisition of Capital Assets 71,700 Furniture and Office Equipment 3,000 Plant, Machinery and Equipment 61,200 Land and Land Improvements 7,500 Capacity Building 600 Staff Training 600 Other Capital Expenditure 13,850 Other 13,850 Total Expenditure 447,000 Total Financing 447,000	1	
Rehabilitation and Improvement of Capital 85,850 Assets 83,300 Plant, Machinery and Equipment 1,300 Vehicles 1,250 Acquisition of Capital Assets 71,700 Furniture and Office Equipment 3,000 Plant, Machinery and Equipment 61,200 Land and Land Improvements 7,500 Capacity Building 600 Staff Training 600 Other Capital Expenditure 13,850 Other 13,850 Total Expenditure 447,000 Total Financing 447,000	* · ·	
Assets 85,850 Buildings and Structures 83,300 Plant, Machinery and Equipment 1,300 Vehicles 1,250 Acquisition of Capital Assets 71,700 Furniture and Office Equipment 3,000 Plant, Machinery and Equipment 61,200 Land and Land Improvements 7,500 Capacity Building 600 Staff Training 600 Other Capital Expenditure 13,850 Other 13,850 Total Expenditure 447,000 Total Financing 447,000		172,000
Plant, Machinery and Equipment 1,300 Vehicles 1,250 Acquisition of Capital Assets 71,700 Furniture and Office Equipment 3,000 Plant, Machinery and Equipment 61,200 Land and Land Improvements 7,500 Capacity Building 600 Staff Training 600 Other Capital Expenditure 13,850 Other 13,850 Total Expenditure 447,000 Total Financing 447,000		85,850
Plant, Machinery and Equipment 1,300 Vehicles 1,250 Acquisition of Capital Assets 71,700 Furniture and Office Equipment 3,000 Plant, Machinery and Equipment 61,200 Land and Land Improvements 7,500 Capacity Building 600 Staff Training 600 Other Capital Expenditure 13,850 Other 13,850 Total Expenditure 447,000 Total Financing 447,000	Buildings and Structures	83,300
Vehicles 1,250 Acquisition of Capital Assets 71,700 Furniture and Office Equipment 3,000 Plant, Machinery and Equipment 61,200 Land and Land Improvements 7,500 Capacity Building 600 Staff Training 600 Other Capital Expenditure 13,850 Other 13,850 Total Expenditure 447,000 Total Financing 447,000	Plant, Machinery and Equipment	
Acquisition of Capital Assets 71,700 Furniture and Office Equipment 3,000 Plant, Machinery and Equipment 61,200 Land and Land Improvements 7,500 Capacity Building 600 Staff Training 600 Other Capital Expenditure 13,850 Other 13,850 Total Expenditure 447,000 Total Financing 447,000	Vehicles	
Furniture and Office Equipment 3,000 Plant, Machinery and Equipment 61,200 Land and Land Improvements 7,500 Capacity Building 600 Staff Training 600 Other Capital Expenditure 13,850 Other 13,850 Total Expenditure 447,000 Total Financing 447,000	Acquisition of Capital Assets	
Land and Land Improvements 7,500 Capacity Building 600 Staff Training 600 Other Capital Expenditure 13,850 Other 13,850 Total Expenditure 447,000 Total Financing 447,000	Furniture and Office Equipment	
Capacity Building 600 Staff Training 600 Other Capital Expenditure 13,850 Other 13,850 Total Expenditure 447,000 Total Financing 447,000	Plant, Machinery and Equipment	61,200
Staff Training 600 Other Capital Expenditure 13,850 Other 13,850 Total Expenditure 447,000 Total Financing 447,000	Land and Land Improvements	7,500
Other Capital Expenditure 13,850 Other 13,850 Total Expenditure 447,000 Total Financing 447,000		600
Other 13,850 Total Expenditure 447,000 Total Financing 447,000	9	600
Total Expenditure447,000Total Financing447,000	Other Capital Expenditure	13,850
Total Financing 447,000	Other	13,850
	Total Expenditure	447,000
	Total Financing	447,000

Employment Profile

Category	Approved	Actual
Senior Level	16	7
Tertiary Level	5	4
Secondary Level	242	102
Primary Level	303	86
Other (Casual/Temporary/Contract etc.)	-	-
Total	566	199

Salaries and Allowances for Revised Estimates 2022 are based on actual cadre as at 31.05.2022.

HEAD - 208 Department of National Museums

1 - Operational Activities

01 - General Administration

		Rs '000
+	ਲ੍ਹੇ Category/Object/Item Description	2022
rojec	<u>ଓ</u>	Revised
Sub Project Object Item	Category/Object/Item Description	Estimate
<u>v</u> O 1 1	Recurrent Expenditure	55,400
	Personal Emoluments	40,400
1001	Salaries and Wages	25,200
1002	Overtime and Holiday Payments	1,000
1003	Other Allowances	14,200
	Travelling Expenses	700
1101	Domestic	500
1102	Foreign	200
	Supplies	3,400
1201	Stationery and Office Requisites	450
1202	Fuel	2,600
1203	Diets and Uniforms	50
1204	Medical Supplies	-
1205	Other	300
	Maintenance Expenditure	1,700
1301	Vehicles	1,000
1302	Plant and Machinery	200
1303	Buildings and Structures	500
	Services	7,600
1401	Transport	100
1402	Postal and Communication	600
1403	Electricity and Water	3,800
1404	Rents and Local Taxes	200
1408	Lease Rental for Vehicles procured Under Operational Leasing	1,800
1409	Other	1,100
	Transfers	1,600
1505	Subscriptions and Contributions Fee	100
1506	Property Loan Interest to Public	1,500
	Servants	
	Capital Expenditure	14,000
	Rehabilitation and Improvement of Capital Assets	12,500
2001	Buildings and Structures	11,000
2002	Plant, Machinery and Equipment	250
2003	Vehicles	1,250
	Acquisition of Capital Assets	900
2102	Furniture and Office Equipment	500
2103	Plant, Machinery and Equipment	400
	Capacity Building	600
2401	Staff Training	600
	Total Expenditure	69,400
Total Finar	<u> </u>	69,400
•	mestic	69,400
11 Dor	mestic Funds	69,400

HEAD - 208 Department of National Museums

2 - Development Activities

02 - Museum Education

		Rs '000
# :	Category/Object/Item Description	2022
rojec t	3	Revised
Sub Project Object Item	Category/Object/Item Description	Estimate
SOUTH	Recurrent Expenditure	58,900
	Personal Emoluments	40,300
1001	Salaries and Wages	25,500
1002	Overtime and Holiday Payments	1,000
1003	Other Allowances	13,800
	Travelling Expenses	700
1101	Domestic	500
1102	Foreign	200
•	Supplies	2,300
1201	Stationery and Office Requisites	500
1202	Fuel	1,700
1203	Diets and Uniforms	100
1205	Other	-
	Maintenance Expenditure	700
1302	Plant and Machinery	200
1303	Buildings and Structures	500
	Services	14,900
1402	Postal and Communication	600
1403	Electricity and Water	3,800
1409	Other	10,500
	Capital Expenditure	65,100
	Rehabilitation and Improvement of	3,100
2001	Capital Assets	2 200
2001	Buildings and Structures	2,300
2002	Plant, Machinery and Equipment	800
2102	Acquisition of Capital Assets	62,000
2102	Furniture and Office Equipment	2,000
2103	Plant, Machinery and Equipment	60,000
Total Fin	Total Expenditure	124,000
Total Finan	estic	124,000 124,000
	nestic Funds	124,000
	2 4140	,,,,,

HEAD - 208 Department of National Museums

2 - Development Activities

03 - Museum Services

		Rs '000
+	Category/Object/Item Description	2022
Sub Project Object Item		Revised
Sub Pr Object Item		Estimate
S O # #	Recurrent Expenditure	160,700
	Personal Emoluments	125,800
1001	Salaries and Wages	77,000
1002	Overtime and Holiday Payments	6,500
1003	Other Allowances	42,300
	Travelling Expenses	600
1101	Domestic	400
1102	Foreign	200
	Supplies	2,900
1201	Stationery and Office Requisites	1,000
1202	Fuel	1,000
1203	Diets and Uniforms	300
1205	Other	600
	Maintenance Expenditure	1,500
1302	Plant and Machinery	500
1303	Buildings and Structures	1,000
	Services	29,900
1402	Postal and Communication	500
1403	Electricity and Water	13,200
1404	Rents and Local Taxes	1,400
1409	Other	14,800
	Capital Expenditure	92,900
	Rehabilitation and Improvement of Capital Assets	70,250
2001	Buildings and Structures	70,000
044	Conservatory Renovation of Anuradhapura Fork Museum	60,000
045	Other	10,000
2002	Plant, Machinery and Equipment	250
	Acquisition of Capital Assets	8,800
2102	Furniture and Office Equipment	500
2103	Plant, Machinery and Equipment	800
2105	Land and Land Improvements	7,500
	Other Capital Expenditure	1,500
2509	Other	1,500
006	Improvement of Regional Museums	12,350
2509	Other	12,350
	Total Expenditure	253,600
Total Financ	0	253,600
	estic	253,600
11 Dom	estic Funds	253,600

Head 209 - Department of National Archives Summary

	Rs '000
Description	2022
	Revised
	Estimate
Recurrent Expenditure	168,000
Personal Emoluments	103,200
Salaries and Wages	57,300
Overtime and Holiday Payments	19,800
Other Allowances	26,100
Travelling Expenses	2,600
Domestic	1,100
Foreign	1,500
Supplies	10,900
Stationery and Office Requisites	3,100
Fuel	5,800
Diets and Uniforms	2,000
Maintenance Expenditure	7,400
Vehicles	1,400
Plant and Machinery	3,500
Buildings and Structures	2,500
Services	42,600
Transport	100
Postal and Communication	1,600
Electricity and Water	23,500
Rents and Local Taxes	1,300
Other	16,100
Transfers	1,300
Subscriptions and Contributions Fee	500
Property Loan Interest to Public Servants	800
Capital Expenditure	113,000
Rehabilitation and Improvement of Capital	17,450
Assets Ruildings and Structures	
Buildings and Structures	15,300
Plant, Machinery and Equipment Vehicles	850
Acquisition of Capital Assets	1,300
•	62,950
Furniture and Office Equipment	61,300
Plant, Machinery and Equipment	1,450
Software Development	200
Capacity Building	1,100
Staff Training	1,100
Other Capital Expenditure	31,500
Infrastructure Development	31,500
Total Expenditure	281,000
Total Financing	281,000
Domestic	281,000

Employment Profile

Category	Approved	Actual
Senior Level	16	7
Tertiary Level	20	4
Secondary Level	164	57
Primary Level	86	70
Other (Casual/Temporary/Contract etc.)	-	1
Total	286	139

Salaries and Allowances for Revised Estimates 2022 are based on actual cadre as at 31.05.2022.

HEAD - 209 Department of National Archives

1 - Operational Activities

01 - General Administration

		Rs '000
#	ਲੂੰ Category/Object/Item Description	2022
rojec t	O 90	Revised
Sub Project Object Item	Category/Object/Item Description	Estimate
SO	Recurrent Expenditure	93,500
	Personal Emoluments	61,800
1001	Salaries and Wages	35,000
1002	Overtime and Holiday Payments	12,800
1003	Other Allowances	14,000
	Travelling Expenses	900
1101	Domestic	400
1102	Foreign	500
	Supplies	6,100
1201	Stationery and Office Requisites	1,800
1202	Fuel	3,300
1203	Diets and Uniforms	1,000
	Maintenance Expenditure	3,400
1301	Vehicles	600
1302	Plant and Machinery	1,800
1303	Buildings and Structures	1,000
	Services	20,800
1401	Transport	100
1402	Postal and Communication	800
1403	Electricity and Water	13,500
1404	Rents and Local Taxes	900
1409	Other	5,500
	Transfers	500
1506	Property Loan Interest to Public	500
	Servants	7 000
	Capital Expenditure Rehabilitation and Improvement of	7,000 6,150
	Capital Assets	0,150
2001	Buildings and Structures	5,300
2002	Plant, Machinery and Equipment	350
2003	Vehicles	500
	Acquisition of Capital Assets	550
2102	Furniture and Office Equipment	100
2103	Plant, Machinery and Equipment	450
	Capacity Building	300
2401	Staff Training	300
	Total Expenditure	100,500
Total Fina	ncing	100,500
Doi	mestic	100,500
11 Dor	mestic Funds	100,500

HEAD - 209 Department of National Archives

2 - Development Activities

02 - Archives Management

		Rs '000
#	ਊ Category/Object/Item Description	2022
rojec	ਰੂ O	Revised
Sub Project Object Item	Category/Object/Item Description	Estimate
3, 3 1	Recurrent Expenditure	74,500
	Personal Emoluments	41,400
1001	Salaries and Wages	22,300
1002	Overtime and Holiday Payments	7,000
1003	Other Allowances	12,100
	Travelling Expenses	1,700
1101	Domestic	700
1102	Foreign	1,000
	Supplies	4,800
1201	Stationery and Office Requisites	1,300
1202	Fuel	2,500
1203	Diets and Uniforms	1,000
	Maintenance Expenditure	4,000
1301	Vehicles	800
1302	Plant and Machinery	1,700
1303	Buildings and Structures	1,500
	Services	21,800
1402	Postal and Communication	800
1403	Electricity and Water	10,000
1404	Rents and Local Taxes	400
1409	Other	10,600
	Transfers	800
1505	Subscriptions and Contributions Fee	500
1506	Property Loan Interest to Public	300
	Servants	
	Capital Expenditure	106,000
	Rehabilitation and Improvement of	11,300
2001	Capital Assets Buildings and Structures	10,000
2002	Plant, Machinery and Equipment	500
2003	Vehicles	800
	Acquisition of Capital Assets	2,400
2102	Furniture and Office Equipment	1,200
2103	Plant, Machinery and Equipment	1,000
2106	Software Development	200
	Capacity Building	800
2401	Staff Training	800
001	Extention of Archives Building	
001	Complex	
2102	Furniture and Office Equipment	-
002	Archival Management Project	11,500
2506	Infrastructure Development	11,500
004	Computerization of Indices at the	5,000
	National Archives of Sri Lanka	
2506	Infrastructure Development	5,000
005	Digitization of Films	-
2506	Infrastructure Development	_
009	Mobile Racking System	60,000
2102	Furniture and Office Equipment	60,000
	* *	

	Rs '000	
ਰ Category/Object/Item Description	2022	
	Revised	
Opject/Item Description Graph Project Finance Code Graph Project Estimate		
010 Establishment of a Digital Repository	15,000	
2506 Infrastructure Development	15,000	
Total Expenditure	180,500	
Total Financing 180,500		
Domestic	180,500	
11 Domestic Funds	180,500	



Revised Estimates 2022

Ministry of Finance, Economic Stabilization and National Policies

Special Priorities

Provision of public services under the purview of the Ministry in an efficient and people friendly manner

Reforming all systems and procedures using modern management techniques and technology, thus ensuring that the functions of the Ministry arefulfilled while eliminating corruption and waste.

Formulation of national economic and financial policies and strategies

Preparation of national development and public investment programmes

Formulation of fiscal and macro fiscal management policies

Identify causes for the economic crises and introduce immediate resuscitation remedies and programmes

Introduce, implement and monitor economic reforms programmes needed to establish a stable and sustainable economic growth in the country.

Monitor the mechanism for implementation of cross-sectoral national policy priorities.

Function as the Focal Point for facilitation and coordination of international and regional trade integration including bilateral and multilateral trade agreements and resolution of disputes arising from these agreements.

Preparation of the annual budget and management of financial resources

Ensuring the execution of the national budget and enforcing budgetary and financial controls

Management of national tax policies and effective use of Government revenue

Coordination of public and private sector activities for economic development

Coordination with international agencies and mobilization of foreign resources for economic development

Liaising with donor agencies and international financial institutions

Enforcement of Government Financial regulations

Management of the Consolidated Fund

Overall supervision of revenue agencies

Provision of direction and guidance to State Banks and Financial Agencies

Public expenditure management

Preparation of policies, guidelines and regulations on government procurement and provision of advice on same

Maintenance of information on state property such as vehicles, buildings, lands owned by all government institutions and development of methods to utilize such resources efficiently and effectively.

Supervision of departmental and other public funds

Maintenance of Treasury Minutes on reports of the Public Accounts Committee

Cadre management and advisory services on fixing of salaries

Monetary policy formulation and macroeconomic management in coordination with the Central Bank of Sri Lanka

Revenue collection and expenditure monitoring

Formulation of guidelines for the promotion of management audit in departments

30. regulation of insurance industry

Financial administration of Public Corporations, Statutory Boards and Government Owned Companies

Finalize the liquidation and amalgamation work of institutions listed in Column ii from item No. 50 to 57. 33

All other subjects that come under the purview of institutions listed in Column ii

Supervision of all the instructions listed in Column ii

Departments

Department of National Planning

Department of Project Management and Monitoring

Department of External Resources

Department of Fiscal Policy

Department of National Budget

Department of Management Services

Department of Public Finance

Department of Treasury Operations

Department of State Accounts

Department of Trade and Investment Policies

Department of Information Technology Management

Department of Legal Affairs

Department of Management Audit

Department of Development Finance

Department of Public Enterprises

Office of Comptroller General's

Department of Inland Revenue

Sri Lanka Customs

Department of Excise

Department of Valuation

Import and Export Control Department

Department of Registrar of Companies

Department of Census and Statistics

Department of Telecommunications

Department of Internal Trade

Statutory Boards/ State Owned Enterprises

State Resources Management Corporation

National Lotteries Board

Development Lotteries Board

Sri Lanka Export Development Board

Central Bank of Sri Lanka

All State Banks, Financial institutions, insurance Companies and their subsidiaries and related institutions 29.

Insurance regulatory Commission of Sri Lanka

Sri Lanka Insurance Corporation and its subsidiaries and affiliated companies

Credit Information Bureau

Securities and Exchange Commission of Sri Lanka

Sri Lanka Accounting and Auditing Standard Monitoring Board

Welfare Benefits Board

Public Service Mutual Provident Fund

Strike, riot, Civil Commotion and Terrorism Fund

National Insurance Trust Fund

Employees' Trust Fund

Lady Lochore Fund

Wildlife Trust

Sri Lanka Media Training institute

Pulse Crops, Grain research and Production Authority

Janatha Fertilizer Enterprises Ltd

Protection of Children National Trust Fund

Institutions coming under the revival (removal) of Underperforming Enterprises or Underutilized Assets Act vested to the Secretary to the Treasury

Colombo Port City Development

Ministry of Finance, Economic Stabilization and National Policies Summary

Rs '000

Description	2022
Description	2022
	Revised
	Estimate
Recurrent Expenditure	1,664,548,644
Personal Emoluments	10,095,810
Salaries and Wages	5,412,930
Overtime and Holiday Payments	128,300
Other Allowances	4,554,580
Travelling Expenses	241,860
Domestic	194,250
Foreign	47,610
Supplies	978,671
Stationery and Office Requisites	299,765
Fuel	467,816
Diets and Uniforms	116,790
Other	94,300
Maintenance Expenditure	819,155
Vehicles	206,900
Plant and Machinery	465,025
Buildings and Structures	147,230
Services	14,947,886
Transport	175,070
Postal and Communication	323,970
Electricity and Water	400,270
Rents and Local Taxes	415,526
Interest Payment for Leased	110,020
Vehicles	98,900
Lease Rental for Vehicles procured	404.050
Under Operational Leasing	136,950
Other	13,397,200
Transfers	208,082,495
Welfare Programmes	190,811,730
Public Institutions (Personal	697,000
Emoluments)	687,000
Development Subsidies	14,805,300
Subscriptions and Contributions Fee	1,194,500
Property Loan Interest to Public	106,865
Servants	
Other	210,600
Public Institutions (Other	266,500
Operational Expenditure)	
Interest Payments and Discounts	1,379,349,984
Interest Payment for Domestic Debt	885,349,984
Interest Payment for Foreign Debt	124,000,000
Discounts on Treasury Bills and	370,000,000
Treasury Bonds Other Recurrent Expanditure	E0 020 E02
Other Recurrent Expenditure Losses and Write Off	50,032,783
	32,733
Contingency Services	50,000,000
Implementation of the Official Languages Policy	50
zangungeo i onej	

	Rs '00
Description	2022
	Revised Estimate
Capital Expenditure	184,590,189
Rehabilitation and Improvement of	295 520
Capital Assets	285,520
Buildings and Structures	219,720
Plant, Machinery and Equipment	13,000
Vehicles	52,800
Acquisition of Capital Assets	3,726,270
Furniture and Office Equipment	87,700
Plant, Machinery and Equipment	1,517,150
Buildings and Structures	10,000
Software Development	1,773,000
Capital Payment for Leased Vehicles	338,420
Capital Transfers	2,846,300
Public Institutions	230,000
Development Assistance	1,683,000
Transfers Abroad	933,100
Capital Grants to Non-Public	200
Institution	200
Acquisition of Financial Assets	148,350,000
Equity Contribution	130,565,000
On-Lending	17,785,000
Capacity Building	413,455
Staff Training	413,455
Other Capital Expenditure	28,968,644
Contingency Services	17,603,264
Infrastructure Development	86,000
Research and Development	519,700
Other	10,759,680
Public Debt Amortization	1,510,470,000
Public Debt Repayments	1,510,470,000
Domestic	1,135,470,000
Foreign	375,000,000
Total Expenditure	3,359,608,833
Total Financing	3,359,608,833
Domestic	3,138,253,093
Foreign	221,355,740

Ministry of Finance, Economic Stabilization and National Policies Programme Summary

	·	Rs '000
	Description	2022
Head No.		D 1
H		Revised Estimate
102 -	Minister of Finance, Economic	Estillate
102 -	Stabilization and National Policies	
	Onomational Astirition	2 271 016
	Operational Activities	2,371,916
	Recurrent Expenditure	1,915,921 455,995
	Capital Expenditure Development Activities	1,567,000
	Capital Expenditure	1,567,000
	Total Expenditure	3,938,916
	Recurrent Expenditure Capital Expenditure	1,915,921 2,022,995
237 -	Department of National Planning	2,022,993
237 -	Department of National Flamming	
	Operational Activities	189,354,420
	Recurrent Expenditure	179,757,670
	Capital Expenditure	9,596,750
	Total Expenditure	189,354,420
238 -	Department of Fiscal Policy	
	On another al Astinities	01 105
	Operational Activities	81,105
	Recurrent Expenditure	80,480 625
	Capital Expenditure	
239 -	Total Expenditure Department of External Recourses	81,105
239 -	Department of External Resources	
	Operational Activities	1,603,865
	Recurrent Expenditure	341,040
	Capital Expenditure	1,262,825
	Total Expenditure	1,603,865
240 -	Department of National Budget	
	Operational Activities	511,270
	Recurrent Expenditure	233,270
	Capital Expenditure	278,000
	Development Activities	73,753,264
	Recurrent Expenditure	55,600,000
	Capital Expenditure	18,153,264
	Total Expenditure	74,264,534
	Recurrent Expenditure	55,833,270
	Capital Expenditure	18,431,264
241 -	Department of Public Enterprises	
	Openitional Authorities	104 450 400
	Operational Activities	131,172,180
	Recurrent Expenditure	603,680
	Capital Expenditure	130,568,500
040	Total Expenditure	131,172,180
242 -	Department of Management Services	
	Operational Activities	119,920
	Recurrent Expenditure	117,520
	Capital Expenditure	2,400
	Total Expenditure	119,920

		Rs '000
-	Description	2022
Head No.		Revised Estimate
243 -	Department of Development Finance	
	Operational Activities	20,873,505
	Recurrent Expenditure	20,872,580
	Capital Expenditure	925
	Development Activities	18,739,580
	Capital Expenditure	18,739,580
	Total Expenditure	39,613,085
	Recurrent Expenditure	20,872,580
211	Capital Expenditure	18,740,505
244 -	Department of Trade and Investment Policy	
	Operational Activities	61,723
	Recurrent Expenditure	59,498
	Capital Expenditure	2,225
	Total Expenditure	61,723
245 -	Department of Public Finance	
	Operational Activities	93,090
	Recurrent Expenditure	86,990
	Capital Expenditure	6,100
	Total Expenditure	93,090
246 -	Department of Inland Revenue	
	Operational Activities	6,183,975
	Recurrent Expenditure	4,662,405
	Capital Expenditure	1,521,570
	Total Expenditure	6,183,975
247 -	Sri Lanka Customs	
	Operational Activities	5,180,658
	Recurrent Expenditure	3,622,033
	Capital Expenditure	1,558,625
	Total Expenditure	5,180,658
248 -	Department of Excise	
	Operational Activities	2,021,550
	Recurrent Expenditure	1,824,550
	Capital Expenditure	197,000
	Total Expenditure	2,021,550
249 -	Department of Treasury Operations	
	Operational Activities	2,902,815,314
	Recurrent Expenditure	1,392,335,014
	Capital Expenditure	10,300
	Public Debt Amortization	1,510,470,000
	Total Expenditure	2,902,815,314
250 -	Department of State Accounts	
	Operational Activities	103,938
	Recurrent Expenditure	85,588
	Capital Expenditure	18,350
	Total Expenditure	103,938
251 -	Department of Valuation	
	Operational Activities	577,700
	Recurrent Expenditure	548,000
	Capital Expenditure	29,700
	Total Expenditure	577,700

	Rs '000
Description	2022
Head No.	Revised Estimate
252 - Department of Census and Statistics	
Operational Activities	1,636,000
Recurrent Expenditure	1,090,300
Capital Expenditure	545,700
Total Expenditure	1,636,000
280 - Department of Project Management and	
Monitoring	
Development Activities	127,500
Recurrent Expenditure	89,000
Capital Expenditure	38,500
Total Expenditure	127,500
296 - Department of Import and Export Control	
Operational Activities	137,605
Recurrent Expenditure	105,355
Capital Expenditure	32,250
Total Expenditure	137,605
297 - Department of the Registrar of Companies	
Operational Activities	80,690
Recurrent Expenditure	80,690
Total Expenditure	80,690
323 - Department of Legal Affairs	
Operational Activities	23,025
Recurrent Expenditure	22,650
Capital Expenditure	375
Total Expenditure	23,025
324 - Department of Management Audit	
Operational Activities	64,140
Recurrent Expenditure	62,990
Capital Expenditure	1,150
Total Expenditure	64,140
329 - Department of Information Technology Management	
Operational Activities	318,290
Recurrent Expenditure	316,040
Capital Expenditure	2,250
Total Expenditure	318,290
333 - Office of the Comptroller General	
Operational Activities	35,610
Recurrent Expenditure	35,380
Capital Expenditure	230
Total Expenditure	35,610
Grand Total	3,359,608,833
Total Recurrent	1,664,548,644
Total Capital	184,590,189
Total Public Debt Amortization	1,510,470,000

Head 102 - Minister of Finance, Economic Stabilization and National Policies Summary

Summary	
	Rs '000
Description	2022
	Revised
	Estimate
Recurrent Expenditure	1,915,921
Personal Emoluments	565,250
Salaries and Wages	327,550
Overtime and Holiday Payments	41,200
Other Allowances	196,500
Travelling Expenses	24,420
Domestic	12,800
Foreign	11,620
Supplies	84,275
Stationery and Office Requisites	15,975
Fuel	66,750
Diets and Uniforms	850
Other	700
Maintenance Expenditure	177,850
Vehicles	54,400
Plant and Machinery	77,350
Buildings and Structures	46,100
Services	453,006
Transport	16,300
Postal and Communication	34,170
Electricity and Water	91,070
Rents and Local Taxes	142,666
Lease Rental for Vehicles procured	32,000
Under Operational Leasing	
Other	136,800
Transfers	610,120
Public Institutions (Personal Emoluments)	337,000
Property Loan Interest to Public Servants	6,020
Other	600
Public Institutions (Other Operational	000
Expenditure)	266,500
Other Recurrent Expenditure	1,000
Losses and Write Off	1,000
Capital Expenditure	2,022,995
Rehabilitation and Improvement of Capital	38,220
Assets Puilding and Changebourg	
Buildings and Structures	28,720
Plant, Machinery and Equipment	1,000
Vehicles	8,500
Acquisition of Capital Assets	293,000
Furniture and Office Equipment	8,150
Plant, Machinery and Equipment	17,850
Software Development	267,000
Capital Transfers	230,000
Public Institutions	230,000
Capacity Building	33,975
Staff Training	33,975
Other Capital Expenditure	1,427,800
Other	1,427,800
Total Expenditure	3,938,916
Total Financing	3,938,916
Total I marking	
Domestic	3,179,616 759,300

Employment Profile

Category	Approved	Actual
Senior Level	60	41
Tertiary Level	15	9
Secondary Level	182	151
Primary Level	172	156
Other (Casual/Temporary/Contract etc.)		20
Total	429	377

Salaries and Allowances for 2022 are based on actual cadre of 2021

HEAD - 102 Minister of Finance, Economic Stabilization and National Policies 1 - Operational Activities 01 - Minister's Office

		Rs '000
t	Category/Object/Item Description	2022
Sub Project Object Item	Category/Object/Item Description	Revised
Sub Pr Object Item	Fina	Estimate
0, 0 1	Recurrent Expenditure	28,100
	Personal Emoluments	15,600
1001	Salaries and Wages	7,500
1002	Overtime and Holiday Payments	4,000
1003	Other Allowances	4,100
	Travelling Expenses	1,500
1101	Domestic	1,000
1102	Foreign	500
	Supplies	5,350
1201	Stationery and Office Requisites	750
1202	Fuel	4,500
1203	Diets and Uniforms	100
	Maintenance Expenditure	1,350
1301	Vehicles	1,000
1302	Plant and Machinery	250
1303	Buildings and Structures	100
	Services	3,500
1401	Transport	2,400
1402	Postal and Communication	600
1409	Other	500
	Transfers	800
1506	Property Loan Interest to Public	800
	Servants	
	Capital Expenditure	2,600
	Rehabilitation and Improvement of Capital Assets	1,600
2001	Buildings and Structures	250
2002	Plant, Machinery and Equipment	100
2003	Vehicles	1,250
•	Acquisition of Capital Assets	1,000
2102	Furniture and Office Equipment	500
2103	Plant, Machinery and Equipment	500
	Total Expenditure	30,700
Total Financing 30		
	nestic	30,700
	nestic Funds	30,700

HEAD - 102 Minister of Finance, Economic Stabilization and National Policies 1 - Operational Activities

02 - Ministry Administration

		Rs '000
#	ਊ Category/Object/Item Description	2022
Sub Project Object Item	Category/Object/Item Description	Revised
Sub Pr Object Item	in an	Estimate
S C S	Recurrent Expenditure	1,303,950
	Personal Emoluments	288,900
1001	Salaries and Wages	148,000
1002	Overtime and Holiday Payments	26,000
1003	Other Allowances	114,900
	Travelling Expenses	14,300
1101	Domestic	4,300
1102	Foreign	10,000
-	Supplies	60,350
1201	Stationery and Office Requisites	11,000
1202	Fuel	48,800
1203	Diets and Uniforms	550
	Maintenance Expenditure	170,000
1301	Vehicles	50,000
1302	Plant and Machinery	75,000
1303	Buildings and Structures	45,000
	Services	255,000
1401	Transport	3,000
1402	Postal and Communication	30,000
1403	Electricity and Water	85,000
1404	Rents and Local Taxes	50,000
1408	Lease Rental for Vehicles procured	17,000
	Under Operational Leasing	
1409	Other	70,000
	Transfers	3,800
1506	Property Loan Interest to Public Servants	3,800
	Other Recurrent Expenditure	1,000
1701	Losses and Write Off	1,000
018	Institute of Charted Accountants of	350
	Sri Lanka	
1508	Other	350
019	Certified Management Accountants of	250
4=00	Sri Lanka	
1508	Other	250
029	Hosting the Asian Development Bank (ADB) Annual Meeting 2022	60,000
1409	Other	60,000
031	Export Development Board	450,000
1503	Public Institutions (Personal Emoluments)	230,000
1509	Public Institutions (Other Operational Expenditure)	220,000
	Capital Expenditure	409,750
	Rehabilitation and Improvement of Capital Assets	32,500
2001	Buildings and Structures	27,500
2003	Vehicles	5,000

			Rs '000
+		g Category/Object/Item Description	2022
ojec		Ŭ g	Revised
Sub Project	Object Item	Category/Object/Item Description	Estimate
Su	<u>5</u> = 5		4= 000
		Acquisition of Capital Assets	17,000
2	2102	Furniture and Office Equipment	2,000
2	2103	Plant, Machinery and Equipment	15,000
		Capacity Building	250
2	2401	Staff Training	250
024		e-Government Procument Project	80,000
2	2509	Other	80,000
031		Export Development Board	200,000
2	2201	Public Institutions	200,000
032		Export Market Access Support	40,000
		Programme	
2	2509	Other	40,000
033		National Export Strategy	40,000
2	2509	Other	40,000
		Total Expenditure	1,713,700
Total Financing			1,713,700
	Doı	nestic	1,713,700
11	Dor	nestic Funds	1,713,700

HEAD - 102 Minister of Finance, Economic Stabilization and National Policies 1 - Operational Activities

05 - Tax Appeals Commission

		Rs '000
#	ਰੋ Category/Object/Item Description	2022
rojec t	o 8	Revised
Sub Project Object Item	Category/Object/Item Description	Estimate
S	Recurrent Expenditure	85,941
	Personal Emoluments	28,800
1001	Salaries and Wages	19,000
1002	Overtime and Holiday Payments	1,800
1003	Other Allowances	8,000
_	Travelling Expenses	500
1101	Domestic	500
-	Supplies	5,850
1201	Stationery and Office Requisites	1,050
1202	Fuel	4,550
1203	Diets and Uniforms	50
1205	Other	200
	Maintenance Expenditure	1,300
1302	Plant and Machinery	1,250
1303	Buildings and Structures	50
	Services	49,141
1401	Transport	3,500
1402	Postal and Communication	500
1403	Electricity and Water	1,500
1404	Rents and Local Taxes	41,641
1409	Other	2,000
	Transfers	350
1506	Property Loan Interest to Public Servants	350
	Capital Expenditure	675
	Rehabilitation and Improvement of Capital Assets	200
2001	Buildings and Structures	100
2002	Plant, Machinery and Equipment	100
	Acquisition of Capital Assets	400
2102	Furniture and Office Equipment	200
2103	Plant, Machinery and Equipment	200
-	Capacity Building	75
2401	Staff Training	75
	Total Expenditure	86,616
Total Finar	ncing	86,616
	nestic	86,616
11 Dor	nestic Funds	86,616

HEAD - 102 Minister of Finance, Economic Stabilization and National Policies 1 - Operational Activities

12 - Former Cabinet Minstry-104-01-01

			Rs '000
#		ਉ Category/Object/Item Description	2022
roje	.	8	Revised
Sub Project	Object Item	Category/Object/Item Description	Estimate
S	0 =	Recurrent Expenditure	10,760
		Personal Emoluments	7,600
	1001	Salaries and Wages	5,000
	1002	Overtime and Holiday Payments	900
	1003	Other Allowances	1,700
		Travelling Expenses	500
	1101	Domestic	500
		Supplies	1,550
	1201	Stationery and Office Requisites	300
	1202	Fuel	1,250
		Maintenance Expenditure	210
	1301	Vehicles	200
	1303	Buildings and Structures	10
		Services	900
	1402	Postal and Communication	100
	1409	Other	800
		Capital Expenditure	120
		Rehabilitation and Improvement of	20
	2001	Capital Assets	20
	2001	Buildings and Structures	100
	2103	Acquisition of Capital Assets	100
	2105	Plant, Machinery and Equipment	10,880
Total Expenditure Total Financing			
101		mestic	10,880 10,880
11		mestic Funds	10,880
	D0	incone i unuo	10,000

$\ensuremath{\mathsf{HEAD}}$ - 102 Minister of Finance, Economic Stabilization and National Policies

1 - Operational Activities

13 - Former Cabinet Minstry-104-01-02

	,	Rs '000
	ਰੂੰ Category/Object/Item Description	2022
oject		Revised
Sub Project Object Item	Category/Object/Item Description	Estimate
Su		227 420
	Recurrent Expenditure Personal Emoluments	237,420 12,750
1001	Salaries and Wages	8,250
1002	Overtime and Holiday Payments	1,500
1003	Other Allowances	3,000
	Travelling Expenses	520
1101	Domestic	500
1102	Foreign	20
	Supplies	2,120
1201	Stationery and Office Requisites	600
1201	Fuel	1,500
1203	Diets and Uniforms	20
		940
1301	Maintenance Expenditure Vehicles	200
1301		100
1302	Plant and Machinery Buildings and Structures	640
1303	Services	67,290
1401		1,000
1401	Transport	1,170
	Postal and Communication	
1403 1404	Electricity and Water	1,120
1404	Rents and Local Taxes	48,000 15,000
1400	Lease Rental for Vehicles procured Under Operational Leasing	13,000
1409	Other	1,000
	Transfers	300
1506	Property Loan Interest to Public	300
	Servants	
001	Sri Lanka Accounting and Auditing Standards Monitoring Board	120,000
1503	Public Institutions (Personal	85,000
	Emoluments)	
1509	Public Institutions (Other Operational	35,000
	Expenditure)	
002	Welfare Benefit Board	9,500
1503	Public Institutions (Personal	8,000
4500	Emoluments)	4.500
1509	Public Institutions (Other Operational	1,500
002	Expenditure)	24 000
003 1503	Sustainable Development Council	24,000
1303	Public Institutions (Personal Emoluments)	14,000
1509	Public Institutions (Other Operational	10,000
100)	Expenditure)	10,000
	Capital Expenditure	32,800
	Rehabilitation and Improvement of	300
	Capital Assets	
2001	Buildings and Structures	100
2002	Plant, Machinery and Equipment	200
	Acquisition of Capital Assets	2,500
2102	Furniture and Office Equipment	1,950
2103	Plant, Machinery and Equipment	550

	Rs '000	
हुँ Category/Object/Item Description	2022	
roje Ce C	Revised	
Sub Project Object Finance Co	Estimate	
OO1 Sri Lanka Accounting and Auditing Standards Monitoring Board	30,000	
Public Institutions	30,000	
Total Expenditure 270,220		
Total Financing 270,22		
Domestic	270,220	
11 Domestic Funds	270,220	

HEAD - 102 Minister of Finance, Economic Stabilization and National Policies 1 - Operational Activities

14 - Former Cabinet Minstry-169-01-01

		Rs '000
t	ਰੂੰ Category/Object/Item Description	2022
Sub Project Object Item	Category/Object/Item Description	Revised
Sub Pr Object Item	inan	Estimate
8 0 =	Recurrent Expenditure	28,300
	Personal Emoluments	15,600
1001	Salaries and Wages	7,500
1002	Overtime and Holiday Payments	4,000
1003	Other Allowances	4,100
	Travelling Expenses	1,500
1101	Domestic	1,000
1102	Foreign	500
	Supplies	5,375
1201	Stationery and Office Requisites	775
1202	Fuel	4,500
1203	Diets and Uniforms	100
	Maintenance Expenditure	1,350
1301	Vehicles	1,000
1302	Plant and Machinery	250
1303	Buildings and Structures	100
	Services	4,475
1401	Transport	2,400
1402	Postal and Communication	600
1403	Electricity and Water	950
1404	Rents and Local Taxes	25
1409	Other	500
	Capital Expenditure	2,600
	Rehabilitation and Improvement of	1,600
	Capital Assets	
2001	Buildings and Structures	250
2002	Plant, Machinery and Equipment	100
2003	Vehicles	1,250
	Acquisition of Capital Assets	1,000
2102	Furniture and Office Equipment	500
2103	Plant, Machinery and Equipment	500
	Total Expenditure	30,900
Total Financing		30,900
	mestic	30,900
11 Do	mestic Funds	30,900

HEAD - 102 Minister of Finance, Economic Stabilization and National Policies 1 - Operational Activities

15 - Former Cabinet Minstry-169-01-02

		Rs '000
+	ਉ Category/Object/Item Description	2022
Sub Project Object Item	Category/Object/Item Description	Revised
Sub Pr Object Item	nam	Estimate
S O H	Recurrent Expenditure	49,700
	Personal Emoluments	26,000
1001	Salaries and Wages	17,300
1002	Overtime and Holiday Payments	3,000
1003	Other Allowances	5,700
	Travelling Expenses	5,100
1101	Domestic	5,000
1102	Foreign	100
	Supplies	3,030
1201	Stationery and Office Requisites	1,000
1202	Fuel	1,500
1203	Diets and Uniforms	30
1205	Other	500
	Maintenance Expenditure	2,700
1301	Vehicles	2,000
1302	Plant and Machinery	500
1303	Buildings and Structures	200
	Services	12,700
1401	Transport	4,000
1402	Postal and Communication	1,200
1403	Electricity and Water	2,500
1404	Rents and Local Taxes	3,000
1409	Other	2,000
-	Transfers	170
1506	Property Loan Interest to Public	170
	Servants	
	Capital Expenditure	6,200
	Rehabilitation and Improvement of	2,000
2001	Capital Assets	500
2001	Buildings and Structures	500
2002	Plant, Machinery and Equipment	500
2003	Vehicles	1,000
2102	Acquisition of Capital Assets	4,000
2102	Furniture and Office Equipment	3,000
2103	Plant, Machinery and Equipment	1,000
2401	Capacity Building	200
2401	Staff Training	200
T-1-1 F'	Total Expenditure	55,900
Total Fina	mestic	55,900 55,900
•	mestic Funds	55,900 55,900
DO	mesue l'unus	55,900

HEAD - 102 Minister of Finance, Economic Stabilization and National Policies 1 - Operational Activities

16 - Administration and Establishment Services (Industrial Export Section) 116-1-03

		Rs '000
+1	Category/Object/Item Description	2022
rojec	3	Revised
Sub Project Object Item		Estimate
S O ## ##	Recurrent Expenditure	171,750
	Personal Emoluments	171,730
1001		115,000
1001	Salaries and Wages Other Allowances	55,000
1003		
	Travelling Expenses	500
1102	Foreign	500
	Supplies	650
1201	Stationery and Office Requisites	500
1202	Fuel	150
	Transfers	600
1506	Property Loan Interest to Public	600
	Servants	
	Capital Expenditure	1,250
	Capacity Building	450
2401	Staff Training	450
002	Support Accelerated Investment in Sri	800
	Lanka (SL-USA)	
2509	Other	800
1	7	800
	Total Expenditure	173,000
Total Finance	ring	173,000
Dom	estic	173,000
11 Dom	estic Funds	172,200
17 Forei	gn Finance Associated Costs	800

HEAD - 102 Minister of Finance, Economic Stabilization and National Policies 2 - Development Activities

03 - Economic and Fiscal Mangement Reforms

		Rs '000
#	ਊ Category/Object/Item Description	2022
rojec	8	Revised
Sub Project Object Item	Category/Object/Item Description	Estimate
N O 11	Capital Expenditure	1,567,000
001	Social Safety Nets Project (GOSL/WB)	267,000
2106	Software Development	267,000
	12	262,000
	17	5,000
002	Financial Sector Modernization	500,000
	Project	
2509	Other	500,000
02:	Gentral Bank of Sri Lanka (CBSL)	200,000
	12	200,000
030	Securities and Exchange Commission (SEC)	150,000
	12	150,000
03	I Insurance Regulatory Commission of Sri Lanka (IRCSL)	143,150
	12	143,150
03	7 Central Project Coordination Unit (CPCU)	6,850
	12	4,150
	17	2,700
007	Rolling out of ITMIS Programme to	500,000
	expenditure unit	
2401	Staff Training	33,000
2509	Other	467,000
012	Colombo Port City Development	300,000
2509	Other	300,000
	Total Expenditure	1,567,000
Total Fina	·	1,567,000
	omestic	807,700
	omestic Funds	800,000
	reign Finance Associated Costs	7,700
	reign	759,300
12 Fo	reign Loans	759,300

Head 237 - Department of National Planning Summary

	Rs '000
Description	2022
1	Revised
	Estimate
	Louinwee
Recurrent Expenditure	179,757,670
Personal Emoluments	118,880
Salaries and Wages	72,180
Overtime and Holiday Payments	4,500
Other Allowances	42,200
Travelling Expenses	700
Domestic	700
Supplies	13,980
Stationery and Office Requisites	3,000
Fuel	10,800
Diets and Uniforms	130
Other	50
Maintenance Expenditure	4,500
Vehicles	3,300
Plant and Machinery	1,100
Buildings and Structures	100
Services	17,310
Transport	4,000
Postal and Communication	5,000
Electricity and Water	2,000
Rents and Local Taxes	1,060
Interest Payment for Leased Vehicles	1,600
Lease Rental for Vehicles procured	1.250
Under Operational Leasing	1,250
Other	2,400
Transfers	179,602,300
Welfare Programmes	179,600,000
Property Loan Interest to Public Servants	2,300
Capital Expenditure	9,596,750
Rehabilitation and Improvement of Capital	1,100
Assets	
Buildings and Structures	100
Vehicles	1,000
Acquisition of Capital Assets	6,500
Furniture and Office Equipment	500
Capital Payment for Leased Vehicles	6,000
Capital Transfers	500,000
Development Assistance	500,000
Capacity Building Staff Training	650
	650
Other Capital Expenditure Infrastructure Development	9,088,500
Other	86,000
	9,002,500
Total Expenditure	189,354,420
Total Financing	189,354,420
Domestic	224,420
Foreign	189,130,000

Employment Profile

Category	Approved	Actual
Senior Level	70	45
Tertiary Level	02	01
Secondary Level	52	40
Primary Level	40	32
Other (Casual/Temporary/Contract etc.)	-	-
Total	164	118

Salaries and Allowances for Revised Estimates 2022 are based on actual cadre as at 31.05.2022.

HEAD - 237 Department of National Planning 1 - Operational Activities

01 - Policy Development

		Rs '000
ct	Category/Object/Item Description	2022
Sub Project Object Item		Revised
Sub Pr Object Item		Estimate
6 0 1 1	Recurrent Expenditure	179,719,890
	Personal Emoluments	91,700
1001	Salaries and Wages	56,000
1002	Overtime and Holiday Payments	3,500
1003	Other Allowances	32,200
	Travelling Expenses	500
1101	Domestic	500
	Supplies	11,080
1201	Stationery and Office Requisites	1,000
1202	Fuel	10,000
1203	Diets and Uniforms	80
	Maintenance Expenditure	3,600
1301	Vehicles	2,500
1302	Plant and Machinery	1,000
1303	Buildings and Structures	100
	Services	11,910
1401	Transport	4,000
1402	Postal and Communication	4,000
1404	Rents and Local Taxes	60
1406	Interest Payment for Leased Vehicles	1,600
1408	Lease Rental for Vehicles procured	1,250
	Under Operational Leasing	
1409	Other	1,000
	Transfers	1,100
1506	Property Loan Interest to Public	1,100
010	Servants	122 000 000
019	Restoring Social Stability	133,000,000
1501 021	Welfare Programmes	133,000,000
	Health - Medicine	16,625,000
022	Social Protection	16,625,000 56,525,000
1		56,525,000
023	Agriculture & Food Security <style< td=""><td>36,575,000</td></style<>	36,575,000
020	size="2">	22,070,000
1	2	36,575,000
024	Energy Security	23,275,000
1	2	23,275,000

		Rs '000
75	Category/Object/Item Description	2022
Sub Project Object Item		Revised
Sub Pra Object Item		Estimate
OSO Sub Project Object Item	Food Security and Livelihood	46,600,000
020	Recovery Emergency Assistance	10,000,000
	Project (Budget Proposal 01)	
1501	Welfare Programmes	46,600,000
025	Monthly Samurdhi Allowances	20,728,000
1	2	20,728,000
026	Allowance for elders	2,980,000
1	2	2,980,000
027	Support for low-income Disabled Persons	236,000
1	2	236,000
028	Allowance for Kidney Patients	212,000
1	2	212,000
029	Relief for the affected people from the difficult economic condition	17,354,000
1	2	17,354,000
030	Nutritional Food Package for expectant Mothers	2,650,000
1	2	2,650,000
031	Families identified for immediate relief	2,440,000
1	2	2,440,000
	Capital Expenditure	9,010,600
	Rehabilitation and Improvement of	1,100
	Capital Assets	
2001	Buildings and Structures	100
2003	Vehicles	1,000
	Acquisition of Capital Assets	6,500
2102	Furniture and Office Equipment	500
2108	Capital Payment for Leased Vehicles	6,000
	Capacity Building	500
2401	Staff Training	500
018	Contingent Emergency Response Components (CERCs) for Covid - 19	9,002,500
2509	Other	9,002,500
	2	9,000,000
	7	2,500
	Total Expenditure	188,730,490
Total Financ	•	188,730,490
Dom		130,490
-	estic Funds	127,990
17 Fore	Ign Finance Associated Costs	2,500
Fore	~	188,600,000
	gn Loans	188,600,000
-		

HEAD - 237 Department of National Planning

1 - Operational Activities

02 - Rural Development Programme

			Rs '000
+		ਊ Category/Object/Item Description	2022
rojec		Ö 8	Estimate
Sub Project	Object Item	Category/Object/Item Description	
S	0 1		27 700
		Recurrent Expenditure Personal Emoluments	37,780 27,180
	1001		16,180
	1001	Salaries and Wages	1,000
	1002	Overtime and Holiday Payments Other Allowances	10,000
	1003		200
	1101	Travelling Expenses	
	1101	Domestic	200
	4004	Supplies	2,900
	1201	Stationery and Office Requisites	2,000
	1202	Fuel	800
	1203	Diets and Uniforms	50
	1205	Other	50
		Maintenance Expenditure	900
	1301	Vehicles	800
	1302	Plant and Machinery	100
		Services	5,400
	1402	Postal and Communication	1,000
	1403	Electricity and Water	2,000
	1404	Rents and Local Taxes	1,000
	1409	Other	1,400
		Transfers	1,200
	1506	Property Loan Interest to Public	1,200
		Servants	
		Capital Expenditure	586,150
		Capacity Building	150
	2401	Staff Training	150
002		Food Relief Programme (WFP)	500,000
	2202	Development Assistance	500,000
		13	450,000
		17	50,000
004		Promoting Autonomy, Literacy and	86,000
		Attentiveness through Market	
		Alliance (PALAM/A) Project in Sri	
	2506	Lanka	96 000
	2500	Infrastructure Development 13	86,000 80,000
		13 17	6,000
		Total Expenditure	623,930
Tot	al Fina		623,930
101		mestic	93,930
11		mestic Funds	37,930
17		reign Finance Associated Costs	56,000
		reign	530,000
13		reign Grants	530,000
	го	Cigit Grants	550,000

Head 238 - Department of Fiscal Policy Summary

	Rs '000
Description	2022
	Revised
	Estimate
Recurrent Expenditure	80,480
Personal Emoluments	47,100
Salaries and Wages	26,000
Overtime and Holiday Payments	1,900
Other Allowances	19,200
Travelling Expenses	4,340
Domestic	200
Foreign	4,140
Supplies	6,940
Stationery and Office Requisites	1,800
Fuel	5,080
Diets and Uniforms	60
Maintenance Expenditure	2,900
Vehicles	2,000
Plant and Machinery	400
Buildings and Structures	500
Services	18,200
Transport	3,000
Postal and Communication	1,600
Lease Rental for Vehicles procured	3,000
Under Operational Leasing	3,000
Other	10,600
Transfers	1,000
Property Loan Interest to Public Servants	1,000
Capital Expenditure	625
Acquisition of Capital Assets	500
Furniture and Office Equipment	500
Capacity Building	125
Staff Training	125
Total Expenditure	81,105
Total Financing	81,105
Domestic	81,105

Employment Profile

Category	Approved	Actual
Senior Level	23	16
Tertiary Level	2	1
Secondary Level	22	21
Primary Level	14	11
Other (Casual/Temporary/Contract etc.)		
Total	61	49

HEAD - 238 Department of Fiscal Policy

1 - Operational Activities

01 - Fiscal Management

		Rs '000
+	Category/Object/Item Description	2022
rojec		Revised
Sub Project Object Item		Estimate
S O E	Recurrent Expenditure	80,480
	Personal Emoluments	47,100
1001	Salaries and Wages	26,000
1002	Overtime and Holiday Payments	1,900
1003	Other Allowances	19,200
	Travelling Expenses	4,340
1101	Domestic	200
1102	Foreign	4,140
	Supplies	6,940
1201	Stationery and Office Requisites	1,800
1202	Fuel	5,080
1203	Diets and Uniforms	60
	Maintenance Expenditure	2,900
1301	Vehicles	2,000
1302	Plant and Machinery	400
1303	Buildings and Structures	500
	Services	18,200
1401	Transport	3,000
1402	Postal and Communication	1,600
1408	Lease Rental for Vehicles procured	3,000
	Under Operational Leasing	
1409	Other	10,600
007	Other Services	600
024	Annual Report & Budget	10,000
	Transfers	1,000
1506	Property Loan Interest to Public	1,000
	Servants	
	Capital Expenditure	625
	Acquisition of Capital Assets	500
2102	Furniture and Office Equipment	500
	Capacity Building	125
2401	Staff Training	125
	Total Expenditure	81,105
Total Finance		81,105
	estic	81,105
11 Dom	estic Funds	81,105

Head 239 - Department of External Resources Summary

	Rs '000
Description	2022
·	Revised
	Estimate
Recurrent Expenditure	341,040
Personal Emoluments	104,460
Salaries and Wages	64,000
Overtime and Holiday Payments	1,500
Other Allowances	38,960
Travelling Expenses	10,400
Domestic	400
Foreign	10,000
Supplies	13,080
Stationery and Office Requisites	3,500
Fuel	9,480
Diets and Uniforms	100
Maintenance Expenditure	16,200
Vehicles	5,000
Plant and Machinery	11,200
Services	21,200
Transport	4,800
Postal and Communication	6,000
Rents and Local Taxes	4,500
Interest Payment for Leased Vehicles	1,000
Lease Rental for Vehicles procured Under Operational Leasing	1,900
Other	3,000
Transfers	175,700
Subscriptions and Contributions Fee	174,000
Property Loan Interest to Public Servants	1,700
Capital Expenditure	1,262,825
Rehabilitation and Improvement of Capital	4,200
Assets Puildings and Chrysteres	
Buildings and Structures	200
Plant, Machinery and Equipment Vehicles	1,000
Acquisition of Capital Assets	3,000
Furniture and Office Equipment	5,200
Plant, Machinery and Equipment	500
Software Development	200
Capital Payment for Leased Vehicles	1,500
Capital Transfers	3,000
Transfers Abroad	933,300
Capital Grants to Non-Public Institution	933,100
Capacity Building	200
Staff Training	320,125
	320,125
Total Expenditure	1,603,865
Total Financing	1,603,865
Domestic	1,283,865
Foreign	320,000

Employment Profile

Category	Approved	Actual
Senior Level	57	36
Tertiary Level	5	3
Secondary Level	63	55
Primary Level	31	26
Other (Casual/Temporary/Contract etc.)		
Total	156	120

HEAD - 239 Department of External Resources

1 - Operational Activities

01 - Mobilization, Coordination and Management of External Financing

		Rs '000
#	ਲੂੰ Category/Object/Item Description	2022
rojec t	8	Revised
Sub Project Object Item	Category/Object/Item Description	Estimate
S	Recurrent Expenditure	341,040
	Personal Emoluments	104,460
1001	Salaries and Wages	64,000
1002	Overtime and Holiday Payments	1,500
1003	Other Allowances	38,960
	Travelling Expenses	10,400
1101	Domestic	400
1102	Foreign	10,000
	Supplies	13,080
1201	Stationery and Office Requisites	3,500
1202	Fuel	9,480
1203	Diets and Uniforms	100
	Maintenance Expenditure	16,200
1301	Vehicles	5,000
1302	Plant and Machinery	11,200
	Services	21,200
1401	Transport	4,800
1402	Postal and Communication	6,000
1404	Rents and Local Taxes	4,500
1406	Interest Payment for Leased Vehicles	1,000
1408	Lease Rental for Vehicles procured	1,900
	Under Operational Leasing	
1409	Other	3,000
	Transfers	175,700
1505	Subscriptions and Contributions Fee	174,000
1506	Property Loan Interest to Public	1,700
	Servants	
	Capital Expenditure	1,262,825
	Rehabilitation and Improvement of	4,200
2001	Capital Assets	200
2001	Buildings and Structures	1,000
2002	Plant, Machinery and Equipment Vehicles	3,000
2003		5,200
2102	Acquisition of Capital Assets	500
2102	Furniture and Office Equipment	200
2106	Plant, Machinery and Equipment	1,500
2108	Software Development	3,000
2100	Capital Payment for Leased Vehicles	933,300
2204	Capital Transfers Transfers Abroad	933,100
2204		955,100
2203	Capital Grants to Non-Public Institution	200
	17	200
	Capacity Building	125
2401	Staff Training	125

			Rs '000
#:		ਊ Category/Object/Item Description	2022
rojec		8	Revised
Sub Project	Object Item	Category/Object/Item Description	Estimate
006		Japanese Grant Aid for Human	320,000
		Resources Development Scholarship	
		Programme (JDS)	
2	2401	Staff Training	320,000
		13	320,000
		Total Expenditure	1,603,865
Tota	l Fina	nncing	1,603,865
	Do	omestic	1,283,865
11	Do	omestic Funds	1,283,665
17	Fo	reign Finance Associated Costs	200
	Fo	reign	320,000
13	Fo	reign Grants	320,000

Head 240 - Department of National Budget Summary

	Rs '000
Description	2022
	Revised
	Estimate
Recurrent Expenditure	55,833,270
Personal Emoluments	115,320
Salaries and Wages	69,000
Overtime and Holiday Payments	4,000
Other Allowances	42,320
Travelling Expenses	1,000
Domestic	400
Foreign	600
Supplies	16,900
Stationery and Office Requisites	7,000
Fuel	9,700
Diets and Uniforms	200
Maintenance Expenditure	8,350
Vehicles	6,000
Plant and Machinery	2,250
Buildings and Structures	100
Services	274,700
Transport	5,400
Postal and Communication	2,800
Interest Payment for Leased Vehicles	63,000
Other Transfers	203,500
Welfare Programmes	5,417,000
Development Subsidies	5,015,000
Property Loan Interest to Public Servants	250,000 2,000
Other	150,000
Other Recurrent Expenditure	
Contingency Services	50,000,000 50,000,000
Capital Expenditure	18,431,264
Rehabilitation and Improvement of Capital	10,431,204
Assets	1,500
Vehicles	1,500
Acquisition of Capital Assets	276,000
Furniture and Office Equipment	4,000
Capital Payment for Leased Vehicles	272,000
Capital Transfers	250,000
Development Assistance	250,000
Capacity Building	500
Staff Training	500
Other Capital Expenditure	17,903,264
Contingency Services	17,603,264
Other	300,000
Total Expenditure	74,264,534
Total Financing	74,264,534
Domestic	61,847,534
Foreign	12,417,000

Employment Profile

Category	Approved	Actual
Senior Level	37	30
Tertiary Level	4	3
Secondary Level	68	59
Primary Level	34	30
Other (Casual/Temporary/Contract etc.)		1
Total	143	123

HEAD - 240 Department of National Budget

1 - Operational Activities

01 - Budget Formulation

		Rs '000
# 5	Category/Object/Item Description	2022
rojec	3	Revised
Sub Project Object Item		Estimate
S O H H	Recurrent Expenditure	233,270
	Personal Emoluments	115,320
1001	Salaries and Wages	69,000
1002	Overtime and Holiday Payments	4,000
1003	Other Allowances	42,320
	Travelling Expenses	1,000
1101	Domestic	400
1102	Foreign	600
	Supplies	16,900
1201	Stationery and Office Requisites	7,000
1202	Fuel	9,700
1203	Diets and Uniforms	200
-	Maintenance Expenditure	8,350
1301	Vehicles	6,000
1302	Plant and Machinery	2,250
1303	Buildings and Structures	100
-	Services	74,700
1401	Transport	5,400
1402	Postal and Communication	2,800
1406	Interest Payment for Leased Vehicles	63,000
1409	Other	3,500
	Transfers	17,000
1501	Welfare Programmes	15,000
014	Allowances for July Strikers	15,000
1506	Property Loan Interest to Public	2,000
	Servants	
	Capital Expenditure	278,000
	Rehabilitation and Improvement of Capital Assets	1,500
2003	Vehicles	1,500
	Acquisition of Capital Assets	276,000
2102	Furniture and Office Equipment	4,000
2108	Capital Payment for Leased Vehicles	272,000
010	Vehicles under Financial Leasing Method for Government Agencies	272,000
	Capacity Building	500
2401	Staff Training	500
	Total Expenditure	511,270
Total Finance		511,270
-	estic	511,270
11 Dom	estic Funds	511,270

HEAD - 240 Department of National Budget

2 - Development Activities

02 - Supplementary Support Services and Contingent Liabilities

		Rs '000
Ħ	ਰੋ Category/Object/Item Description	2022
Sub Project Object Item	Category/Object/Item Description	Estimate
Sub Pro Object Item	inan	
8 0 1	Recurrent Expenditure	50,000,000
	Other Recurrent Expenditure	50,000,000
1702	Contingency Services	50,000,000
002	Other Miscellaneous Requirements	50,000,000
	Capital Expenditure	17,603,264
	Other Capital Expenditure	17,603,264
2503	Contingency Services	17,603,264
003	Foreign Funds Related Expenditure	13,327,000
	12	11,467,000
	13	750,000
	14	150,000
	15	25,000
	16	25,000
	17	860,000
0.05	18	50,000
005	Other Contigency Payments	4,276,264
	Total Expenditure	67,603,264
Total Fina	•	67,603,264
	mestic	55,186,264
	mestic Funds	54,276,264
	eign Finance Associated Costs	860,000
	eign Financing Related Domestic Co-	50,000
	ancing	42 447 000
-	eign	12,417,000
	eign Loans	11,467,000
	eign Grants	750,000
	mbursable Foreign Loans	150,000
	mbursable Foreign Grants	25,000
16 Co	unterpart Funds	25,000

HEAD - 240 Department of National Budget 2 - Development Activities

03 - Budget Proposals

	Rs '000
ਦੂ Category/Object/Item Description	2022
	Revised
Category/Object/Item Description Code Co	Estimate
Recurrent Expenditure	5,600,000
Services	200,000
1409 Other	200,000
Transfers	5,400,000
1501 Welfare Programmes	5,000,000
1504 Development Subsidies	250,000
1508 Other	150,000
Capital Expenditure	550,000
Capital Transfers	250,000
2202 Development Assistance	250,000
Other Capital Expenditure	300,000
2509 Other	300,000
Total Expenditure	6,150,000
Total Financing	6,150,000
Domestic	6,150,000
11 Domestic Funds	6,150,000

Head 241 - Department of Public Enterprises Summary

Recurrent Expenditure Personal Emoluments Salaries and Wages Overtime and Holiday Payments Other Allowances Travelling Expenses Domestic Foreign Supplies Stationery and Office Requisites Fuel Diets and Uniforms Maintenance Expenditure Vehicles Plant and Machinery Buildings and Structures	s '000
Recurrent Expenditure Personal Emoluments Salaries and Wages Overtime and Holiday Payments Other Allowances Travelling Expenses Domestic Foreign Supplies Stationery and Office Requisites Fuel Diets and Uniforms Maintenance Expenditure Vehicles Plant and Machinery Buildings and Structures)22
Recurrent Expenditure Personal Emoluments Salaries and Wages Overtime and Holiday Payments Other Allowances Travelling Expenses Domestic Foreign Supplies Stationery and Office Requisites Fuel Diets and Uniforms Maintenance Expenditure Vehicles Plant and Machinery Buildings and Structures	rised
Personal Emoluments Salaries and Wages Overtime and Holiday Payments Other Allowances Travelling Expenses Domestic Foreign Supplies Stationery and Office Requisites Fuel Diets and Uniforms Maintenance Expenditure Vehicles Plant and Machinery Buildings and Structures	mate
Personal Emoluments Salaries and Wages Overtime and Holiday Payments Other Allowances Travelling Expenses Domestic Foreign Supplies Stationery and Office Requisites Fuel Diets and Uniforms Maintenance Expenditure Vehicles Plant and Machinery Buildings and Structures	
Salaries and Wages Overtime and Holiday Payments Other Allowances Travelling Expenses Domestic Foreign Supplies Stationery and Office Requisites Fuel Diets and Uniforms Maintenance Expenditure Vehicles Plant and Machinery Buildings and Structures	603,680
Overtime and Holiday Payments Other Allowances Travelling Expenses Domestic Foreign Supplies Stationery and Office Requisites Fuel Diets and Uniforms Maintenance Expenditure Vehicles Plant and Machinery Buildings and Structures	74,700
Other Allowances Travelling Expenses Domestic Foreign Supplies Stationery and Office Requisites Fuel Diets and Uniforms Maintenance Expenditure Vehicles Plant and Machinery Buildings and Structures	43,500
Travelling Expenses Domestic Foreign Supplies Stationery and Office Requisites Fuel Diets and Uniforms Maintenance Expenditure Vehicles Plant and Machinery Buildings and Structures	2,000
Domestic Foreign Supplies Stationery and Office Requisites Fuel Diets and Uniforms Maintenance Expenditure Vehicles Plant and Machinery Buildings and Structures	29,200
Foreign Supplies Stationery and Office Requisites Fuel Diets and Uniforms Maintenance Expenditure Vehicles Plant and Machinery Buildings and Structures	2,600
Supplies Stationery and Office Requisites Fuel Diets and Uniforms Maintenance Expenditure Vehicles Plant and Machinery Buildings and Structures	600
Stationery and Office Requisites Fuel Diets and Uniforms Maintenance Expenditure Vehicles Plant and Machinery Buildings and Structures	2,000
Fuel Diets and Uniforms Maintenance Expenditure Vehicles Plant and Machinery Buildings and Structures	10,330
Diets and Uniforms Maintenance Expenditure Vehicles Plant and Machinery Buildings and Structures	4,000
Maintenance Expenditure Vehicles Plant and Machinery Buildings and Structures	6,250
Vehicles Plant and Machinery Buildings and Structures	80
Plant and Machinery Buildings and Structures	3,550
Buildings and Structures	3,000
	400
Combine	150
Services	511,000
Transport	5,500
Postal and Communication	2,000
Lease Rental for Vehicles procured	1 000
Under Operational Leasing	1,000
Other	502,500
Transfers	1,500
Property Loan Interest to Public Servants	1,500
Capital Expenditure 13	30,568,500
Acquisition of Capital Assets	3,000
Furniture and Office Equipment	3,000
Acquisition of Financial Assets	30,565,000
Equity Contribution 13	30,565,000
Capacity Building	500
Staff Training	500
Total Expenditure 131	1,172,180
Total Financing 131	1,172,180
<u> </u>	31,172,180

Employment Profile

Category	Approved	Actual
Senior Level	28	23
Tertiary Level	5	5
Secondary Level	33	32
Primary Level	16	15
Other (Casual/Temporary/Contract etc.)		
Total	82	75

HEAD - 241 Department of Public Enterprises

1 - Operational Activities

01 - Administration of Corporate Governance

		Rs '000
+	Category/Object/Item Description	2022
Sub Project Object Item	,	Revised
Sub Pr Object Item		Estimate
Sr. Ol	7	602.600
	Recurrent Expenditure Personal Emoluments	603,680 74,700
1001		
	Salaries and Wages	43,500
1002	Overtime and Holiday Payments	2,000
1003	Other Allowances	29,200
1101	Travelling Expenses	2,600
1101	Domestic	600
1102	Foreign	2,000
	Supplies	10,330
1201	Stationery and Office Requisites	4,000
1202	Fuel	6,250
1203	Diets and Uniforms	80
	Maintenance Expenditure	3,550
1301	Vehicles	3,000
1302	Plant and Machinery	400
1303	Buildings and Structures	150
	Services	511,000
1401	Transport	5,500
1402	Postal and Communication	2,000
1408	Lease Rental for Vehicles procured	1,000
	Under Operational Leasing	
1409	Other	502,500
002	Reimbursement of Dormant Claim for NSB	500,000
099	Other	2,500
	Transfers	1,500
1506	Property Loan Interest to Public	1,500
	Servants	
	Capital Expenditure	130,568,500
	Acquisition of Capital Assets	3,000
2102	Furniture and Office Equipment	3,000
	Acquisition of Financial Assets	130,565,000
2301	Equity Contribution	130,565,000
008	Equity Contribution - NWSDB	22,000,000
009	Equity Contribution - CEB	107,200,000
019	Sri Lanka Rupavahini Corporation	25,000
020	Sri Lanka Broadcasting Corporation	50,000
024	Colombo Lotus Tower Management Company (Pvt) Ltd	500,000
025	Techno Park Development Company Ltd	60,000
026	Equity Contribution - BOC	730,000
	Capacity Building	500
2401	· , ,	500
2401	Staff Training Total Expenditure	131,172,180
Total Einer	-	
Total Finan	estic	131,172,180 131,172,180
	estic Funds	131,172,180
10011	Conc I ariao	101/172/100

Head 242 - Department of Management Services
Summary

	Rs '000
Description	2022
	Revised Estimate
Recurrent Expenditure	117,520
Personal Emoluments	82,200
Salaries and Wages	46,000
Overtime and Holiday Payments	3,000
Other Allowances	33,200
Travelling Expenses	1,500
Domestic	500
Foreign	1,000
Supplies	11,070
Stationery and Office Requisites	2,500
Fuel	8,070
Diets and Uniforms	100
Other	400
Maintenance Expenditure	3,300
Vehicles	2,600
Plant and Machinery	700
Services	17,400
Transport	4,400
Postal and Communication	2,500
Lease Rental for Vehicles procured	8,500
Under Operational Leasing	0,500
Other	2,000
Transfers	2,000
Property Loan Interest to Public Servants	2,000
Other Recurrent Expenditure	50
Implementation of the Official Languages Policy	50
Capital Expenditure	2,400
Rehabilitation and Improvement of Capital Assets	1,200
Buildings and Structures	200
Vehicles	1,000
Acquisition of Capital Assets	600
Furniture and Office Equipment	600
Capacity Building	600
Staff Training	600
Total Expenditure	119,920
Total Financing	119,920
Domestic	119,920
Domeone	117/520

Employment Profile

Category	Approved	Actual
Senior Level	31	19
Tertiary Level	2	2
Secondary Level	44	39
Primary Level	18	16
Other (Casual/Temporary/Contract etc.)		
Total	95	76

HEAD - 242 Department of Management Services

1 - Operational Activities

01 - Human Resource Management

Category/Object/Item Description			Rs '000
Recurrent Expenditure 117,520 Personal Emoluments 82,200 1001 Salaries and Wages 46,000 1002 Overtime and Holiday Payments 3,000 1003 Other Allowances 33,200 Travelling Expenses 1,500 1101 Domestic 500 1102 Foreign 1,000 Supplies 110,000 1201 Stationery and Office Requisites 2,500 1202 Fuel 8,070 1203 Diets and Uniforms 100 1205 Other 400 Maintenance Expenditure 3,300 1301 Vehicles 2,600 1302 Plant and Machinery 700 Services 17,400 1401 Transport 4,400 1402 Postal and Communication 2,500 1408 Lease Rental for Vehicles procured 8,500 Under Operational Leasing 0 Other 2,000 1506 Property Loan Inte	#	ਰੂ Category/Object/Item Description	2022
Recurrent Expenditure 117,520 Personal Emoluments 82,200 1001 Salaries and Wages 46,000 1002 Overtime and Holiday Payments 3,000 1003 Other Allowances 33,200 Travelling Expenses 1,500 1101 Domestic 500 1102 Foreign 1,000 Supplies 110,000 1201 Stationery and Office Requisites 2,500 1202 Fuel 8,070 1203 Diets and Uniforms 100 1205 Other 400 Maintenance Expenditure 3,300 1301 Vehicles 2,600 1302 Plant and Machinery 700 Services 17,400 1401 Transport 4,400 1402 Postal and Communication 2,500 1408 Lease Rental for Vehicles procured 8,500 Under Operational Leasing 0 Other 2,000 1506 Property Loan Inte	rojec t	O ဗ	Revised
Recurrent Expenditure 117,520 Personal Emoluments 82,200 1001 Salaries and Wages 46,000 1002 Overtime and Holiday Payments 3,000 1003 Other Allowances 33,200 Travelling Expenses 1,500 1101 Domestic 500 1102 Foreign 1,000 Supplies 110,000 1201 Stationery and Office Requisites 2,500 1202 Fuel 8,070 1203 Diets and Uniforms 100 1205 Other 400 Maintenance Expenditure 3,300 1301 Vehicles 2,600 1302 Plant and Machinery 700 Services 17,400 1401 Transport 4,400 1402 Postal and Communication 2,500 1408 Lease Rental for Vehicles procured 8,500 Under Operational Leasing 0 Other 2,000 1506 Property Loan Inte	ub P. bjec	unding in a management of the control of the contro	Estimate
Personal Emoluments	S O H		117 520
1001		-	
1002 Overtime and Holiday Payments 3,000 1003 Other Allowances 33,200 Travelling Expenses 1,500 1101 Domestic 500 1102 Foreign 1,000 Supplies 11,070 1201 Stationery and Office Requisites 2,500 1202 Fuel 8,070 1203 Diets and Uniforms 100 1205 Other 4400 Maintenance Expenditure 3,300 1301 Vehicles 2,600 1302 Plant and Machinery 700 Services 117,400 1401 Transport 4,400 1402 Postal and Communication 2,500 1408 Lease Rental for Vehicles procured 10nder Operational Leasing 1409 Other 2,000 Transfers 2,000 Transfers 2,000 1703 Implementation of the Official 50 Languages Policy Capital Expenditure 50 Tother Recurrent Expenditure 50 Capital Expenditure 2,400 Rehabilitation and Improvement of Capital Assets 2,000 Acquisition of Capital Assets 6,000 2401 Staff Training 6,000 Capacity Building 6,000 Total Expenditure 119,920 Total Financing 119,920	1001		
1003 Other Allowances 1,500			
Travelling Expenses 1,500			
1101 Domestic 500 1102 Foreign 1,000 Supplies 11,070 1201 Stationery and Office Requisites 2,500 1202 Fuel 8,070 1203 Diets and Uniforms 100 1205 Other 400 Maintenance Expenditure 3,300 1301 Vehicles 2,600 1302 Plant and Machinery 700 Services 17,400 1401 Transport 4,400 1402 Postal and Communication 2,500 1408 Lease Rental for Vehicles procured 8,500 Under Operational Leasing 2,000 Transfers 2,000 Toff Property Loan Interest to Public 2,000 Servants 50 1506 Property Loan Interest to Public 50 Servants 50 1703 Implementation of the Official 50 Languages Policy 50 Capital Expenditure			
1102 Foreign 1,000	1101		_
Supplies 11,070			
1201 Stationery and Office Requisites 2,500 1202			
1202 Fuel 8,070 1203 Diets and Uniforms 100 1205 Other 400 Maintenance Expenditure 3,300 1301 Vehicles 2,600 1302 Plant and Machinery 700 Services 17,400 1401 Transport 4,400 1402 Postal and Communication 2,500 1408 Lease Rental for Vehicles procured 8,500 Under Operational Leasing 1409 Other 2,000 Transfers 2,000 1506 Property Loan Interest to Public 2,000 Servants Other Recurrent Expenditure 50 1703 Implementation of the Official 50 Languages Policy 2,400 Rehabilitation and Improvement of Capital Assets 2,000 2001 Buildings and Structures 2,400 Acquisition of Capital Assets 6,000 Capacity Building 6,000 Total Expenditure 119,920 Total Financing 119,920 Total Expenditure 119,920 Total Financing 119,920	1201		
1203 Diets and Uniforms 100 1205 Other 400			
1205 Other			
Maintenance Expenditure 3,300			
1301 Vehicles 2,600 1302 Plant and Machinery 700 Services 17,400 1401 Transport 4,400 1402 Postal and Communication 2,500 1408 Lease Rental for Vehicles procured 8,500 Under Operational Leasing 2,000 Transfers 2,000 50 Property Loan Interest to Public 2,000 Servants 50 Other Recurrent Expenditure 50 1703 Implementation of the Official 50 Languages Policy 2,400 Rehabilitation and Improvement of Capital Expenditure 2,400 Rehabilitation and Improvement of Capital Assets 200 2001 Buildings and Structures 200 2003 Vehicles 1,000 Acquisition of Capital Assets 600 2102 Furniture and Office Equipment 600 Capacity Building 600 2401 Staff Training 600 Total Expenditure 119,920	1203		
1302 Plant and Machinery 700 Services 17,400 1401 Transport 4,400 1402 Postal and Communication 2,500 1408 Lease Rental for Vehicles procured 8,500 Under Operational Leasing 1409 Other 2,000 Transfers 2,000 Servants 2,000 Servants 0	1201		,
Services 17,400 1401 Transport 4,400 1402 Postal and Communication 2,500 1408 Lease Rental for Vehicles procured Under Operational Leasing 1409 Other 2,000 Transfers 2,000 1506 Property Loan Interest to Public 2,000 Servants			
1401 Transport 4,400 1402 Postal and Communication 2,500 1408 Lease Rental for Vehicles procured 8,500 Under Operational Leasing 2,000 1409 Other 2,000 Transfers 2,000 1506 Property Loan Interest to Public 2,000 Servants Other Recurrent Expenditure 50 1703 Implementation of the Official 50 Languages Policy 2,400 Rehabilitation and Improvement of 1,200 Capital Assets 200 2001 Buildings and Structures 200 2003 Vehicles 1,000 Acquisition of Capital Assets 600 2102 Furniture and Office Equipment 600 Capacity Building 600 2401 Staff Training 600 Total Expenditure 119,920 Total Financing 119,920 Domestic 119,920	1302	<u> </u>	
1402 Postal and Communication 2,500 1408 Lease Rental for Vehicles procured Under Operational Leasing 8,500 1409 Other 2,000 Transfers 2,000 1506 Property Loan Interest to Public Servants 2,000 Other Recurrent Expenditure 50 1703 Implementation of the Official Languages Policy 50 Capital Expenditure 2,400 Rehabilitation and Improvement of Capital Assets 1,200 2001 Buildings and Structures 200 2003 Vehicles 1,000 Acquisition of Capital Assets 600 2102 Furniture and Office Equipment 600 Capacity Building 600 2401 Staff Training 600 Total Expenditure 119,920 Total Financing 119,920 Domestic	1 401		
1408 Lease Rental for Vehicles procured Under Operational Leasing 8,500 1409 Other 2,000 Transfers 2,000 1506 Property Loan Interest to Public Servants 2,000 Other Recurrent Expenditure 50 1703 Implementation of the Official Languages Policy 50 Capital Expenditure 2,400 Rehabilitation and Improvement of Capital Assets 1,200 2001 Buildings and Structures 200 2003 Vehicles 1,000 Acquisition of Capital Assets 600 2102 Furniture and Office Equipment 600 Capacity Building 600 2401 Staff Training 600 Total Expenditure 119,920 Total Financing 119,920 Domestic		*	
Under Operational Leasing 2,000			
1409 Other 2,000 Transfers 2,000 1506 Property Loan Interest to Public Servants 2,000 Other Recurrent Expenditure 50 1703 Implementation of the Official Languages Policy 50 Capital Expenditure 2,400 Rehabilitation and Improvement of Capital Assets 200 2001 Buildings and Structures 200 2003 Vehicles 1,000 Acquisition of Capital Assets 600 2102 Furniture and Office Equipment 600 Capacity Building 600 2401 Staff Training 600 Total Expenditure 119,920 Total Financing 119,920 Domestic 119,920	1408	-	8,500
Transfers 2,000 1506 Property Loan Interest to Public Servants 2,000 Other Recurrent Expenditure 50 1703 Implementation of the Official Languages Policy 50 Capital Expenditure 2,400 Rehabilitation and Improvement of Capital Assets 1,200 2001 Buildings and Structures 200 2003 Vehicles 1,000 Acquisition of Capital Assets 600 2102 Furniture and Office Equipment 600 Capacity Building 600 2401 Staff Training 600 Total Expenditure 119,920 Total Financing 119,920 Domestic 119,920	1/109		2,000
1506 Property Loan Interest to Public Servants 2,000 Other Recurrent Expenditure 50 1703 Implementation of the Official Languages Policy 50 Capital Expenditure 2,400 Rehabilitation and Improvement of Capital Assets 1,200 2001 Buildings and Structures 200 2003 Vehicles 1,000 Acquisition of Capital Assets 600 2102 Furniture and Office Equipment 600 Capacity Building 600 2401 Staff Training 600 Total Expenditure 119,920 Total Expenditure 119,920 Domestic			
Servants	1506		•
Other Recurrent Expenditure 50 1703 Implementation of the Official Languages Policy 50 Capital Expenditure 2,400 Rehabilitation and Improvement of Capital Assets 1,200 2001 Buildings and Structures 200 2003 Vehicles 1,000 Acquisition of Capital Assets 600 2102 Furniture and Office Equipment 600 Capacity Building 600 2401 Staff Training 600 Total Expenditure 119,920 Total Financing 119,920 Domestic 119,920	1300		2,000
1703 Implementation of the Official Languages Policy 50 Capital Expenditure 2,400 Rehabilitation and Improvement of Capital Assets 1,200 2001 Buildings and Structures 200 2003 Vehicles 1,000 Acquisition of Capital Assets 600 2102 Furniture and Office Equipment 600 Capacity Building 600 Total Expenditure 119,920 Total Financing 119,920 Domestic 119,920			50
Languages Policy Capital Expenditure 2,400 Rehabilitation and Improvement of Capital Assets 1,200 2001 Buildings and Structures 200 2003 Vehicles 1,000 Acquisition of Capital Assets 600 2102 Furniture and Office Equipment 600 Capacity Building 600 2401 Staff Training 600 Total Expenditure 119,920 Total Financing 119,920 Domestic 119,920	1703		
Capital Expenditure 2,400 Rehabilitation and Improvement of Capital Assets 1,200 2001 Buildings and Structures 200 2003 Vehicles 1,000 Acquisition of Capital Assets 600 2102 Furniture and Office Equipment 600 Capacity Building 600 2401 Staff Training 600 Total Expenditure 119,920 Total Financing 119,920 Domestic 119,920		-	
Rehabilitation and Improvement of Capital Assets 1,200 2001 Buildings and Structures 200 2003 Vehicles 1,000 Acquisition of Capital Assets 600 2102 Furniture and Office Equipment 600 Capacity Building 600 2401 Staff Training 600 Total Expenditure 119,920 Total Financing 119,920 Domestic 119,920			2,400
2001 Buildings and Structures 200 2003 Vehicles 1,000 Acquisition of Capital Assets 600 2102 Furniture and Office Equipment 600 Capacity Building 600 2401 Staff Training 600 Total Expenditure 119,920 Total Financing 119,920 Domestic 119,920			1,200
2003 Vehicles 1,000 Acquisition of Capital Assets 600 2102 Furniture and Office Equipment 600 Capacity Building 600 2401 Staff Training 600 Total Expenditure 119,920 Total Financing 119,920 Domestic 119,920		_	
Acquisition of Capital Assets 600 2102 Furniture and Office Equipment 600 Capacity Building 600 2401 Staff Training 600 Total Expenditure 119,920 Total Financing 119,920 Domestic 119,920	2001	Buildings and Structures	200
2102 Furniture and Office Equipment 600 Capacity Building 600 2401 Staff Training 600 Total Expenditure 119,920 Total Financing 119,920 Domestic 119,920	2003	Vehicles	1,000
Capacity Building 600 2401 Staff Training 600 Total Expenditure 119,920 Total Financing 119,920 Domestic 119,920		Acquisition of Capital Assets	600
2401 Staff Training 600 Total Expenditure 119,920 Total Financing 119,920 Domestic 119,920	2102	Furniture and Office Equipment	600
Total Expenditure119,920Total Financing119,920Domestic119,920		Capacity Building	600
Total Financing 119,920 Domestic 119,920	2401	Staff Training	600
Domestic 119,920		Total Expenditure	119,920
	Total Finar	ncing	119,920
11 Domestic Funds 119,920	Doi	nestic	119,920
	11 Dor	nestic Funds	119,920

Head 243 - Department of Development Finance Summary

	Rs '000
Description	2022
	Revised
	Estimate
Recurrent Expenditure	20,872,580
Personal Emoluments	46,100
Salaries and Wages	27,200
Overtime and Holiday Payments	700
Other Allowances	18,200
Travelling Expenses	750
Domestic	250
Foreign	500
Supplies	6,650
Stationery and Office Requisites	2,500
Fuel	4,100
Diets and Uniforms	50
Maintenance Expenditure	2,350
Vehicles	2,000
Plant and Machinery	350
Services	4,000
Postal and Communication	1,500
Other	2,500
Transfers	20,812,730
Welfare Programmes	6,196,730
Development Subsidies	14,555,300
Property Loan Interest to Public Servants	700
Other	60,000
Capital Expenditure	18,740,505
Rehabilitation and Improvement of Capital Assets	300
Vehicles	300
Acquisition of Capital Assets	10,500
Furniture and Office Equipment	500
Buildings and Structures	10,000
Capital Transfers	933,000
Development Assistance	933,000
Acquisition of Financial Assets	17,785,000
On-Lending	17,785,000
Capacity Building	125
Staff Training	125
Other Capital Expenditure	11,580
Other	11,580
Total Expenditure	39,613,085
Total Financing	39,613,085
Domestic	20,901,345
	18,711,740
Foreign	10,/11,/40

Employment Profile

Category	Approved	Actual
Senior Level	21	16
Tertiary Level	1	1
Secondary Level	23	23
Primary Level	12	11
Other (Casual/Temporary/Contract etc.)		
Total	57	51

HEAD - 243 Department of Development Finance

1 - Operational Activities

01 - General Administration

		or - General Aummistration	Pa 1000
		ਦੋ Category/Object/Item Description	Rs '000 2022
ject		Category/Object/Item Description	Revised
Sub Project	Object Item	ance	Estimate
Sul	Objec Item		
		Recurrent Expenditure	20,872,580
		Personal Emoluments	46,100
	1001	Salaries and Wages	27,200
	1002	Overtime and Holiday Payments	700
	1003	Other Allowances	18,200
	1101	Travelling Expenses	750
	1101	Domestic	250
	1102	Foreign	500
	1001	Supplies	6,650
	1201	Stationery and Office Requisites	2,500
	1202 1203	Fuel District All Heiferen	4,100
	1203	Diets and Uniforms	50
	1001	Maintenance Expenditure	2,350
	1301	Vehicles Plant and Markings	2,000 350
	1302	Plant and Machinery	
	1402	Services	4,000
	1402 1409	Postal and Communication	1,500
	1409	Other	2,500
	1506	Transfers	700 700
	1506	Property Loan Interest to Public Servants	700
001		New Comprehensive Rural Credit	85,000
001		Scheme	00,000
	1504	Development Subsidies	85,000
004		Interest Subsidy for Socially	10,000
		Reintegrated Trainees Loan	
	1504	Development Subsidies	10,000
006		Interest Subsidy for the Loan Scheme	15,000
		of Media Personnel and Artists	
	1504	Development Subsidies	15,000
010		Interest Difference on Senior Citizen's	10,000,000
	1504	Bank Accounts	10,000,000
010	1504	Development Subsidies	10,000,000
012		Warehouse Operations Management System	60,000
	1508	Other	60,000
024		Interest subsidy for the home stay	40,000
024		Programme	10,000
	1504	Development Subsidies	40,000
025		Low interest credit Scheme by the	200,000
		National Savings Bank for middle	
		income home buyers	
	1504	Development Subsidies	200,000
028		Ran Aswenna Loan Scheme	735,000
	1504	Development Subsidies	735,000
029		Govi Nawoda Loan Scheme	80,000
	1504	Development Subsidies	80,000
030		Diri Sawiya Loan Scheme	14,000
	1504	Development Subsidies	14,000

			Rs '000
*		ਊ Category/Object/Item Description	2022
Sub Project	.	Category/Object/Item Description	Revised
ab P.	Object Item	ua u	Estimate
<u>5</u>	0 #	Jaya Isura Loan Scheme	1,550,000
031	1504	Development Subsidies	1,550,000
032		Soduru Piyasa Loan Scheme	180,000
032	1504	Development Subsidies	180,000
033	1001	Madya Aruna Loan Scheme	10,000
033	1504	Development Subsidies	10,000
034	1001	Riya Shakthi Loan Scheme	85,000
034	1504	Development Subsidies	85,000
035	1001	Arabuma Credit Scheme	22,000
033	1504		22,000
036	1504	Development Subsidies Rivi Bala Savi Loan Scheme	12,000
030	1504		12,000
037	1504	Development Subsidies	2,300
037	1504	"City Ride" Loan Scheme	2,300
038	1304	Development Subsidies Ma Fotons Long Colomb	
036	1504	My Future Loan Scheme	48,000 48,000
020	1304	Development Subsidies	·
039	1504	"Sigithi Pasala" Loan Scheme	2,000
040	1504	Development Subsidies	2,000
040	1504	Rakawarana Loan Scheme	2,000
0.10	1504	Development Subsidies	2,000
042	1504	Sihina Maliga Loan Scheme	85,000
0.40	1504	Development Subsidies	85,000
043	1504	Working Capital Loan Scheme	10,000
044	1504	Development Subsidies	10,000
044	1504	Sancharaka Podda Loan Scheme	18,000
0.4.6	1504	Development Subsidies	18,000
046		Reimbursement of Additional Interest	1,000,000
		paid by the Central Bank on Special Deposit Accounts (SDA)	
	1504	Development Subsidies	1,000,000
049		Incentive Paid on Inward Workers'	6,196,730
		Remittances	
	1501	Welfare Programmes	6,196,730
050		Write-off the state bank loans of	350,000
		farmers who were affected by the crop	
	1504	damage	250,000
	1504	Development Subsidies	350,000
		Capital Expenditure	925
		Rehabilitation and Improvement of Capital Assets	300
	2003	Vehicles	300
		Acquisition of Capital Assets	500
	2102	Furniture and Office Equipment	500
		Capacity Building	125
	2401	Staff Training	125
		Total Expenditure	20,873,505
Tof	al Fina	-	20,873,505
100		mestic	20,873,505
11		mestic Funds	20,873,505

HEAD - 243 Department of Development Finance 2 - Development Activities

02 - Small, Medium and Micro Enterprise Development

			Rs '000
ಕ		ਰੂੰ Category/Object/Item Description	2022
roje	. .	g O	Revised
Sub Project	Object Item	Category/Object/Item Description	Estimate
		Capital Expenditure	18,739,580
015		Promotion of SME Sector - (GOSL	450,000
		GTZ)	
	2202	Development Assistance	450,000
		13	440,000
		17	10,000
018		SME Credit Line (GOSL/ADB)	6,275,080
	2202	Development Assistance	483,000
		13	483,000
	2302	On-Lending	5,785,000
		12	5,785,000
	2509	Other	7,080
		13	3,740
04.0		17	3,340
019		Construction of Three Warehouses	10,000
_	2104	Buildings and Structures	10,000
020		Solar Power Generation Project (ADB/GOSL)	2,004,500
	2302	On-Lending	2,000,000
		12	2,000,000
	2509	Other	4,500
		17	4,500
034		Establish a SME Guarantee Scheme	10,000,000
	2302	On-Lending	10,000,000
		12	10,000,000
		Total Expenditure	18,739,580
To	tal Fina	•	18,739,580
_		mestic	27,840
11		mestic Funds	10,000
17		reign Finance Associated Costs	17,840
		reign	18,711,740
12		reign Loans	17,785,000
13	Fo	reign Grants	926,740

Head 244 - Department of Trade and Investment Policy Summary

	Rs '000
Description	2022
	Revised
	Estimate
Recurrent Expenditure	59,498
Personal Emoluments	44,700
Salaries and Wages	28,000
Overtime and Holiday Payments	700
Other Allowances	16,000
Travelling Expenses	1,100
Domestic	100
Foreign	1,000
Supplies	4,198
Stationery and Office Requisites	1,400
Fuel	2,748
Diets and Uniforms	50
Maintenance Expenditure	2,300
Vehicles	1,800
Plant and Machinery	500
Services	6,200
Transport	1,200
Postal and Communication	1,000
Other	4,000
Transfers	1,000
Property Loan Interest to Public Servants	1,000
Capital Expenditure	2,225
Rehabilitation and Improvement of Capital	50
Assets	50
Buildings and Structures	50
Acquisition of Capital Assets	2,100
Furniture and Office Equipment	100
Plant, Machinery and Equipment	1,000
Software Development	1,000
Capacity Building	75
Staff Training	75
Гotal Expenditure	61,723
Fotal Financing	61,723
Domestic	61,723

Employment Profile

Category	Approved	Actual
Senior Level	17	16
Tertiary Level	4	3
Secondary Level	28	26
Primary Level	15	11
Other (Casual/Temporary/Contract etc.)		
Total	64	56

HEAD - 244 Department of Trade and Investment Policy

1 - Operational Activities

01 - Trade and Investment Policy Development

		Rs '000
Ħ	© Category/Object/Item Description	2022
rojec t	O 90	Revised
Sub Project Object Item	Category/Object/Item Description	Estimate
S	Recurrent Expenditure	59,498
	Personal Emoluments	44,700
1001	Salaries and Wages	28,000
1002	Overtime and Holiday Payments	700
1003	Other Allowances	16,000
	Travelling Expenses	1,100
1101	Domestic	100
1102	Foreign	1,000
	Supplies	4,198
1201	Stationery and Office Requisites	1,400
1202	Fuel	2,748
1203	Diets and Uniforms	50
	Maintenance Expenditure	2,300
1301	Vehicles	1,800
1302	Plant and Machinery	500
	Services	6,200
1401	Transport	1,200
1402	Postal and Communication	1,000
1409	Other	4,000
-	Transfers	1,000
1506	Property Loan Interest to Public	1,000
	Servants	
	Capital Expenditure	2,225
	Rehabilitation and Improvement of Capital Assets	50
2001	Buildings and Structures	50
	Acquisition of Capital Assets	2,100
2102	Furniture and Office Equipment	100
2103	Plant, Machinery and Equipment	1,000
2106	Software Development	1,000
	Capacity Building	75
2401	Staff Training	75
Total Expenditure		61,723
Total Financing		61,723
	nestic	61,723
11 Dor	mestic Funds	61,723

Head 245 - Department of Public Finance Summary

	Rs '000
Description	2022
	Revised
	Estimate
Recurrent Expenditure	86,990
Personal Emoluments	63,100
Salaries and Wages	39,600
Overtime and Holiday Payments	1,500
Other Allowances	22,000
Travelling Expenses	250
Domestic	200
Foreign	50
Supplies	8,690
Stationery and Office Requisites	1,400
Fuel	7,240
Diets and Uniforms	50
Maintenance Expenditure	2,500
Vehicles	1,500
Plant and Machinery	1,000
Services	11,450
Transport	5,500
Postal and Communication	2,200
Interest Payment for Leased Vehicles	1,750
Other	2,000
Transfers	1,000
Property Loan Interest to Public Servants	1,000
Capital Expenditure	6,100
Rehabilitation and Improvement of Capital	50
Assets	30
Plant, Machinery and Equipment	50
Acquisition of Capital Assets	5,800
Capital Payment for Leased Vehicles	5,800
Capacity Building	250
Staff Training	250
Total Expenditure	93,090
Total Financing	93,090
Domestic	93,090

Employment Profile

Category	Approved	Actual
Senior Level	30	22
Tertiary Level	2	2
Secondary Level	32	28
Primary Level	16	12
Other (Casual/Temporary/Contract etc.)		
Total	80	64

HEAD - 245 Department of Public Finance

1 - Operational Activities

01 - Public Financial Management

		Rs '000
#	ਰੈ Category/Object/Item Description	2022
Sub Project Object Item	Category/Object/Item Description	Revised Estimate
S	Recurrent Expenditure	86,990
	Personal Emoluments	63,100
1001	Salaries and Wages	39,600
1002	Overtime and Holiday Payments	1,500
1003	Other Allowances	22,000
	Travelling Expenses	250
1101	Domestic	200
1102	Foreign	50
	Supplies	8,690
1201	Stationery and Office Requisites	1,400
1202	Fuel	7,240
1203	Diets and Uniforms	50
	Maintenance Expenditure	2,500
1301	Vehicles	1,500
1302	Plant and Machinery	1,000
	Services	11,450
1401	Transport	5,500
1402	Postal and Communication	2,200
1406	Interest Payment for Leased Vehicles	1,750
1409	Other	2,000
	Transfers	1,000
1506	Property Loan Interest to Public	1,000
	Servants	
	Capital Expenditure	6,100
	Rehabilitation and Improvement of Capital Assets	50
2002	Plant, Machinery and Equipment	50
	Acquisition of Capital Assets	5,800
2108	Capital Payment for Leased Vehicles	5,800
	Capacity Building	250
2401	Staff Training	250
	Total Expenditure	93,090
Total Finar	ncing	93,090
Doi	nestic	93,090
11 Dor	mestic Funds	93,090

Head 246 - Department of Inland Revenue Summary

	Rs '000
Description	2022
	Revised
	Estimate
Recurrent Expenditure	4,662,405
Personal Emoluments	3,465,000
Salaries and Wages	1,526,000
Overtime and Holiday Payments Other Allowances	20,000
	1,919,000
Travelling Expenses Domestic	20,000
	10,000
Foreign	10,000
Supplies Stationery and Office Requisites	237,400
Fuel	120,000 116,400
Diets and Uniforms	1,000
Maintenance Expenditure	199,130
Vehicles	17,400
Plant and Machinery	168,200
Buildings and Structures	13,530
Services	702,470
Transport	69,570
Postal and Communication	140,000
Electricity and Water	110,000
Rents and Local Taxes	142,500
Interest Payment for Leased Vehicles	7,000
Lease Rental for Vehicles procured	
Under Operational Leasing	43,300
Other	190,100
Transfers	38,405
Subscriptions and Contributions Fee	5,000
Property Loan Interest to Public Servants	33,405
Capital Expenditure	1,521,570
Rehabilitation and Improvement of Capital Assets	84,000
Buildings and Structures	80,000
Vehicles	4,000
Acquisition of Capital Assets	1,386,570
Furniture and Office Equipment	30,000
Software Development	1,340,000
Capital Payment for Leased Vehicles	16,570
Capacity Building	51,000
Staff Training	51,000
Total Expenditure	6,183,975
Total Financing	6,183,975
Domestic	6,183,975
Domeone	0,130/5/10

Employment Profile

Category	Approved	Actual
Senior Level	1257	1019
Tertiary Level	60	34
Secondary Level	1055	985
Primary Level	496	439
Other (Casual/Temporary/Contract etc.)		
Total	2868	2477

HEAD - 246 Department of Inland Revenue

1 - Operational Activities

01 - Tax Administration

		Rs '000
	Category/Object/Item Description	2022
Sub Project Object Item		Revised
Sub Pr Object Item		Estimate
Su O O B	•	4 662 402
	Recurrent Expenditure Personal Emoluments	4,662,405
1001		3,465,000
1001	Salaries and Wages	1,526,000
1002	Overtime and Holiday Payments	20,000
1003 001	Other Allowances	1,919,000
001	Incentive	1,150,000
002	Cost of Living Allowance	764,000
	Holiday Warrants	5,000
1101	Travelling Expenses	20,000
1101	Domestic	10,000
1102	Foreign	10,000
	Supplies	237,400
1201	Stationery and Office Requisites	120,000
1202	Fuel	116,400
1203	Diets and Uniforms	1,000
	Maintenance Expenditure	199,130
1301	Vehicles	17,400
1302	Plant and Machinery	168,200
1303	Buildings and Structures	13,530
	Services	702,470
1401	Transport	69,570
1402	Postal and Communication	140,000
1403	Electricity and Water	110,000
1404	Rents and Local Taxes	142,500
1406	Interest Payment for Leased Vehicles	7,000
1408	Lease Rental for Vehicles procured	43,300
	Under Operational Leasing	
1409	Other	190,100
007	Other Services	55,000
016	Advertisements	4,000
017	Cleaning Services	38,100
027	Rewards	25,000
028	Seminars / Conferences	15,000
037	Security Service & Other	53,000
	Transfers	38,405
1505	Subscriptions and Contributions Fee	5,000
1506	Property Loan Interest to Public	33,405
	Servants	
	Capital Expenditure	1,521,570
	Rehabilitation and Improvement of	84,000
2001	Capital Assets	22
2001	Buildings and Structures	80,000
033	Head Office	30,000
034	Regional Office	50,000
2003	Vehicles	4,000

		Rs '000
:t ode	Category/Object/Item Description	2022
rojec t		Revised
Sub Project Object Item Finance Code		Estimate
	Acquisition of Capital Assets	46,570
2102	Furniture and Office Equipment	30,000
2108	Capital Payment for Leased Vehicles	16,570
	Capacity Building	51,000
2401	Staff Training	51,000
001	Revenue Administration Management	1,340,000
	Information System	
2106	Software Development	1,340,000
	Total Expenditure	6,183,975
Total Finance	ing	6,183,975
Dome	estic	6,183,975
11 Dome	estic Funds	6,183,975

Head 247 - Sri Lanka Customs Summary

	Rs '000
Description	2022
1	Revised
	Estimate
Recurrent Expenditure	3,622,033
Personal Emoluments	2,418,000
Salaries and Wages	1,250,000
Overtime and Holiday Payments	17,000
Other Allowances	1,151,000
Travelling Expenses	80,500
Domestic	80,000
Foreign	500
Supplies	355,000
Stationery and Office Requisites	75,000
Fuel	100,000
Diets and Uniforms	100,000
Other	80,000
Maintenance Expenditure	294,000
Vehicles	40,000
Plant and Machinery	174,000
Buildings and Structures	80,000
Services	420,800
Transport	15,000
Postal and Communication	75,000
Electricity and Water	130,000
Rents and Local Taxes	46,800
Lease Rental for Vehicles procured	24,000
Under Operational Leasing	34,000
Other	120,000
Transfers	22,000
Subscriptions and Contributions Fee	7,000
Property Loan Interest to Public Servants	15,000
Other Recurrent Expenditure	31,733
Losses and Write Off	31,733
Capital Expenditure	1,558,625
Rehabilitation and Improvement of Capital	68,500
Assets	
Buildings and Structures	60,000
Plant, Machinery and Equipment	3,000
Vehicles	5,500
Acquisition of Capital Assets	1,490,000
Furniture and Office Equipment	15,000
Plant, Machinery and Equipment	1,475,000
Capacity Building	125
Staff Training	125
Total Expenditure	5,180,658
Total Financing	5,180,658
Domestic	5,180,658

Category	Approved	Actual
Senior Level	710	330
Tertiary Level	876	786
Secondary Level	987	741
Primary Level	502	482
Other (Casual/Temporary/Contract etc.)		
Total	3075	2339

HEAD - 247 Sri Lanka Customs

1 - Operational Activities

01 - Customs Administration

		Rs '000
t .	୍ଟ୍ର Category/Object/Item Description	2022
rojec t	S	Revised
Sub Project Object Item	Category/Object/Item Description	Estimate
SOUTH	Recurrent Expenditure	3,622,033
	Personal Emoluments	2,418,000
1001	Salaries and Wages	1,250,000
1002	Overtime and Holiday Payments	17,000
1003	Other Allowances	1,151,000
004	Cost of Living and Other Allowances	451,000
005	Incentive	700,000
-	Travelling Expenses	80,500
1101	Domestic	80,000
1102	Foreign	500
	Supplies	355,000
1201	Stationery and Office Requisites	75,000
1202	Fuel	100,000
1203	Diets and Uniforms	100,000
1205	Other	80,000
	Maintenance Expenditure	194,000
1301	Vehicles	40,000
1302	Plant and Machinery	74,000
1303	Buildings and Structures	80,000
	Services	380,800
1401	Transport	15,000
1402	Postal and Communication	75,000
1403	Electricity and Water	110,000
1404	Rents and Local Taxes	46,800
1408	Lease Rental for Vehicles procured	34,000
4.400	Under Operational Leasing	400.000
1409	Other	100,000
007	Other Services	20,000
017	Cleaning Services	40,000
018	Security Services	35,000
093	Payments for Container movement Tracking & monitoring system	5,000
	Transfers	22,000
1505	Subscriptions and Contributions Fee	7,000
1506	Property Loan Interest to Public	15,000
	Servants	
•	Other Recurrent Expenditure	31,733
1701	Losses and Write Off	31,733
001	Rehabilitation and Maintenance of the ASYCUDA IT System	100,000
1302	Plant and Machinery	100,000
003	New Container Scanning Project	40,000
1403	Electricity and Water	20,000
1409	Other	20,000
099	Other	20,000

		Rs '000
#	Category/Object/Item Description	2022
rojec	Ö 8	Estimate
Sub Project Object Item	Category/Object/Item Description	
	Capital Expenditure	1,558,625
	Rehabilitation and Improvement of	68,500
	Capital Assets	
2001	Buildings and Structures	60,000
2002	Plant, Machinery and Equipment	3,000
2003	Vehicles	5,500
	Acquisition of Capital Assets	1,490,000
2102	Furniture and Office Equipment	15,000
2103	Plant, Machinery and Equipment	1,475,000
	Capacity Building	125
2401	Staff Training	125
	Total Expenditure	5,180,658
Total Fina	ncing	5,180,658
Do	mestic	5,180,658
11 Doi	mestic Funds	5,180,658

Head 248 - Department of Excise Summary

Description	2022
Description	2022
	Revised
	Estimate
Recurrent Expenditure	1,824,550
Personal Emoluments	1,081,300
Salaries and Wages	613,300
Overtime and Holiday Payments	10,000
Other Allowances	458,000
Travelling Expenses	56,000
Domestic	55,000
Foreign	1,000
Supplies	114,000
Stationery and Office Requisites	30,000
Fuel	60,000
Diets and Uniforms	12,000
Other	12,000
Maintenance Expenditure	48,000
Vehicles	40,000
Plant and Machinery	4,000
Buildings and Structures	4,000
Services	516,250
Transport	2,500
Postal and Communication	20,000
Electricity and Water	25,000
Rents and Local Taxes	30,000
Interest Payment for Leased Vehicles	22,750
Other	416,000
Transfers	9,000
Property Loan Interest to Public Servants	9,000
Capital Expenditure	197,000
Rehabilitation and Improvement of Capital	E1 E00
Assets	51,500
Buildings and Structures	30,000
Plant, Machinery and Equipment	1,500
Vehicles	20,000
Acquisition of Capital Assets	143,000
Furniture and Office Equipment	15,000
Software Development	100,000
Capital Payment for Leased Vehicles	28,000
Capacity Building	2,500
Staff Training	2,500
Total Expenditure	2,021,550
Total Financing	2,021,550
Domestic	2,021,550

Employment Profile

Category	Approved	Actual
Senior Level	68	32
Tertiary Level	381	330
Secondary Level	1048	868
Primary Level	142	85
Other (Casual/Temporary/Contract etc.)		
Total	1639	1315

HEAD - 248 Department of Excise

1 - Operational Activities

01 - Administration of Excise Tax Ordinance & Tobacco Tax and Regulation of Liquor Industry

Catagory Oking (Them Description	
Category/Object/Item Description	2022
roje Ce C	Revised
Category/Object/Item Description Finance Code Estimate	
Recurrent Expenditure	1,824,550
Personal Emoluments	1,081,300
1001 Salaries and Wages	613,300
1002 Overtime and Holiday Payments	10,000
1003 Other Allowances	458,000
004 Cost of Living and Other Allowances	258,000
005 Incentive	200,000
Travelling Expenses	56,000
1101 Domestic	55,000
1102 Foreign	1,000
Supplies	114,000
1201 Stationery and Office Requisites	30,000
1202 Fuel	60,000
1203 Diets and Uniforms	12,000
1205 Other	12,000
Maintenance Expenditure	48,000
1301 Vehicles	40,000
1302 Plant and Machinery	4,000
1303 Buildings and Structures	4,000
Services	516,250
1401 Transport	2,500
1402 Postal and Communication	20,000
1403 Electricity and Water	25,000
1404 Rents and Local Taxes	30,000
1406 Interest Payment for Leased Vehicles	22,750
1409 Other	416,000
031 Fool proof sticker	378,000
099 Other	38,000
Transfers	9,000
1506 Property Loan Interest to Public	9,000
Servants	
Capital Expenditure	197,000
Rehabilitation and Improvement of	51,500
Capital Assets	
2001 Buildings and Structures	30,000
2002 Plant, Machinery and Equipment	1,500
2003 Vehicles	20,000
Acquisition of Capital Assets	43,000
2102 Furniture and Office Equipment	15,000
2108 Capital Payment for Leased Vehicles	28,000
Capacity Building	2,500
2401 Staff Training	2,500
002 Excise Revenue Management System (EDSL)	100,000
2106 Software Development	100,000
Total Expenditure	2,021,550
Total Financing	
Domestic	
11 Domestic Funds	2,021,550

Head 249 - Department of Treasury Operations Summary

	Rs '000
Description	2022
•	Revised
	Estimate
Degrament Evnenditure	1 202 225 014
Recurrent Expenditure Personal Emoluments	1,392,335,014
Salaries and Wages	100,180 56,000
Overtime and Holiday Payments	2,000
Other Allowances	42,180
Travelling Expenses	1,300
Domestic	300
Foreign	1,000
Supplies	10,700
Stationery and Office Requisites	5,000
Fuel	5,600
Diets and Uniforms	100
Maintenance Expenditure	4,850
Vehicles	4,000
Plant and Machinery	650
Buildings and Structures	200
Services	11,508,000
Transport	3,000
Postal and Communication	2,000
Interest Payment for Leased Vehicles	1,800
Other	11,501,200
Transfers	1,360,000
Public Institutions (Personal	
Emoluments)	350,000
Subscriptions and Contributions Fee	1,008,000
Property Loan Interest to Public Servants	2,000
Interest Payments and Discounts	1,379,349,984
Interest Payment for Domestic Debt	885,349,984
Interest Payment for Foreign Debt	124,000,000
Discounts on Treasury Bills and	370,000,000
Treasury Bonds	10 200
Capital Expenditure Rehabilitation and Improvement of Capital	10,300
Assets	1,500
Buildings and Structures	100
Plant, Machinery and Equipment	1,100
Vehicles	300
Acquisition of Capital Assets	8,550
Furniture and Office Equipment	1,500
Capital Payment for Leased Vehicles	7,050
Capacity Building	250
Staff Training	250
Public Debt Amortization	1,510,470,000
Public Debt Repayments	1,510,470,000
Domestic	1,135,470,000
Foreign	375,000,000
Total Expenditure	2,902,815,314
Total Financing	2,902,815,314
Domestic	2,902,815,314

Category	Approved	Actual
Senior Level	26	18
Tertiary Level	1	1
Secondary Level	80	69
Primary Level	20	15
Other (Casual/Temporary/Contract etc.)		
Total	127	103

HEAD - 249 Department of Treasury Operations

1 - Operational Activities

01 - Treasury Management

		Rs '000
+:	Category/Object/Item Description	2022
Sub Project Object Item		Revised
Sub Pr Object Item		Estimate
S O # #	Recurrent Expenditure	1,485,030
	Personal Emoluments	100,180
1001	Salaries and Wages	56,000
1002	Overtime and Holiday Payments	2,000
1003	Other Allowances	42,180
	Travelling Expenses	1,300
1101	Domestic	300
1102	Foreign	1,000
	Supplies	10,700
1201	Stationery and Office Requisites	5,000
1202	Fuel	5,600
1203	Diets and Uniforms	100
	Maintenance Expenditure	4,850
1301	Vehicles	4,000
1302	Plant and Machinery	650
1303	Buildings and Structures	200
-	Services	8,000
1401	Transport	3,000
1402	Postal and Communication	2,000
1406	Interest Payment for Leased Vehicles	1,800
1409	Other	1,200
	Transfers	352,000
1503	Public Institutions (Personal	350,000
	Emoluments)	
001	Refund of Lottery Proceeds	350,000
1506	Property Loan Interest to Public	2,000
	Servants	
001	Agrahara Insurance Scheme for	1,008,000
1505	Pensioners	1 000 000
1505	Subscriptions and Contributions Fee	1,008,000
	Capital Expenditure Rehabilitation and Improvement of	10,300 1,500
	Capital Assets	1,300
2001	Buildings and Structures	100
2002	Plant, Machinery and Equipment	1,100
016	Implementation of Treasury Single	1,000
	Accounts System	
099	Other	100
2003	Vehicles	300
	Acquisition of Capital Assets	8,550
2102	Furniture and Office Equipment	1,500
2108	Capital Payment for Leased Vehicles	7,050
	Capacity Building	250
2401	Staff Training	250
	Total Expenditure	1,495,330
Total Financing		1,495,330
Dom		1,495,330
11 Dom	estic Funds	1,495,330

HEAD - 249 Department of Treasury Operations

1 - Operational Activities

02 - Provision Under Appropriation Law

		Rs '000
rt ode	Category/Object/Item Description	2022
rojec t C		Revised
Sub Project Object Item Finance Code		Estimate
Su Ol Su Ei:		
	Recurrent Expenditure	56,849,984
	Services	11,500,000
1409	Other	11,500,000
032	Loan Floatation Expenses	11,500,000
	Interest Payments and Discounts	45,349,984
1601	Interest Payment for Domestic Debt	45,349,984
008	Interest Payments on Bank Overdraft and	38,000,000
	Other Debt	
009	Interest Payments on Suhurupaya	528,000
	Building	
010	Interest Payment to Gratuity Loan	5,730,000
011	Interest Payment for Domestic Term Loan	1,091,984
	Facility	
	Public Debt Amortization	5,470,000
	Public Debt Repayments	5,470,000
3001	Domestic	5,470,000
009	Discharging of Treasury Guarantees	800,000
010	Suhurupaya Building	570,000
011	Gratuity loan	4,100,000
	Total Expenditure	62,319,984
Total Financ	ing	62,319,984
Dom	estic	62,319,984
11 Dome	estic Funds	62,319,984

HEAD - 249 Department of Treasury Operations

1 - Operational Activities

03 - Provision Under Special Law

	Rs '000
ਦ Category/Object/Item Description	2022
Category/Object/Item Description Opiect Himme Opiect Revised	
Sub Pr Object Financ	Estimate
0. 0 11 11	
Recurrent Expenditure	1,334,000,000
Interest Payments and Discounts	1,334,000,000
1601 Interest Payment for Domestic Debt	840,000,000
21	840,000,000
1602 Interest Payment for Foreign Debt	124,000,000
21	124,000,000
1603 Discounts on Treasury Bills and	370,000,000
Treasury Bonds	
21	370,000,000
Public Debt Amortization	1,505,000,000
Public Debt Repayments	1,505,000,000
3001 Domestic	1,130,000,000
21	1,130,000,000
3002 Foreign	375,000,000
21	375,000,000
Total Expenditure	2,839,000,000
Total Financing	2,839,000,000
Domestic	2,839,000,000
21 Special Law	2,839,000,000

Head 250 - Department of State Accounts Summary

	Rs '000
Description	2022
	Revised
	Estimate
Recurrent Expenditure	85,588
Personal Emoluments	66,230
Salaries and Wages	37,000
Overtime and Holiday Payments	1,000
Other Allowances	28,230
Travelling Expenses	150
Domestic	150
Supplies	6,808
Stationery and Office Requisites	1,500
Fuel	4,958
Diets and Uniforms	350
Maintenance Expenditure	1,700
Vehicles	900
Plant and Machinery	750
Buildings and Structures	50
Services	9,600
Transport	5,500
Postal and Communication	1,500
Lease Rental for Vehicles procured	1,600
Under Operational Leasing Other	1 000
Transfers	1,000
Subscriptions and Contributions Fee	1,100 500
Property Loan Interest to Public Servants	600
Capital Expenditure	18,350
Rehabilitation and Improvement of Capital	10,330
Assets	300
Buildings and Structures	100
Plant, Machinery and Equipment	100
Vehicles	100
Acquisition of Capital Assets	500
Furniture and Office Equipment	500
Capacity Building	250
Staff Training	250
Other Capital Expenditure	17,300
Other	17,300
Total Expenditure	103,938
Total Financing	103,938
Domestic	103,938

Employment Profile

Category	Approved	Actual
Senior Level	26	15
Tertiary Level	4	2
Secondary Level	75	69
Primary Level	13	11
Other (Casual/Temporary/Contract etc.)		
Total	118	97

HEAD - 250 Department of State Accounts

1 - Operational Activities

01 - Management and Improvement of State Accounts

		Rs '000
#	ਊ Category/Object/Item Description	2022
rojec t	8	Revised
Sub Project Object Item	Category/Object/Item Description	Estimate
8 0 =	Recurrent Expenditure	85,588
	Personal Emoluments	66,230
1001	Salaries and Wages	37,000
1002	Overtime and Holiday Payments	1,000
1003	Other Allowances	28,230
	Travelling Expenses	150
1101	Domestic	150
	Supplies	6,808
1201	Stationery and Office Requisites	1,500
1202	Fuel	4,958
1203	Diets and Uniforms	350
	Maintenance Expenditure	1,700
1301	Vehicles	900
1302	Plant and Machinery	750
1303	Buildings and Structures	50
	Services	9,600
1401	Transport	5,500
1402	Postal and Communication	1,500
1408	Lease Rental for Vehicles procured	1,600
	Under Operational Leasing	4 000
1409	Other	1,000
4505	Transfers	1,100
1505	Subscriptions and Contributions Fee	500
1506	Property Loan Interest to Public Servants	600
	Capital Expenditure	18,350
	Rehabilitation and Improvement of	300
	Capital Assets	
2001	Buildings and Structures	100
2002	Plant, Machinery and Equipment	100
2003	Vehicles	100
	Acquisition of Capital Assets	500
2102	Furniture and Office Equipment	500
	Capacity Building	250
2401	Staff Training	250
001	Preparation of the Financial	17,300
	Statements of the Democratic Socialist	
	Republic of Sri Lanka on Accrual Basis Accounting System	
2509	Other	17,300
	Total Expenditure	103,938
Total Fina		103,938
	mestic	103,938
11 Do	mestic Funds	103,938

Head 251 - Department of Valuation Summary

	Rs '000
Description	2022
	Revised Estimate
Recurrent Expenditure	548,000
Personal Emoluments	435,000
Salaries and Wages	310,000
Overtime and Holiday Payments	5,000
Other Allowances	120,000
Travelling Expenses	16,500
Domestic	16,000
Foreign	500
Supplies	16,600
Stationery and Office Requisites	7,000
Fuel	9,000
Diets and Uniforms	600
Maintenance Expenditure	6,400
Vehicles	5,000
Plant and Machinery	1,200
Buildings and Structures	200
Services	64,500
Transport Postel and Communication	6,000
Postal and Communication	5,500
Electricity and Water Rents and Local Taxes	9,000
Lease Rental for Vehicles procured	30,000
Under Operational Leasing	9,000
Other	5,000
Transfers	9,000
Property Loan Interest to Public Servants	9,000
Capital Expenditure	29,700
Rehabilitation and Improvement of Capital Assets	7,500
Buildings and Structures	5,000
Plant, Machinery and Equipment	1,000
Vehicles	1,500
Acquisition of Capital Assets	21,000
Furniture and Office Equipment	1,000
Plant, Machinery and Equipment	20,000
Capacity Building	700
Staff Training	700
Other Capital Expenditure	500
Other	500
Total Expenditure	577,700
Total Financing	577,700
Domestic	577,700

Employment Profile

Category	Approved	Actual
Senior Level	227	94
Tertiary Level	565	240
Secondary Level	212	95
Primary Level	101	94
Other (Casual/Temporary/Contract etc.)	-	-
Total	1,105	523

Salaries and Allowances for Revised Estimates 2022 are based on actual cadre as at 31.05.2022.

HEAD - 251 Department of Valuation

1 - Operational Activities

01 - Valuation Services

		Rs '000
+:	ਲੂੰ Category/Object/Item Description	2022
rojec t	ຽ ສ	Revised
Sub Project Object Item	Category/Object/Item Description	Estimate
15 O 11	Recurrent Expenditure	548,000
	Personal Emoluments	435,000
1001	Salaries and Wages	310,000
1002	Overtime and Holiday Payments	5,000
1003	Other Allowances	120,000
	Travelling Expenses	16,500
1101	Domestic	16,000
1102	Foreign	500
	Supplies	16,600
1201	Stationery and Office Requisites	7,000
1202	Fuel	9,000
1203	Diets and Uniforms	600
	Maintenance Expenditure	6,400
1301	Vehicles	5,000
1302	Plant and Machinery	1,200
1303	Buildings and Structures	200
	Services	64,500
1401	Transport	6,000
1402	Postal and Communication	5,500
1403	Electricity and Water	9,000
1404	Rents and Local Taxes	30,000
1408	Lease Rental for Vehicles procured	9,000
1400	Under Operational Leasing	F 000
1409	Other	5,000
150/	Transfers	9,000
1506	Property Loan Interest to Public Servants	9,000
	Capital Expenditure	29,700
	Rehabilitation and Improvement of	7,500
	Capital Assets	,
2001	Buildings and Structures	5,000
2002	Plant, Machinery and Equipment	1,000
2003	Vehicles	1,500
	Acquisition of Capital Assets	21,000
2102	Furniture and Office Equipment	1,000
2103	Plant, Machinery and Equipment	20,000
	Capacity Building	700
2401	Staff Training	700
001	Assessment of Government Properties	500
2509	Other	500
	Total Expenditure	577,700
Total Fina	ncing	577,700
Do	mestic	577,700
11 Doi	mestic Funds	577,700

Head 252 - Department of Census and Statistics Summary

	Rs '000
Description	2022
•	Revised
	Estimate
Recurrent Expenditure	1,090,300
Personal Emoluments	917,900
Salaries and Wages	648,900
Overtime and Holiday Payments	9,000
Other Allowances	260,000
Travelling Expenses	15,200
Domestic	15,000
Foreign	200
Supplies	30,200
Stationery and Office Requisites	8,500
Fuel	20,000
Diets and Uniforms	800
Other	900
Maintenance Expenditure	24,000
Vehicles	12,000
Plant and Machinery	10,000
Buildings and Structures	2,000
Services	89,000
Transport	8,000
Postal and Communication	12,000
Electricity and Water	30,000
Rents and Local Taxes	1,000
Other	38,000
Transfers	14,000
Property Loan Interest to Public Servants	14,000
Capital Expenditure	545,700
Rehabilitation and Improvement of Capital	23,000
Assets Buildings and Structures	15,000
Plant, Machinery and Equipment	15,000
Vehicles	4,000
Acquisition of Capital Assets	4,000
Furniture and Office Equipment	2,500 1,000
Plant, Machinery and Equipment	1,000
Software Development	
Capacity Building	500 500
Staff Training	500
Other Capital Expenditure	519,700
Research and Development	519,700
Total Expenditure	1,636,000
Total Financing	
Domestic	1,636,000 1,618,300
Foreign	17,700
1 0101811	17,700

Category	Approved	Actual
Senior Level	342	203
Tertiary Level	595	460
Secondary Level	750	489
Primary Level	179	141
Other (Casual/Temporary/Contract etc.)	6	1
Total	1,872	1,294

Salaries and Allowances for Revised Estimates 2022 are based on actual cadre as at 31.05.2022.

HEAD - 252 Department of Census and Statistics

1 - Operational Activities

01 - National Statistics

		Rs '000
ect	Category/Object/Item Description	2022
Proj	nce	Revised
Sub Project Object Item	rina Lina	Estimate
	Recurrent Expenditure	1,090,300
	Personal Emoluments	917,900
1001	Salaries and Wages	648,900
1002	Overtime and Holiday Payments	9,000
1003	Other Allowances	260,000
	Travelling Expenses	15,200
1101	Domestic	15,000
1102	Foreign	200
	Supplies	30,200
1201	Stationery and Office Requisites	8,500
1202	Fuel	20,000
1203	Diets and Uniforms	800
1205	Other	900
	Maintenance Expenditure	24,000
1301	Vehicles	12,000
1302	Plant and Machinery	10,000
1303	Buildings and Structures	2,000
	Services	89,000
1401		8,000
1401	Transport Part land Communication	
	Postal and Communication	12,000
1403	Electricity and Water	30,000
1404	Rents and Local Taxes	1,000
1409	Other	38,000
034	Conducting Annual Surveys	18,000
099	Other	20,000
4507	Transfers	14,000
1506	Property Loan Interest to Public	14,000
	Servants	-4
	Capital Expenditure	545,700
	Rehabilitation and Improvement of Capital Assets	23,000
2001	Buildings and Structures	15,000
2002	Plant, Machinery and Equipment	4,000
2003	Vehicles	4,000
	Acquisition of Capital Assets	2,500
2102	Furniture and Office Equipment	1,000
2102		1,000
2106	Plant, Machinery and Equipment	500
	Software Development	500
2401	Capacity Building	
	Staff Training	500
005	International Comparison Programme for Asia and the Pacific (ADB)	5,000
2507	Research and Development	5,000
	13	5,000
008	Census of Population and Housing-	500,000
	2021	
2507	Research and Development	500,000
013	Listing, Enumeration and Data	500,000
	Dissemination Stages	
	407	

		Rs '000
t ode	Category/Object/Item Description	2022
Sub Project Object Item Finance Code		Revised
Sub Pr Object Item Financ		Estimate
0, 0	(D.11) (C.) 1(C.)	2 000
	ensus of Public Sector and Semi	2,000
20	overnment Sector Employment - 16	
2507 Re	esearch and Development	2,000
023 Pi	lot Study on Implementation of 19th	8,700
IC	LS International Conference of	
La	bour Statistician	
2507 Re	esearch and Development	8,700
13		8,700
025 H o	ousehold Survey of Drinking Water	2,000
Qt	uality (UNICEF)	
2507 Re	esearch and Development	2,000
017 D1	rinking Water Quality Survey – 2021	2,000
13		2,000
026 G l	lobal Adult Tobacco Survey	2,000
2507 Re	esearch and Development	2,000
13	•	2,000
	Total Expenditure	1,636,000
Total Financing		1,636,000
Domesti	С	1,618,300
11 Domestic	c Funds	1,618,300
Foreign		17,700
13 Foreign (Grants	17,700

Head 280 - Department of Project Management and Monitoring Summary

	Rs '000
Description	2022
	Revised
	Estimate
Recurrent Expenditure	89,000
Personal Emoluments	69,000
Salaries and Wages	44,500
Overtime and Holiday Payments	1,000
Other Allowances	23,500
Travelling Expenses	500
Domestic	500
Supplies	9,400
Stationery and Office Requisites	1,340
Fuel	8,000
Diets and Uniforms	60
Maintenance Expenditure	3,100
Vehicles	2,900
Plant and Machinery	200
Services	6,500
Transport	3,800
Postal and Communication	2,200
Other	500
Transfers	500
Property Loan Interest to Public Servants	500
Capital Expenditure	38,500
Acquisition of Capital Assets	38,250
Furniture and Office Equipment	250
Software Development	38,000
Capacity Building	250
Staff Training	250
Total Expenditure	127,500
Total Financing	127,500
Domestic	127,500

Category	Approved	Actual
Senior Level	29	26
Tertiary Level	4	2
Secondary Level	47	33
Primary Level	20	18
Other (Casual/Temporary/Contract etc.)		
Total	100	79

HEAD - 280 Department of Project Management and Monitoring 2 - Development Activities

01 - Project Management & Monitoring

		Rs '000
せ	ଟ୍ରି Category/Object/Item Description	2022
roje:t) J	Revised
Sub Project Object Item	Category/Object/Item Description	Estimate
8 0 =	Recurrent Expenditure	89,000
	Personal Emoluments	69,000
1001	Salaries and Wages	44,500
1002	Overtime and Holiday Payments	1,000
1003	Other Allowances	23,500
	Travelling Expenses	500
1101	Domestic	500
	Supplies	9,400
1201	Stationery and Office Requisites	1,340
1202	Fuel	8,000
1203	Diets and Uniforms	60
	Maintenance Expenditure	3,100
1301	Vehicles	2,900
1302	Plant and Machinery	200
	Services	6,500
1401	Transport	3,800
1402	Postal and Communication	2,200
1409	Other	500
	Transfers	500
1506	Property Loan Interest to Public	500
	Servants	
	Capital Expenditure	38,500
	Acquisition of Capital Assets	250
2102	Furniture and Office Equipment	250
	Capacity Building	250
2401	Staff Training	250
002	Web Based Project Monitoring System	38,000
2106	Software Development	38,000
	Total Expenditure	127,500
Total Finan		127,500
	nestic	127,500
11 Don	nestic Funds	127,500

Head 296 - Department of Import and Export Control Summary

	Rs '000
Description	2022
	Revised
	Estimate
Recurrent Expenditure	105,355
Personal Emoluments	63,120
Salaries and Wages	43,100
Overtime and Holiday Payments	600
Other Allowances	19,420
Travelling Expenses	1,200
Domestic	200
Foreign	1,000
Supplies	8,410
Stationery and Office Requisites	5,000
Fuel	3,360
Diets and Uniforms	50
Maintenance Expenditure	4,725
Vehicles	1,600
Plant and Machinery	3,125
Services	26,800
Transport	2,400
Postal and Communication	1,900
Electricity and Water	3,000
Rents and Local Taxes	17,000
Other	2,500
Transfers	1,100
Property Loan Interest to Public Servants	1,100
Capital Expenditure	32,250
Rehabilitation and Improvement of Capital	2 000
Assets	2,000
Buildings and Structures	200
Vehicles	1,800
Acquisition of Capital Assets	30,000
Furniture and Office Equipment	5,000
Software Development	25,000
Capacity Building	250
Staff Training	250
Total Expenditure	137,605
Total Financing	137,605
Domestic	137,605

Category	Approved	Actual
Senior Level	13	10
Tertiary Level	4	2
Secondary Level	74	77
Primary Level	20	18
Other (Casual/Temporary/Contract etc.)		
Total	111	107

HEAD - 296 Department of Import and Export Control 1 - Operational Activities

01 - Administration of Imports & Exports Regulation: Import & Export Control Act No.01 of 1969

		Rs '000
Ħ	ਊ Category/Object/Item Description	2022
Sub Project Object	Category/Object/Item Description	Revised
Sub Pr Object	inan inan	Estimate
S	Recurrent Expenditure	105,355
	Personal Emoluments	63,120
1001	Salaries and Wages	43,100
1002	Overtime and Holiday Payments	600
1003	Other Allowances	19,420
	Travelling Expenses	1,200
1101	Domestic	200
1102	Foreign	1,000
	Supplies	8,410
1201	Stationery and Office Requisites	5,000
1202	Fuel	3,360
1203	Diets and Uniforms	50
	Maintenance Expenditure	4,725
1301	Vehicles	1,600
1302	Plant and Machinery	3,125
	Services	26,800
1401	Transport	2,400
1402	Postal and Communication	1,900
1403	Electricity and Water	3,000
1404	Rents and Local Taxes	17,000
1409	Other	2,500
	Transfers	1,100
1506	Property Loan Interest to Public	1,100
	Servants	
	Capital Expenditure	32,250
	Rehabilitation and Improvement of	2,000
2001	Capital Assets Buildings and Structures	200
2003	Vehicles	1,800
		30,000
2102	Acquisition of Capital Assets Furniture and Office Equipment	5,000
2106	Software Development	25,000
	Capacity Building	250
2401	Staff Training	250
2401	Total Expenditure	137,605
Total Financing 137,60		
	Omestic	137,605
	omestic Funds	137,605
_		

Head 297 - Department of the Registrar of Companies Summary

	Rs '000
Description	2022
	Revised
	Estimate
Recurrent Expenditure	80,690
Personal Emoluments	79,690
Salaries and Wages	55,500
Other Allowances	24,190
Transfers	1,000
Property Loan Interest to Public Servants	1,000
Total Expenditure	80,690
Total Financing	80,690
Domestic	80,690

Category	Approved	Actual
Senior Level	16	10
Tertiary Level	6	2
Secondary Level	110	112
Primary Level	31	23
Other (Casual/Temporary/Contract etc.)		
Total	163	147

HEAD - 297 Department of the Registrar of Companies

1 - Operational Activities

01 - Administration of the Companies Act

		Rs '000
#	ਊ Category/Object/Item Description	2022
rojec	8	Revised
Sub Project Object Item	Category/Object/Item Description	Estimate
	Recurrent Expenditure	80,690
	Personal Emoluments	79,690
1001	Salaries and Wages	55,500
1003	Other Allowances	24,190
,	Transfers	1,000
1506	Property Loan Interest to Public	1,000
	Servants	
Total Expenditure		80,690
Total Fina	ncing	80,690
Do	mestic	80,690
11 Do	mestic Funds	80,690

Head 323 - Department of Legal Affairs Summary

	Rs '000
Description	2022
	Revised
	Estimate
Recurrent Expenditure	22,650
Personal Emoluments	17,600
Salaries and Wages	10,000
Overtime and Holiday Payments	700
Other Allowances	6,900
Travelling Expenses	1,050
Domestic	50
Foreign	1,000
Supplies	2,200
Stationery and Office Requisites	1,000
Fuel	1,000
Diets and Uniforms	50
Other	150
Maintenance Expenditure	300
Plant and Machinery	200
Buildings and Structures	100
Services	1,100
Postal and Communication	600
Electricity and Water	200
Other	300
Transfers	400
Property Loan Interest to Public Servants	400
Capital Expenditure	375
Acquisition of Capital Assets	300
Furniture and Office Equipment	300
Capacity Building	75
Staff Training	75
Total Expenditure	23,025
Total Financing	23,025
Domestic	23,025

Employment Profile

Category	Approved	Actual
Senior Level	10	6
Tertiary Level		
Secondary Level	6	5
Primary Level	5	4
Other (Casual/Temporary/Contract etc.)	1	
Total	22	15

HEAD - 323 Department of Legal Affairs

1 - Operational Activities

01 - Legal Services

		Rs '000	
# ·	Category/Object/Item Description	2022	
rojec	9	Revised	
Sub Project Object Item	Category/Object/Item Description	Estimate	
S O H	Recurrent Expenditure	22,650	
	Personal Emoluments	17,600	
1001	Salaries and Wages	10,000	
1002	Overtime and Holiday Payments	700	
1003	Other Allowances	6,900	
	Travelling Expenses	1,050	
1101	Domestic	50	
1102	Foreign	1,000	
	Supplies	2,200	
1201	Stationery and Office Requisites	1,000	
1202	Fuel	1,000	
1203	Diets and Uniforms	50	
1205	Other	150	
	Maintenance Expenditure	300	
1302	Plant and Machinery	200	
1303	Buildings and Structures	100	
	Services	1,100	
1402	Postal and Communication	600	
1403	Electricity and Water	200	
1409	Other	300	
	Transfers	400	
1506	Property Loan Interest to Public	400	
	Servants		
	Capital Expenditure	375	
	Acquisition of Capital Assets	300	
2102	Furniture and Office Equipment	300	
	Capacity Building	75	
2401	Staff Training	75	
	Total Expenditure	23,025	
Total Finan	0	23,025	
	nestic	23,025 23,025	
11 Don	11 Domestic Funds		

Head 324 - Department of Management Audit Summary

	Rs '000
Description	2022
	Revised
	Estimate
Recurrent Expenditure	62,990
Personal Emoluments	46,780
Salaries and Wages	30,000
Overtime and Holiday Payments	200
Other Allowances	16,580
Travelling Expenses	1,700
Domestic	700
Foreign	1,000
Supplies	5,230
Stationery and Office Requisites	700
Fuel	4,480
Diets and Uniforms	50
Maintenance Expenditure	800
Vehicles	500
Plant and Machinery	300
Services	7,400
Transport	5,400
Postal and Communication	1,800
Other	200
Transfers	1,080
Property Loan Interest to Public Servants	1,080
Capital Expenditure	1,150
Rehabilitation and Improvement of Capital	500
Assets	
Buildings and Structures	50
Plant, Machinery and Equipment	150
Vehicles	300
Acquisition of Capital Assets	400
Furniture and Office Equipment	100
Plant, Machinery and Equipment	300
Capacity Building	250
Staff Training	250
Total Expenditure	64,140
Total Financing	64,140
Domestic	64,140

Category	Approved	Actual
Senior Level	17	12
Tertiary Level		
Secondary Level	23	21
Primary Level	10	9
Other (Casual/Temporary/Contract etc.)		
Total	50	42

HEAD - 324 Department of Management Audit 1 - Operational Activities

01 - Administration of Management Audit

		Rs '000
ಕ	g Category/Object/Item Description	2022
rojec t	O	Revised
Sub Project Object Item	Category/Object/Item Description	Estimate
	Recurrent Expenditure	62,990
	Personal Emoluments	46,780
1001	Salaries and Wages	30,000
1002	Overtime and Holiday Payments	200
1003	Other Allowances	16,580
	Travelling Expenses	1,700
1101	Domestic	700
1102	Foreign	1,000
	Supplies	5,230
1201	Stationery and Office Requisites	700
1202	Fuel	4,480
1203	Diets and Uniforms	50
	Maintenance Expenditure	800
1301	Vehicles	500
1302	Plant and Machinery	300
	Services	7,400
1401	Transport	5,400
1402	Postal and Communication	1,800
1409	Other	200
	Transfers	1,080
1506	Property Loan Interest to Public	1,080
	Servants	
	Capital Expenditure	1,150
	Rehabilitation and Improvement of Capital Assets	500
2001	Buildings and Structures	50
2002	Plant, Machinery and Equipment	150
2003	Vehicles	300
	Acquisition of Capital Assets	400
2102	Furniture and Office Equipment	100
2103	Plant, Machinery and Equipment	300
	Capacity Building	250
2401	Staff Training	250
	Total Expenditure	64,140
Total Finar		64,140
	nestic	64,140
11 Dor	mestic Funds	64,140

Head 329 - Department of Information Technology Management Summary

	Rs '000
Description	2022
	Revised
	Estimate
Recurrent Expenditure	316,040
Personal Emoluments	46,900
Salaries and Wages	28,600
Overtime and Holiday Payments	500
Other Allowances	17,800
Travelling Expenses	600
Domestic	100
Foreign	500
Supplies	3,630
Stationery and Office Requisites	1,000
Fuel	2,600
Diets and Uniforms	30
Maintenance Expenditure	8,200
Vehicles	1,000
Plant and Machinery	7,000
Buildings and Structures	200
Services	256,500
Transport	1,800
Postal and Communication	1,700
Other	253,000
Transfers	210
Property Loan Interest to Public Servants	210
Capital Expenditure	2,250
Acquisition of Capital Assets	2,000
Furniture and Office Equipment	200
Plant, Machinery and Equipment	1,800
Capacity Building	250
Staff Training	250
Total Expenditure	318,290
Total Financing	318,290
Domestic	318,290

Category	Approved	Actual
Senior Level	14	9
Tertiary Level	10	9
Secondary Level	25	18
Primary Level	7	7
Other (Casual/Temporary/Contract etc.)	2	2
Total	58	45

HEAD - 329 Department of Information Technology Management 1 - Operational Activities

01 - Administration of Information Technology Management

		Rs '000
# 5	Category/Object/Item Description	2022
rojec	3	Revised
Sub Project Object Item		Estimate
S O H	Recurrent Expenditure	316,040
	Personal Emoluments	46,900
1001	Salaries and Wages	28,600
1002	Overtime and Holiday Payments	500
1003	Other Allowances	17,800
	Travelling Expenses	600
1101	Domestic Domestic	100
1102	Foreign	500
	Supplies	3,630
1201	Stationery and Office Requisites	1,000
1202	Fuel	2,600
1203	Diets and Uniforms	30
	Maintenance Expenditure	8,200
1301	Vehicles	1,000
1302	Plant and Machinery	7,000
1303	Buildings and Structures	200
	Services	256,500
1401	Transport	1,800
1402	Postal and Communication	1,700
1409	Other	253,000
077	ITMIS Maintenance	253,000
	Transfers	210
1506	Property Loan Interest to Public	210
	Servants	
	Capital Expenditure	2,250
	Acquisition of Capital Assets	2,000
2102	Furniture and Office Equipment	200
2103	Plant, Machinery and Equipment	1,800
	Capacity Building	250
2401	Staff Training	250
Total Expenditure 318,290		318,290
Total Finance	ring	318,290
Dom		318,290
11 Dom	estic Funds	318,290

Head 333 - Office of the Comptroller General Summary

Description 2021	2022
	Revised
	Estimate
Recurrent Expenditure	35,380
Personal Emoluments	27,300
Salaries and Wages	17,000
Overtime and Holiday Payments	300
Other Allowances	10,000
Travelling Expenses	100
Domestic	100
Supplies	2,980
Stationery and Office Requisites	650
Fuel	2,200
Diets and Uniforms	30
Other	100
Maintenance Expenditure	150
Plant and Machinery	150
Services	4,500
Transport	2,000
Postal and Communication	1,000
Lease Rental for Vehicles procured	1,400
Under Operational Leasing	1,400
Other	100
Transfers	350
Property Loan Interest to Public Servants	350
Capital Expenditure	230
Rehabilitation and Improvement of Capital	100
Assets	
Plant, Machinery and Equipment	100
Capacity Building	130
Staff Training	130
Total Expenditure	35,610
Total Financing	35,610
Domestic	35,610

Employment Profile

Category	Approved	Actual
Senior Level	12	5
Tertiary Level	02	1
Secondary Level	18	14
Primary Level	07	5
Other (Casual/Temporary/Contract etc.)	-	-
Total	39	25

Salaries and Allowances for Revised Estimates 2022 are based on actual cadre as at 31.05.2022.

HEAD - 333 Office of the Comptroller General

1 - Operational Activities

01 - General Administration

		Rs '000
Ħ	ত্ত্ব Category/Object/Item Description	2022
Sub Project Object Item	Category/Object/Item Description	Revised
Sub Pro Object Item	neu	Estimate
S O ±	Recurrent Expenditure	35,380
	Personal Emoluments	27,300
1001	Salaries and Wages	17,000
1002	Overtime and Holiday Payments	300
1003	Other Allowances	10,000
	Travelling Expenses	100
1101	Domestic	100
-	Supplies	2,980
1201	Stationery and Office Requisites	650
1202	Fuel	2,200
1203	Diets and Uniforms	30
1205	Other	100
	Maintenance Expenditure	150
1302	Plant and Machinery	150
	Services	4,500
1401	Transport	2,000
1402	Postal and Communication	1,000
1408	Lease Rental for Vehicles procured	1,400
	Under Operational Leasing	
1409	Other	100
	Transfers	350
1506	Property Loan Interest to Public	350
-	Servants	
	Capital Expenditure	230
	Rehabilitation and Improvement of	100
2002	Capital Assets	100
2002	Plant, Machinery and Equipment	
2401	Capacity Building	130
2401	Staff Training	130
T (1 7)	Total Expenditure	35,610
Total Finar	•	35,610
	mestic	35,610 35,610
11 Don	nestic Funds	55,610



REVISED ESTIMATES 2022

Ministry of Defence

Key Functions

Formulation, implementation, monitoring and evaluation of policies, programmes and projects, in relation to the subject of Defence, and those subjects that come under the purview of Departments, Statutory Institutions and Public Corporations.

Provision of public services under the purview of the Ministry in an efficient and people friendly manner.

Reforming all systems and procedures using modern management techniques and technology, thus ensuring that the functions of the Ministry are fulfilled while eliminating corruption and waste.

Ensuring national security.

Maintenance of national and internal security-related intelligence services.

Matters relating to explosives and firearms.

Provision of defence education and post-service education for defence service personnel.

Rescue operations and administration of Coast Guard Service.

Matters relating to extradition, prevention and control of the use of dangerous drugs.

Provision of weather and climate related services.

Landslide disaster management and related research and development.

Departments

Sri Lanka Army Sri Lanka Navy Sri Lanka Air Force

Department of Civil Security

Coast Guard Department of Sri Lanka

Department of Multipurpose Development Task Force

Department of Meteorology

Statutory Boards / State Owned Enterprises

National Authority for the implementation of Chemical Weapons Convention Sir John Kotelawala Defence University Defence Services Command and Staff College

Miloda Institute

Defence Services School

Institute of National Security Studies

National Defence College

Rakna Arakshana Lanka Ltd.

National Dangerous Drugs Control Board

National Defence Fund

Ranaviru Seva Authority

Api Wenuwen Api Fund

National Disaster Management Council

Disaster Management Centre

National Disaster Relief Services Centre

National Building Research Organization

Ministry of Defence Summary

Rs '000

Description	2022
	Revised
	Estimate
Recurrent Expenditure	341,510,381
Personal Emoluments	262,659,371
Salaries and Wages	143,017,535
Overtime and Holiday Payments	987,517
Other Allowances	118,654,319
Travelling Expenses	848,725
Domestic	534,375
Foreign	314,350
Supplies	52,041,245
Stationery and Office Requisites	560,833
Fuel	
Diets and Uniforms	11,774,174
	32,391,618
Medical Supplies Other	2,170,040
	5,144,580
Maintenance Expenditure Vehicles	3,379,100
	1,347,600
Plant and Machinery	1,769,635
Buildings and Structures	261,865
Services	11,481,175
Transport Part land Communication	4,765,215
Postal and Communication	467,434
Electricity and Water	4,857,215
Rents and Local Taxes	403,742
Lease Rental for Vehicles procured Under Operational Leasing	258,100
Other	729,469
Transfers	
Welfare Programmes	11,100,490 2,498,000
Public Institutions (Personal	2,490,000
Emoluments)	2,793,580
Subscriptions and Contributions Fee	28,000
Property Loan Interest to Public	
Servants	295,910
Other	248,000
Public Institutions (Other	F 227 000
Operational Expenditure)	5,237,000
Other Recurrent Expenditure	275
Implementation of the Official	275
Languages Policy	2,0
Capital Expenditure	34,815,250
Rehabilitation and Improvement of	10,330,985
Capital Assets Buildings and Structures	F10 (00
Buildings and Structures Plant Machinery and Equipment	510,680
Plant, Machinery and Equipment Vehicles	9,149,155
	671,150
Acquisition of Capital Assets Vehicles	9,793,005
	2,338,000
Furniture and Office Equipment	295,270
Plant, Machinery and Equipment	4,500,655
Buildings and Structures	2,656,880
Land and Land Improvements	2,200

Description	2022
	Estimate
Capital Transfers	700,000
Public Institutions	150,000
Development Assistance	550,000
Capacity Building	1,582,930
Staff Training	1,582,930
Other Capital Expenditure	12,408,330
Infrastructure Development	1,278,000
Research and Development	30,000
Other	11,100,330
Total Expenditure	376,325,631
Total Financing	376,325,631
Domestic	374,192,631
Foreign	2,133,000

Ministry of Defence Programme Summary

		Rs '000
ਰ .	Description	2022
Head No.		Revised Estimate
103 -	Minister of Defence	
	Operational Activities	14,273,081
	Recurrent Expenditure	6,778,396
	Capital Expenditure	7,494,685
	Development Activities	11,217,335
	Recurrent Expenditure	8,173,030
	Capital Expenditure	3,044,305
	Total Expenditure	25,490,416
	Recurrent Expenditure	14,951,426
	Capital Expenditure	10,538,990
222 -	Sri Lanka Army	
	Operational Activities	196,146,180
	Recurrent Expenditure	191,272,180
	Capital Expenditure	4,874,000
	Total Expenditure	196,146,180
223 -	Sri Lanka Navy	
	Operational Activities	64,303,255
	Recurrent Expenditure	58,243,315
	Capital Expenditure	6,059,940
	Total Expenditure	64,303,255
224 -	Sri Lanka Air Force	
	Operational Activities	55,119,650
	Recurrent Expenditure	42,847,360
	Capital Expenditure	12,272,290
	Total Expenditure	55,119,650
304 -	Department of Meteorology	
	Development Activities	788,570
	Recurrent Expenditure	363,540
	Capital Expenditure	425,030
	Total Expenditure	788,570
320 -	Department of Civil Security	
	Operational Activities	20,201,080
	Recurrent Expenditure	20,030,580
	Capital Expenditure	170,500
	Total Expenditure	20,201,080
325 -	Department of Sri Lanka Coast Guard	
	Operational Activities	506 600
	Operational Activities Recurrent Expenditure	506,600 65,600
	Capital Expenditure	441,000
	Total Expenditure	506,600
334 -	Department of Multipurpose	223,223
-	Development Task Force	
	Operational Activities	13,769,880
	Recurrent Expenditure	13,736,380
	Capital Expenditure	33,500
	Total Expenditure	13,769,880
	Grand Total	376,325,631
	Total Recurrent	341,510,381
	Total Capital	34,815,250

Head 103 - Minister of Defence Summary

Summary	Rs '000
Description	2022
	Revised
	Estimates
Recurrent Expenditure	14,951,426
Personal Emoluments	3,190,073
Salaries and Wages	1,670,705
Overtime and Holiday Payments	31,667
Other Allowances	1,487,701
Travelling Expenses	257,725
Domestic	244,925
Foreign	12,800
Supplies Stationary and Office Paguisites	354,445
Stationery and Office Requisites Fuel	58,283
Diets and Uniforms	130,224
Medical Supplies	140,818
Other	40
Maintenance Expenditure	25,080 138,710
Vehicles	112,300
Plant and Machinery	12,720
Buildings and Structures	13,690
Services	407,633
Transport	59,715
Postal and Communication	56,434
Electricity and Water	94,215
Rents and Local Taxes	74,600
Lease Rental for Vehicles procured	24.000
Under Operational Leasing	24,000
Other	98,669
Transfers	10,602,840
Welfare Programmes	2,450,000
Public Institutions (Personal Emoluments)	2,793,580
Subscriptions and Contributions Fee	4,500
Property Loan Interest to Public Servants	19,760
Other	98,000
Public Institutions (Other Operational	
Expenditure)	5,237,000
Capital Expenditure	10,538,990
Rehabilitation and Improvement of Capital	51,195
Assets Buildings and Structures	
Buildings and Structures Plant, Machinery and Equipment	27,680
Vehicles	5,365
Acquisition of Capital Assets	18,150 343,465
Furniture and Office Equipment	14,570
Plant, Machinery and Equipment	132,215
Buildings and Structures	196,680
Capital Transfers	700,000
Public Institutions	150,000
Development Assistance	550,000
Capacity Building	8,500
Staff Training	8,500
Other Capital Expenditure	9,435,830
Infrastructure Development	328,000
Research and Development	30,000
Other	9,077,830
Total Expenditure	25,490,416
Total Financing	25,490,416
Total I mancing	
Domestic	23,905,416

Employment Profile

Category	Approved	Actual
Senior Level	152	104
Tertiary Level	160	123
Secondary Level	2,509	2,427
Primary Level	254	277
Other (Casual/Temporary/Contract etc.)	-	20
Total	3,075	2,951

Salaries and Allowances for Revised Estimates 2022 are based on actual cadre as at 31.05.2022.

1 - Operational Activities

01 - Minister's Office

		Rs '000
ಕ	ਰੂ Category/Object/Item Description	2022
Sub Project Object Item	Category/Object/Item Description	Revised
Sub Pr Object Item	inar	Estimate
0, O I	Recurrent Expenditure	16,785
	Personal Emoluments	6,875
1001	Salaries and Wages	5,200
1002	Overtime and Holiday Payments	375
1003	Other Allowances	1,300
	Travelling Expenses	1,200
1101	Domestic	900
1102	Foreign	300
	Supplies	1,705
1201	Stationery and Office Requisites	185
1202	Fuel	1,500
1203	Diets and Uniforms	20
	Maintenance Expenditure	1,860
1301	Vehicles	1,500
1302	Plant and Machinery	170
1303	Buildings and Structures	190
	Services	5,055
1401	Transport	215
1402	Postal and Communication	2,225
1403	Electricity and Water	2,225
1409	Other	390
	Transfers	90
1506	Property Loan Interest to Public	90
	Servants	
	Capital Expenditure	1,230
	Rehabilitation and Improvement of Capital Assets	930
2001	Buildings and Structures	190
2002	Plant, Machinery and Equipment	190
2003	Vehicles	550
	Acquisition of Capital Assets	300
2102	Furniture and Office Equipment	200
2103	Plant, Machinery and Equipment	100
	Total Expenditure	18,015
Total Fina	-	18,015
	omestic	18,015
	omestic Funds	18,015
-		

1 - Operational Activities

02 - Administration and Establishment Services

		Rs '000
#	ਊ Category/Object/Item Description	2022
rojec t	O 80	Revised
Sub Project Object Item	Category/Object/Item Description	Estimate
S O H	Recurrent Expenditure	2,931,610
	Personal Emoluments	296,900
1001	Salaries and Wages	192,500
1002	Overtime and Holiday Payments	16,000
1003	Other Allowances	88,400
	Travelling Expenses	8,000
1101	Domestic	6,000
1102	Foreign	2,000
	Supplies	81,920
1201	Stationery and Office Requisites	28,000
1202	Fuel	39,000
1203	Diets and Uniforms	2.000
1204	Medical Supplies	40
1205	Other	12,880
	Maintenance Expenditure	34,800
1301	Vehicles	30,000
1302	Plant and Machinery	2,800
1303	Buildings and Structures	2,000
	Services	106,990
1401	Transport	1,500
1402	Postal and Communication	18,000
1403	Electricity and Water	23,490
1408	Lease Rental for Vehicles procured	24,000
1100	Under Operational Leasing	=1,000
1409	Other	40,000
	Transfers	3,000
1506	Property Loan Interest to Public	3,000
	Servants	
001	Ranaviru Mapiya Rakawarana	2,350,000
	Allowance	
1501	Welfare Programmes	2,350,000
013	Secretariat for Personal Identification	50,000
	Building (Suhurupaya) related Cost	
1508	Other	50,000
	Capital Expenditure	7,252,030
	Rehabilitation and Improvement of	14,250
2001	Capital Assets	2.750
2001	Buildings and Structures	3,750
2002 2003	Plant, Machinery and Equipment	2,000 8,500
	Vehicles	
2102	Acquisition of Capital Assets	6,100
2102	Furniture and Office Equipment	4,500
2103	Plant, Machinery and Equipment	1,600
0.104	Capacity Building	1,300
2401	Staff Training	1,300
005	Tri Forces Central Ammunition	192,380
	Armoury and Commercial Explosive Armoury Complex -Oyamaduwa	
2104	Buildings and Structures	192,380
		,

 		Rs '000
+	ଟି Category/Object/Item Description	2022
Sub Project Object Item	Category/Object/Item Description	Revised
Sub Pr Object Item	nan	Estimate
S O ±		
007	Defense Head Quarters	7,000,000
2509	Other	7,000,000
013	Secretariat for Personal Identification	38,000
	Building (Suhurupaya) related Cost	
2509	Other	38,000
	Total Expenditure	10,183,640
Total Finar	ncing	10,183,640
Don	nestic	10,183,640
11 Dor	nestic Funds	10,183,640

1 - Operational Activities

03 - State Intelligence Service

	Rs '000
ਦੂ Category/Object/Item Description	2022
96 T 88	Revised
Category/Object/Item Description	Estimate
Recurrent Expenditure	2,729,060
Personal Emoluments	2,295,960
1001 Salaries and Wages	1,078,000
1002 Overtime and Holiday Payments	3,500
1003 Other Allowances	1,214,460
Travelling Expenses	230,000
1101 Domestic	225,000
1102 Foreign	5,000
Supplies	60,100
1201 Stationery and Office Requisites	12,000
1202 Fuel	36,400
1203 Diets and Uniforms	8,700
1205 Other	3,000
Maintenance Expenditure	26,000
1301 Vehicles	15,000
1302 Plant and Machinery	6,000
1303 Buildings and Structures	5,000
Services	105,000
1402 Postal and Communication	25,000
1403 Electricity and Water	32,000
1404 Rents and Local Taxes	18,000
1409 Other	30,000
Transfers	12,000
1506 Property Loan Interest to Public	12,000
Servants	
Capital Expenditure	127,200
Rehabilitation and Improvement of Capital Assets	8,500
2001 Buildings and Structures	4,000
2002 Plant, Machinery and Equipment	1,500
2003 Vehicles	3,000
Acquisition of Capital Assets	4,600
Furniture and Office Equipment	3,600
2103 Plant, Machinery and Equipment	1,000
Capacity Building	2,500
2401 Staff Training	2,500
002 Modern Technological and Infrastructure Facilities for Strengthening the National Security	111,600
2103 Plant, Machinery and Equipment	111,600
Total Expenditure	2,856,260
Total Financing	2,856,260
Domestic	2,856,260
11 Domestic Funds	2,856,260

1 - Operational Activities

04 - Sri Lanka National Cadet Corps

		Rs '000
ಕ	ਰੂ Category/Object/Item Description	2022
rojec :t	g O	Revised
Sub Project Object Item	Category/Object/Item Description	Estimate
8 0 1	Recurrent Expenditure	424,320
	Personal Emoluments	154,420
1001	Salaries and Wages	93,160
1002	Overtime and Holiday Payments	7,500
1003	Other Allowances	53,760
	Travelling Expenses	2,200
1101	Domestic	2,200
	Supplies	163,000
1201	Stationery and Office Requisites	5,000
1202	Fuel	24,000
1203	Diets and Uniforms	130,000
1205	Other	4,000
	Maintenance Expenditure	24,500
1301	Vehicles	20,000
1302	Plant and Machinery	500
1303	Buildings and Structures	4,000
	Services	80,000
1401	Transport	50,000
1402	Postal and Communication	3,000
1403	Electricity and Water	12,000
1409	Other	15,000
	Transfers	200
1506	Property Loan Interest to Public	200
	Servants	
	Capital Expenditure	27,000
	Rehabilitation and Improvement of	18,240
2001	Capital Assets	12.040
2001	Buildings and Structures	13,040
2002	Plant, Machinery and Equipment	700
2003	Vehicles	4,500
21.02	Acquisition of Capital Assets	8,760
2102	Furniture and Office Equipment	3,120
2103	Plant, Machinery and Equipment	4,840
2104	Buildings and Structures	800
T	Total Expenditure	451,320
Total Fina		451,320
	mestic	451,320
11 DO	mestic Funds	451,320

HEAD - 103 Minister of Defence 1 - Operational Activities 07 - Joint Operations Headquarters

		Rs '000
ಕ	ਉ Category/Object/Item Description	2022
roje t	a O	Revised
Sub Project Object Item	Category/Object/Item Description	Estimate
S O E	Recurrent Expenditure	82,400
	Travelling Expenses	3,000
1102	Foreign	3,000
	Supplies	18,000
1201	Stationery and Office Requisites	2,900
1202	Fuel	10,400
1205	Other	4,700
	Maintenance Expenditure	2,100
1301	Vehicles	1,500
1302	Plant and Machinery	400
1303	Buildings and Structures	200
	Services	59,300
1402	Postal and Communication	2,000
1403	Electricity and Water	3,000
1404	Rents and Local Taxes	54,000
1409	Other	300
	Capital Expenditure	3,100
	Rehabilitation and Improvement of	475
2002	Capital Assets	75
2002	Plant, Machinery and Equipment	75
2003	Vehicles	400
24.02	Acquisition of Capital Assets	225
2102	Furniture and Office Equipment	150
2103	Plant, Machinery and Equipment	75
	Capacity Building	2,400
2401	Staff Training	2,400
	Total Expenditure	85,500
Total Finan	O	85,500
	nestic	85,500
11 Don	nestic Funds	85,500

1 - Operational Activities

		Rs '000
t ,	Category/Object/Item Description	2022
roje		Revised
Sub Project Object Item		Estimate
SOH	Recurrent Expenditure	7,641
	Personal Emoluments	4,138
1001	Salaries and Wages	2,677
1002	Overtime and Holiday Payments	300
1003	Other Allowances	1,161
	Travelling Expenses	325
1101	Domestic	125
1102	Foreign	200
	Supplies	1,840
1201	Stationery and Office Requisites	428
1202	Fuel	1,374
1203	Diets and Uniforms	38
	Maintenance Expenditure	550
1301	Vehicles	500
1302	Plant and Machinery	50
	Services	788
1402	Postal and Communication	109
1409	Other	679
	Capital Expenditure	225
	Rehabilitation and Improvement of	225
	Capital Assets	
2001	Buildings and Structures	225
	Total Expenditure	7,866
Total Financ	<u> </u>	7,866
Dom		7,866
11 Dom	estic Funds	7,866

1 - Operational Activities

		Rs '000
t :	ପ୍ର Category/Object/Item Description	2022
rojec t	g J	Revised
Sub Project Object Item	Category/Object/Item Description	Estimate
8 0 11	Recurrent Expenditure	468,060
	Personal Emoluments	22,480
1001	Salaries and Wages	14,968
1002	Overtime and Holiday Payments	892
1003	Other Allowances	6,620
	Travelling Expenses	500
1101	Domestic	500
	Supplies	6,720
1201	Stationery and Office Requisites	1,500
1202	Fuel	5,200
1203	Diets and Uniforms	20
	Maintenance Expenditure	1,400
1301	Vehicles	1,300
1302	Plant and Machinery	100
	Services	4,900
1401	Transport	1,000
1402	Postal and Communication	500
1403	Electricity and Water	3,000
1404	Rents and Local Taxes	100
1409	Other	300
	Transfers	300
1506	Property Loan Interest to Public	300
	Servants	
001	Ranaviru Seva Authority	82,500
1503	Public Institutions (Personal Emoluments)	74,500
1509	Public Institutions (Other Operational Expenditure)	8,000
003	"Senehasa" Welfare Programme	8,000
002	Institute of National Security Studies, Sri Lanka	12,160
1503	Public Institutions (Personal Emoluments)	8,160
1509	Public Institutions (Other Operational Expenditure)	4,000
003	National Dangerous Drugs Control Board	297,100
1503	Public Institutions (Personal Emoluments)	222,100
1509	Public Institutions (Other Operational Expenditure)	75,000
005	National Defence College	40,000
1509	Public Institutions (Other Operational	40,000
	Expenditure)	
	Capital Expenditure	32,900
	Rehabilitation and Improvement of Capital Assets	200
2001	Buildings and Structures	100
2002	Plant, Machinery and Equipment	100
	· ·, ·	

			Rs '000
*	əpo	Category/Object/Item Description	2022
rojec	t ce C		Revised
Sub Project	Object Item Finance Code		Estimate
0)	0 11	Acquisition of Capital Assets	1,500
	2102	Furniture and Office Equipment	500
	2103	Plant, Machinery and Equipment	1,000
		Capacity Building	200
	2401	Staff Training	200
001		Ranaviru Seva Authority	2,000
	2201	Public Institutions	2,000
	131	Ranaviru Seva Authority	2,000
002		Institute of National Security Studies,	2,000
		Sri Lanka	
	2201	Public Institutions	2,000
003		National Dangerous Drugs Control	20,000
		Board	• • • • • •
	2201	Public Institutions	20,000
004		National Authority for	2,000
		Implementation of the Chemical Weapons Convention	
	2201	Public Institutions	2,000
005		National Defence College	5,000
	2201	Public Institutions	5,000
		Total Expenditure	500,960
Tot	al Financi	ing	500,960
	Dome		500,960
11	Dome	estic Funds	500,960

1 - Operational Activities

		Rs '000
#	ਲੂੰ Category/Object/Item Description	2022
Sub Project Object Item	Category/Object/Item Description	Revised
Sub Pr Object Item	nau	Estimate
<u>v</u> O ∓	Recurrent Expenditure	94,520
	Personal Emoluments	50,300
1001	Salaries and Wages	34,200
1002	Overtime and Holiday Payments	1,100
1003	Other Allowances	15,000
	Travelling Expenses	900
1101	Domestic	100
1102	Foreign	800
	9	6,700
1201	Supplies Stationary and Office Requisites	2,770
1201	Stationery and Office Requisites Fuel	3,900
1202	Diets and Uniforms	30
1203		
1301	Maintenance Expenditure Vehicles	7,850 5,000
1301		1,200
1302	Plant and Machinery	1,650
1303	Buildings and Structures	
1401	Services	23,800 3,000
1401	Transport	
1402	Postal and Communication	2,600 10,000
1403	Electricity and Water Rents and Local Taxes	1,700
1404	Other	6,500
1409	Transfers	470
1506		470
1300	Property Loan Interest to Public Servants	470
001	SAARC Regional Centers	4,500
1505	Subscriptions and Contributions Fee	4,500
	Capital Expenditure	6,600
	Rehabilitation and Improvement of	2,400
	Capital Assets	
2001	Buildings and Structures	1,400
2002	Plant, Machinery and Equipment	300
2003	Vehicles	700
	Acquisition of Capital Assets	1,500
2102	Furniture and Office Equipment	500
2103	Plant, Machinery and Equipment	1,000
	Capacity Building	700
2401	Staff Training	700
002	Sendai Framework for Disaster Risk	2,000
	Reduction 2015 -2030 (SFDRR),	
	Sustainable Development Goals (SDCs) and Nationally Determined	
	(SDGs) and Nationally Determined Contributors (NDCs)	
2509	Other	2,000
	Total Expenditure	101,120
Total Fina	•	101,120
	mestic	101,120
	mestic Funds	101,120

1 - Operational Activities

		Rs '000
.	Category/Object/Item Description	2022
rojec t	8	Revised
Sub Project Object Item	Category/Object/Item Description	Estimate
	Recurrent Expenditure	24,000
	Travelling Expenses	600
1101	Domestic	100
1102	Foreign	500
	Supplies	8,000
1201	Stationery and Office Requisites	1,000
1202	Fuel	6,500
1205	Other	500
	Maintenance Expenditure	3,600
1301	Vehicles	2,500
1302	Plant and Machinery	500
1303	Buildings and Structures	600
	Services	11,800
1401	Transport	4,000
1402	Postal and Communication	2,000
1403	Electricity and Water	4,500
1404	Rents and Local Taxes	800
1409	Other	500
	Capital Expenditure	44,400
	Rehabilitation and Improvement of Capital Assets	3,500
2001	Buildings and Structures	2,500
2002	Plant, Machinery and Equipment	500
2003	Vehicles	500
	Acquisition of Capital Assets	7,500
2102	Furniture and Office Equipment	1,000
2103	Plant, Machinery and Equipment	3,000
2104	Buildings and Structures	3,500
	Capacity Building	400
2401	Staff Training	400
	Other Capital Expenditure	30,000
2507	Research and Development	30,000
001	National Center for Cyber Security	3,000
2509	Other	3,000
	Total Expenditure	68,400
Total Finan	cing	68,400
	nestic	68,400
11 Don	nestic Funds	68,400

2 - Development Activities

12 - Infrastructure Development

		Rs '000
ct.	Category/Object/Item Description	2022
rojec :t		Revised
Sub Project Object Item Finance Code		Estimate
	Recurrent Expenditure	7,280,820
001	Sir John Kotelawala Defence	1,970,460
	University	
1503	Public Institutions (Personal	1,620,460
	Emoluments)	
1509	Public Institutions (Other Operational	350,000
	Expenditure)	- 1110
002	Sir John Kothalawala Teaching Hospital	5,145,360
1503	Public Institutions (Personal	575,360
4=00	Emoluments)	. ===
1509	Public Institutions (Other Operational	4,570,000
001	Expenditure) Interest Payments for Teaching Hospital	4,320,000
002	Other Recurrent	250,000
003	Defence Service Command and Staff	165,000
003	College	103,000
1503	Public Institutions (Personal	60,000
	Emoluments)	
1509	Public Institutions (Other Operational	105,000
	Expenditure)	
001	Capital Expenditure	257,000
001	Sir John Kotelawala Defence University	20,000
2201	Public Institutions	20,000
002	Sir John Kothalawala Teaching	50,000
002	Hospital	22,000
2201	Public Institutions	50,000
003	Defence Service Command and Staff	40,000
	College	
2201	Public Institutions	40,000
020	Strategic Defence Communication Network	140,000
2506	Infrastructure Development	140,000
027	Development of Humanitarian Search and Rescue Capacity	7,000
2509	Other	7,000
	Total Expenditure	7,537,820
Total Financ	ing	7,537,820
Dome	estic	7,537,820
11 Dome	estic Funds	7,537,820

2 - Development Activities

			Rs '000
#		ਊ Category/Object/Item Description	2022
rojec		8	Revised
Sub Project	Object Item	Category/Object/Item Description	Estimate
S	0 #	Recurrent Expenditure	318,000
001		*	318,000
001	1503	Disaster Management Center	,
	1503	Public Institutions (Personal Emoluments)	233,000
	1509	Public Institutions (Other Operational	85,000
		Expenditure)	
		Capital Expenditure	106,000
001		Disaster Management Center	9,000
	2201	Public Institutions	9,000
002		Implementation of Mitigation Project	75,000
		to Minimize the Impact of Disasters	
	2509	Other	75,000
003		Awareness and Preparedness of	15,000
		Community on Disaster Management	
	2509	Other	15,000
004		Development of a Multi-Hazard Risk	1,000
		Profile for Sri Lanka	
	2509	Other	1,000
005		Strengthening the Capacity of the	6,000
		Floods and Landslide Disaster	
		Response Mechanism	
	2103	Plant, Machinery and Equipment	6,000
		Total Expenditure	424,000
Tot	tal Fina	ncing	424,000
	Do	mestic	424,000
11	Do	mestic Funds	424,000

2 - Development Activities

Sub Project Object Item Finance Code	egory/Object/Item Description	2022
ej C		2022
1, 1, 1, 1, 1, 1, 1, 1, 1, 1, 1, 1, 1, 1		Revised
Sub Project Object Item		Estimate
***	ent Expenditure	539,210
Persona	al Emoluments	359,000
1001 Salaries	and Wages	250,000
1002 Overtin	ne and Holiday Payments	2,000
1003 Other A	Allowances	107,000
Travell	ing Expenses	11,000
1101 Domest	tic	10,000
1102 Foreign	l .	1,000
Supplie	es	6,460
1201 Statione	ery and Office Requisites	4,500
1202 Fuel		1,950
	nd Uniforms	10
Mainte	nance Expenditure	36,050
1301 Vehicles	S	35,000
1302 Plant ar	nd Machinery	1,000
	gs and Structures	50
Service	s	10,000
	and Communication	1,000
1403 Electric	ity and Water	4,000
1409 Other		5,000
Transfe	ers	3,700
-	y Loan Interest to Public	3,700
Servant		100,000
001 Flood &	& Drought Relief	100,000
1501 Welfare	e Programmes	100,000
	nce for the Damage Evaluation	13,000
1508 Other	-	13,000
Capital	Expenditure	754,475
Rehabi Capital	litation and Improvement of Assets	2,475
2001 Building	gs and Structures	2,475
Acquisi	ition of Capital Assets	3,000
2102 Furnitu	re and Office Equipment	1,000
2103 Plant, N	Machinery and Equipment	2,000
Capacit	ty Building	1,000
2401 Staff Tra	aining	1,000
001 Flood &	& Drought Relief	10,000
2509 Other		10,000
	ement of Displaced People Due Islide Threats and Landslide	500,000
	pment Assistance	500,000
	uction of Safety Centers in	50,000
District	s for People who Displaced	
	Disaster Situation	
	pment Assistance	50,000
	litation and Reconstruction	188,000
A -11- 141	ies of the Areas Affected by	
	•	
Floods	and Landslides ucture Development	188,000

				Rs '000
+		Code	Category/Object/Item Description	2022
rojec		Č e		Revised
Sub Project	Object	ltem Finan		Estimate
Tot	al F	inancin	g	1,293,685
		Domes	tic	1,293,685
11		Domes	tic Funds	1,293,685

2 - Development Activities

			Rs '000
t		ਦੂ Category/Object/Item Description	2022
rojec	#) ice	Revised
Sub Project	Object Item	Category/Object/Item Description	Estimate
0,		Recurrent Expenditure	35,000
001		Issuance of Landslide Risk	35,000
		Assessment Certificates	
	1508	Other	35,000
0.02		Capital Expenditure	1,926,830
002		Landslide Investigations, Research and Development	100,000
	2509	Other	100,000
003		Landslide Mitigation Programmes	100,000
	2509	Other	100,000
004		Development of a Landslide Risk	15,000
		Profile	
	2509	Other	15,000
005		Enhance Real Time Landslide	10,000
		Forecasting and Early Warning	
		Capacity by Expanding Automated Rain Gauge Network in Sri Lanka	
	2509	Other	10,000
006		Reduction of Landslide Vulnerability	1,563,080
		by Mitigation Measures (AIIB)	
	2509	Other	1,563,080
		12	1,485,000
		17	78,080
007		Systematic Diagnostic Assessment of Chemical Disaster Risk in Sri Lanka	5,000
		by The National Building Research	
		Organization	
	2509	Other	5,000
008		Project for Development &	750
		Deployment of Structural and Non- Structural for Effective Mitigation of	
		Landslide and Associated Hazard and	
		Related Capacity Strengthening	
	2509	(JICA)	750
	2509	Other 17	750
010		Establishment of Mini-Laboratories	3,000
		for Enhancing Capacity for Landslide	5,555
		Disaster Risk Reduction Activities	
	2500	(Badulla and Kandy) Phase 1	2 000
011	2509	Other	3,000
011		Developing the Systems for Building Assessment and Condition Reporting	25,000
	2509	Other	25,000
012		Project for Early Warning Technology	105,000
		of Rain Induced measures for	
		landslide risk reduction	
	2509	Other	105,000
		13 17	100,000 5,000
		Total Expenditure	1,961,830
		Total Experiuntine	1,701,030

				Rs '000
ಕ		Code	Category/Object/Item Description	2022
roje	_	Ce C		Revised
Sub Project	Object	ltem Finance		Estimate
Tot	al Fi	nancing		1,961,830
	I	Domest	ic	376,830
11	Ι	Domesti	c Funds	293,000
17	F	Foreign	Finance Associated Costs	83,830
	I	Foreign		1,585,000
12	F	Foreign	Loans	1,485,000
13	F	Foreign	Grants	100,000

Head 222 - Sri Lanka Army Summary

	Rs '000
Description	2022
	Revised
	Estimate
D	101 070 100
Recurrent Expenditure Personal Emoluments	191,272,180
	152,027,988
Salaries and Wages	83,767,000
Overtime and Holiday Payments Other Allowances	850,000
	67,410,988
Travelling Expenses Domestic	315,000
Foreign	100,000
	215,000
Supplies Chatianary and Office Pagaintee	30,132,000
Stationery and Office Requisites	320,000
Fuel District Control of the Control	4,440,000
Diets and Uniforms	20,382,000
Medical Supplies	1,700,000
Other	3,290,000
Maintenance Expenditure	700,000
Vehicles	450,000
Plant and Machinery	200,000
Buildings and Structures	50,000
Services	7,804,192
Transport	4,000,000
Postal and Communication	243,000
Electricity and Water	3,000,000
Rents and Local Taxes	270,692
Other	290,500
Transfers	293,000
Welfare Programmes	38,000
Property Loan Interest to Public Servants	175,000
Other	80,000
Capital Expenditure	4,874,000
Rehabilitation and Improvement of Capital	600,000
Assets Buildings and Structures	
Plant, Machinery and Equipment	175,000
Vehicles	175,000
	250,000
Acquisition of Capital Assets Vehicles	2,912,000
Furniture and Office Equipment	112,000
	130,000
Plant, Machinery and Equipment	1,145,000
Buildings and Structures	1,525,000
Capacity Building	600,000
Staff Training Other Capital Famou diture	600,000
Other Capital Expenditure Other	762,000
	762,000
Total Expenditure	196,146,180
Total Financing	196,146,180
Domestic	195,936,180
Foreign	210,000

Employment Profile

Category	Approved	Actual
Senior Level	13	11
Tertiary Level	06	01
Secondary Level	203	151
Primary Level	11,076	9,544
Other (Casual/Temporary/Contract etc.)	2,048	-
Total	13,346	9,707

Salaries and Allowances for Revised Estimates 2022 are based on actual cadre as at 31.05.2022.

HEAD - 222 Sri Lanka Army

1 - Operational Activities

01 - General Administration and Establishment Services

		Rs '000
t	୍ଟ୍ର Category/Object/Item Description	2022
rojec :t	9	Revised
Sub Project Object Item	Category/Object/Item Description	Estimate
8 0	Recurrent Expenditure	69,905,310
	Personal Emoluments	65,174,660
1001	Salaries and Wages	36,194,000
1002	Overtime and Holiday Payments	850,000
1003	Other Allowances	28,130,660
	Travelling Expenses	315,000
1101	Domestic	100,000
1102	Foreign	215,000
	Services	4,122,650
1401	Transport	3,590,000
1402	Postal and Communication	165,000
1404	Rents and Local Taxes	267,650
1409	Other	100,000
	Transfers	293,000
1501	Welfare Programmes	38,000
1506	Property Loan Interest to Public	175,000
4500	Servants	00.000
1508	Other	80,000
	Capital Expenditure	1,921,000
	Rehabilitation and Improvement of	
2001	Rehabilitation and Improvement of Capital Assets	100,000
2001	Rehabilitation and Improvement of Capital Assets Buildings and Structures	100,000 100,000
2001	Rehabilitation and Improvement of Capital Assets Buildings and Structures Acquisition of Capital Assets	100,000 100,000 500,000
	Rehabilitation and Improvement of Capital Assets Buildings and Structures Acquisition of Capital Assets Buildings and Structures	100,000 100,000 500,000 500,000
	Rehabilitation and Improvement of Capital Assets Buildings and Structures Acquisition of Capital Assets Buildings and Structures Capacity Building	100,000 100,000 500,000 500,000
2104	Rehabilitation and Improvement of Capital Assets Buildings and Structures Acquisition of Capital Assets Buildings and Structures Capacity Building Staff Training	100,000 100,000 500,000 500,000 600,000
2104	Rehabilitation and Improvement of Capital Assets Buildings and Structures Acquisition of Capital Assets Buildings and Structures Capacity Building	100,000 100,000 500,000 500,000 600,000
2104	Rehabilitation and Improvement of Capital Assets Buildings and Structures Acquisition of Capital Assets Buildings and Structures Capacity Building Staff Training Income Generated Commercial	100,000 100,000 500,000 500,000 600,000
2104 2401 001	Rehabilitation and Improvement of Capital Assets Buildings and Structures Acquisition of Capital Assets Buildings and Structures Capacity Building Staff Training Income Generated Commercial Projects *	100,000 100,000 500,000 500,000 600,000 2,000
2104 2401 001 2509	Rehabilitation and Improvement of Capital Assets Buildings and Structures Acquisition of Capital Assets Buildings and Structures Capacity Building Staff Training Income Generated Commercial Projects * Other	100,000 100,000 500,000 500,000 600,000 2,000
2104 2401 001 2509 003	Rehabilitation and Improvement of Capital Assets Buildings and Structures Acquisition of Capital Assets Buildings and Structures Capacity Building Staff Training Income Generated Commercial Projects * Other UN Peace Keeping Missions *	100,000 100,000 500,000 500,000 600,000 2,000 2,000 500,000 500,000
2104 2401 001 2509 003 2509	Rehabilitation and Improvement of Capital Assets Buildings and Structures Acquisition of Capital Assets Buildings and Structures Capacity Building Staff Training Income Generated Commercial Projects * Other UN Peace Keeping Missions * Other	100,000 100,000 500,000 500,000 600,000 2,000 2,000 500,000 500,000 149,000
2104 2401 001 2509 003 2509 005	Rehabilitation and Improvement of Capital Assets Buildings and Structures Acquisition of Capital Assets Buildings and Structures Capacity Building Staff Training Income Generated Commercial Projects * Other UN Peace Keeping Missions * Other Army Hospital Project Buildings and Structures Three-Storied Central Armory	100,000 100,000 500,000 500,000 600,000 2,000 2,000 500,000 149,000 149,000
2104 2401 001 2509 003 2509 005 2104	Rehabilitation and Improvement of Capital Assets Buildings and Structures Acquisition of Capital Assets Buildings and Structures Capacity Building Staff Training Income Generated Commercial Projects * Other UN Peace Keeping Missions * Other Army Hospital Project Buildings and Structures	100,000 100,000 500,000 500,000 600,000 2,000 2,000 500,000 149,000 149,000
2104 2401 001 2509 003 2509 005 2104	Rehabilitation and Improvement of Capital Assets Buildings and Structures Acquisition of Capital Assets Buildings and Structures Capacity Building Staff Training Income Generated Commercial Projects * Other UN Peace Keeping Missions * Other Army Hospital Project Buildings and Structures Three-Storied Central Armory Building in Panagoda Army	100,000 100,000 500,000 500,000 600,000 2,000 2,000 500,000 149,000 149,000
2104 2401 001 2509 003 2509 005 2104 013	Rehabilitation and Improvement of Capital Assets Buildings and Structures Acquisition of Capital Assets Buildings and Structures Capacity Building Staff Training Income Generated Commercial Projects * Other UN Peace Keeping Missions * Other Army Hospital Project Buildings and Structures Three-Storied Central Armory Building in Panagoda Army Cantonment	100,000 100,000 500,000 500,000 600,000 2,000 2,000 500,000 149,000 149,000 70,000
2104 2401 001 2509 003 2509 005 2104 013 2104 Total Fina	Rehabilitation and Improvement of Capital Assets Buildings and Structures Acquisition of Capital Assets Buildings and Structures Capacity Building Staff Training Income Generated Commercial Projects * Other UN Peace Keeping Missions * Other Army Hospital Project Buildings and Structures Three-Storied Central Armory Building in Panagoda Army Cantonment Buildings and Structures Total Expenditure	100,000 100,000 500,000 500,000 600,000 2,000 2,000 500,000 149,000 149,000 70,000 71,826,310 71,826,310
2104 2401 001 2509 003 2509 005 2104 013 Total Fina Do	Rehabilitation and Improvement of Capital Assets Buildings and Structures Acquisition of Capital Assets Buildings and Structures Capacity Building Staff Training Income Generated Commercial Projects * Other UN Peace Keeping Missions * Other Army Hospital Project Buildings and Structures Three-Storied Central Armory Building in Panagoda Army Cantonment Buildings and Structures Total Expenditure	100,000 100,000 500,000 500,000 600,000 2,000 2,000 500,000 149,000 149,000 70,000 71,826,310

^{*} Cash will be released considering the revenue that is credited to the Consolidated Fund

HEAD - 222 Sri Lanka Army 1 - Operational Activities 02 - Logistics

		Rs '000
ಕ	ਉ Category/Object/Item Description	2022
roje :t	<u>ව</u>	Revised
Sub Project Object Item	Category/Object/Item Description	Estimate
8 0 1	Recurrent Expenditure	36,084,320
	Personal Emoluments	2,483,278
1001	Salaries and Wages	1,453,000
1003	Other Allowances	1,030,278
	Supplies	29,750,000
1201	Stationery and Office Requisites	320,000
1202	Fuel	4,440,000
1203	Diets and Uniforms	20,000,000
1204	Medical Supplies	1,700,000
1205	Other	3,290,000
	Maintenance Expenditure	700,000
1301	Vehicles	450,000
1302	Plant and Machinery	200,000
1303	Buildings and Structures	50,000
	Services	3,151,042
1401	Transport	35,000
1402	Postal and Communication	20,000
1403	Electricity and Water	3,000,000
1404	Rents and Local Taxes	42
1409	Other	96,000
	Total Expenditure	36,084,320
Total Financing		36,084,320
Dor	nestic	36,084,320
11 Dor	nestic Funds	36,084,320

HEAD - 222 Sri Lanka Army 1 - Operational Activities 03 - Operations

		Rs '000
#	ਲੂੰ Category/Object/Item Description	2022
Sub Project Object	Category/Object/Item Description	Revised
Sub Pr Object	Finan	Estimate
S	Recurrent Expenditure	36,071,400
	Personal Emoluments	35,925,400
100		19,900,000
100	<u> </u>	16,025,400
	Services	146,000
140	Postal and Communication	58,000
140	Rents and Local Taxes	3,000
140	9 Other	85,000
	Capital Expenditure	2,953,000
	Rehabilitation and Improvement of	500,000
	Capital Assets	
200	Buildings and Structures	75,000
200	Plant, Machinery and Equipment	175,000
200	Vehicles	250,000
	Acquisition of Capital Assets	970,000
210	2 Furniture and Office Equipment	130,000
210	Plant, Machinery and Equipment	520,000
210	2 unumge unu ett detares	320,000
003	Pakistan Line of Credit	10,000
250	9 Other	10,000
	12	10,000
005	Project for Security and Counter	250,000
	Terrorism (GOSL-India)	
250	o unci	250,000
	12	200,000
006	17	50,000
006	Modern Technological and Infrastructure Facilities for	1,223,000
	Strengthening the National Security	
210	•	112,000
210	Plant, Machinery and Equipment	625,000
210	94 Buildings and Structures	486,000
	Total Expenditure	39,024,400
Total Financing		39,024,400
	Domestic	38,814,400
11	Domestic Funds	38,764,400
17	Foreign Finance Associated Costs	50,000
	Foreign	210,000
12	Foreign Loans	210,000

HEAD - 222 Sri Lanka Army

1 - Operational Activities

04 - Volunteer Force

	Rs '000
ਦੂ Category/Object/Item Descrip	tion 2022
rojec ce C	Revised
Category/Object/Item Descrip	Estimate
Recurrent Expenditure	49,211,150
Personal Emoluments	48,444,650
1001 Salaries and Wages	26,220,000
1003 Other Allowances	22,224,650
Supplies	382,000
1203 Diets and Uniforms	382,000
Services	384,500
1401 Transport	375,000
1409 Other	9,500
Total Expenditure	49,211,150
Total Financing	49,211,150
Domestic	49,211,150
11 Domestic Funds	49,211,150

Head 223 - Sri Lanka Navy Summary

	Rs '000
Description	2022
Description	Revised
	Estimate
Recurrent Expenditure	58,243,315
Personal Emoluments	42,291,240
Salaries and Wages	22,680,000
Overtime and Holiday Payments	12,500
Other Allowances	19,598,740
Travelling Expenses	58,000
Domestic	3,000
Foreign	55,000
Supplies	13,763,350
Stationery and Office Requisites	103,850
Fuel	5,190,000
Diets and Uniforms	7,420,000
Medical Supplies	290,000
Other	759,500
Maintenance Expenditure	613,500
Vehicles	475,000
Plant and Machinery	45,000
Buildings and Structures	93,500
Services	1,468,000
Transport	380,000
Postal and Communication	92,500
Electricity and Water	700,000
Rents and Local Taxes	15,000
Lease Rental for Vehicles procured	06 000
Under Operational Leasing	98,000
Other	182,500
Transfers	49,000
Property Loan Interest to Public Servants	49,000
Other Recurrent Expenditure	225
Implementation of the Official	225
Languages Policy	6.050.040
Capital Expenditure Palabilitation and Improvement of Capital	6,059,940
Rehabilitation and Improvement of Capital Assets	2,610,000
Buildings and Structures	140,000
Plant, Machinery and Equipment	2,250,000
Vehicles	220,000
Acquisition of Capital Assets	2,009,940
Vehicles	20,000
Furniture and Office Equipment	80,000
Plant, Machinery and Equipment	1,312,740
Buildings and Structures	597,200
Capacity Building	440,000
Staff Training	440,000
Other Capital Expenditure	1,000,000
Infrastructure Development	950,000
Other	50,000
Total Expenditure	64,303,255
Total Financing Domestic	64,303,255 64,303,255
Domesuc	04,303,233

Employment Profile

Category	Approved	Actual
Senior Level	08	06
Tertiary Level	19	02
Secondary Level	145	76
Primary Level	1,768	1,353
Other (Casual/Temporary/Contract etc.)		21
Total	1,940	1,458

Salaries and Allowances for Revised Estimates 2022 are based on actual cadre as at 31.05.2022.

1 - Operational Activities

01 - General Administration and Establishment Services

	Rs '000	
ਦੂ Category/Object/Item Description	2022	
roje oce C	Revised	
Category/Object/Item Description Figure 1 Figure 2 Figure 2 Figure 3 Figure 3 Figure 4 Figure 3 Figure 4 Figure 5 Figure 4 Fi	Estimate	
Recurrent Expenditure	33,635,465	
Personal Emoluments	32,590,240	
1001 Salaries and Wages	17,120,000	
1002 Overtime and Holiday Payments	12,500	
1003 Other Allowances	15,457,740	
Travelling Expenses	28,000	
1101 Domestic	3,000	
1102 Foreign	25,000	
Supplies	667,500	
1201 Stationery and Office Requisites	10,000	
1202 Fuel	120,000	
1203 Diets and Uniforms	120,000	
1204 Medical Supplies	290,000	
1205 Other	127,500	
Maintenance Expenditure	93,000	
1301 Vehicles	80,000	
1302 Plant and Machinery	7,000	
1303 Buildings and Structures	6,000	
Services	207,500	
1401 Transport	30,000	
1402 Postal and Communication	25,000	
1403 Electricity and Water	100,000	
1404 Rents and Local Taxes	15,000	
1409 Other	37,500	
Transfers	49,000	
1506 Property Loan Interest to Public	49,000	
Servants		
Other Recurrent Expenditure	225	
1703 Implementation of the Official	225	
Languages Policy		
Capital Expenditure	1,390,000	
Capacity Building	400,000	
2401 Staff Training	400,000	
001 Development of Naval Academy	100,000	
2104 Buildings and Structures	100,000	
003 Income Generated Commercial	50,000	
Projects * 2509 Other	50,000	
005 Construction of Quay at Dockyard -	800,000	
Trincomalee	550,555	
2506 Infrastructure Development	800,000	
006 International Fleet Exercise	40,000	
2401 Staff Training	40,000	
Total Expenditure	35,025,465	
Total Financing		
Domestic	35,025,465 35,025,465	
11 Domestic Funds	35,025,465	

 $[\]ensuremath{^*}$ Cash will be released considering the revenue that is credited to the Consolidated Fund

1 - Operational Activities

02 - Maritime Operations

		Rs '000
ಕ	ਲੂੰ Category/Object/Item Description	2022
Proje) and (Revised
Sub Project Object Item	Category/Object/Item Description	Estimate
	Recurrent Expenditure	6,231,500
	Supplies	6,068,500
1201	Stationery and Office Requisites	13,500
1202	Fuel	3,000,000
1203	Diets and Uniforms	2,800,000
1205	Other	255,000
	Maintenance Expenditure	13,000
1302	Plant and Machinery	13,000
	Services	150,000
1401	Transport	30,000
1403	Electricity and Water	80,000
1409	Other	40,000
	Capital Expenditure	2,602,740
	Rehabilitation and Improvement of	1,750,000
2002	Capital Assets	1 750 000
2002	Plant, Machinery and Equipment	1,750,000
2103	Acquisition of Capital Assets	75,000
	Plant, Machinery and Equipment	75,000
004	Modernization of VHF UHF Communication System	500,000
2103	Plant, Machinery and Equipment	500,000
005	Modern Technological and	20,000
000	Infrastructure Facilities for	20,000
	Strengthening the National Security	
2101	Vehicles	20,000
008	Upgrading Electrical & Electronic System of Navy Ships	162,740
2103	Plant, Machinery and Equipment	162,740
009	Upgrading VHF Clear Communication System	15,000
2103	Plant, Machinery and Equipment	15,000
010	Upgrading Microwave Communication Network	10,000
2103	Plant, Machinery and Equipment	10,000
013	Expansion of Machinery Testing and Trial Unit	20,000
2103	Plant, Machinery and Equipment	20,000
015	Upgrading SLN Private Auto Branch Exchanges & Switch Network	30,000
2103	Plant, Machinery and Equipment	30,000
016	Enhancement of infrastructure facilities at SLN Dockyard	20,000
05 0 f	incorporated with Floating Dock	•
2506	Infrastructure Development	20,000
	Total Expenditure	8,834,240 8,834,240
Total Financing		
-	mestic	8,834,240 8,834,240
11 DO	mestic Funds	0,034,240

1 - Operational Activities

03 - Logistics, Technical and Support Services

Category/Object/Item Description Revised Estimate			Rs '000
Recurrent Expenditure	t .	ဗွီ Category/Object/Item Description	2022
Recurrent Expenditure	roje	ر م	Revised
Recurrent Expenditure	Sub I	Thar	Estimate
Travelling Expenses 30,000 1102 Foreign 30,000 Supplies 6,211,800 1201 Stationery and Office Requisites 1,800,000 1202 Fuel 1,800,000 1203 Diets and Uniforms 4,000,000 1205 Other 335,000 Maintenance Expenditure 460,000 1301 Vehicles 350,000 1302 Plant and Machinery 25,000 1303 Buildings and Structures 85,000 Services 1,078,000 1401 Transport 320,000 1402 Postal and Communication 60,000 1403 Electricity and Water 500,000 1404 Lease Rental for Vehicles procured 98,000 Under Operational Leasing 100,000 Capital Expenditure 2,067,200 Rehabilitation and Improvement of Capital Assets 140,000 2002 Plant, Machinery and Equipment 500,000 2003 Vehicles 220,000 Acquisition of Capital Assets 1,070,000 2102 Furniture and Office Equipment 500,000 2103 Plant, Machinery and Equipment 500,000 2104 Buildings and Structures 490,000 2506 Infrastructure Development 130,000 2506 Infrastructure Development 130,000 2506 Infrastructure Development 130,000 2506 Infrastructure Development 7,200 2104 Buildings and Structures 7,200 Total Expenditure 9,847,000 Total Financing 9,847,000 Total Financing 9,847,000	0, O H	·	7,779,800
Supplies 6,211,800 1201 Stationery and Office Requisites 76,800 1202 Fuel 1,800,000 1203 Diets and Uniforms 4,000,000 1205 Other 335,000 Maintenance Expenditure 460,000 1301 Vehicles 350,000 1302 Plant and Machinery 25,000 1303 Buildings and Structures 85,000 Services 1,078,000 1401 Transport 320,000 1402 Postal and Communication 60,000 1403 Electricity and Water 500,000 1408 Lease Rental for Vehicles procured 98,000 Under Operational Leasing 100,000 Capital Expenditure 2,067,200 Rehabilitation and Improvement of 860,000 Capital Assets 140,000 2001 Buildings and Structures 140,000 2002 Plant, Machinery and Equipment 500,000 2102 Furniture and Office Equipment 80,000		•	
1201 Stationery and Office Requisites 76,800 1202 Fuel 1,800,000 1203 Diets and Uniforms 4,000,000 1205 Other 335,000 Maintenance Expenditure 460,000 1301 Vehicles 350,000 1302 Plant and Machinery 25,000 1303 Buildings and Structures 85,000 Services 1,078,000 1401 Transport 320,000 1402 Postal and Communication 60,000 1408 Lease Rental for Vehicles procured 98,000 Under Operational Leasing 100,000 1409 Other 100,000 Capital Expenditure 2,067,200 Rehabilitation and Improvement of 860,000 Capital Assets 140,000 2002 Plant, Machinery and Equipment 500,000 2003 Vehicles 220,000 Acquisition of Capital Assets 1,070,000 2102 Furniture and Office Equipment 80,000	1102	Foreign	30,000
1202 Fuel 1,800,000 1203 Diets and Uniforms 4,000,000 1205 Other 335,000 Maintenance Expenditure 460,000 1301 Vehicles 350,000 1302 Plant and Machinery 25,000 1303 Buildings and Structures 85,000 Services 1,078,000 1401 Transport 320,000 1402 Postal and Communication 60,000 1403 Electricity and Water 500,000 1408 Lease Rental for Vehicles procured 98,000 Under Operational Leasing 100,000 1409 Other 100,000 Capital Expenditure 2,067,200 Rehabilitation and Improvement of 860,000 Capital Assets 140,000 2002 Plant, Machinery and Equipment 500,000 2003 Vehicles 220,000 Acquisition of Capital Assets 1,070,000 2102 Furniture and Office Equipment 80,000		Supplies	6,211,800
1203 Diets and Uniforms	1201	Stationery and Office Requisites	76,800
1205 Other 335,000	1202	Fuel	1,800,000
Maintenance Expenditure 460,000 1301 Vehicles 350,000 1302 Plant and Machinery 25,000 1303 Buildings and Structures 85,000 Services 1,078,000 1401 Transport 320,000 1402 Postal and Communication 60,000 1403 Electricity and Water 500,000 1408 Lease Rental for Vehicles procured 98,000 Under Operational Leasing 100,000 Capital Expenditure 2,067,200 Rehabilitation and Improvement of Capital Assets 860,000 2001 Buildings and Structures 140,000 2002 Plant, Machinery and Equipment 500,000 2003 Vehicles 220,000 Acquisition of Capital Assets 1,070,000 2102 Furniture and Office Equipment 80,000 2103 Plant, Machinery and Equipment 500,000 2104 Buildings and Structures 490,000 Other Capital Expenditure 130,000 2506	1203	Diets and Uniforms	4,000,000
1301 Vehicles 350,000 1302 Plant and Machinery 25,000 1303 Buildings and Structures 85,000 Services 1,078,000 1401 Transport 320,000 1402 Postal and Communication 60,000 1403 Electricity and Water 500,000 1408 Lease Rental for Vehicles procured 98,000 Under Operational Leasing 100,000 200 Other 2,067,200 Rehabilitation and Improvement of Capital Expenditure 2,067,200 Rehabilitation and Improvement of Capital Assets 140,000 2002 Plant, Machinery and Equipment 500,000 2003 Vehicles 220,000 Acquisition of Capital Assets 1,070,000 2102 Furniture and Office Equipment 80,000 2103 Plant, Machinery and Equipment 500,000 2104 Buildings and Structures 490,000 2506 Infrastructure Development 130,000 001 Relocation of Navy Camps in North and East Prov	1205	Other	335,000
1302 Plant and Machinery 25,000 1303 Buildings and Structures 85,000 Services 1,078,000 1401 Transport 320,000 1402 Postal and Communication 60,000 1403 Electricity and Water 500,000 1408 Lease Rental for Vehicles procured 98,000 Under Operational Leasing 100,000 Capital Expenditure 2,067,200 Rehabilitation and Improvement of Capital Assets 140,000 2002 Plant, Machinery and Equipment 500,000 2003 Vehicles 220,000 Acquisition of Capital Assets 1,070,000 2102 Furniture and Office Equipment 80,000 2103 Plant, Machinery and Equipment 500,000 2104 Buildings and Structures 490,000 Other Capital Expenditure 130,000 2506 Infrastructure Development 130,000 Relocation of Navy Camps in North and East Province 2104 Buildings and Structures 7,200 Total Expenditure 9,847,000 Total Financing 9,847,000 1,000 1,0000 1,0000 1,0000 1,00000 1,000000 1,0000000 1,0000000000		Maintenance Expenditure	460,000
1303 Buildings and Structures 1,078,000 1401 Transport 320,000 1402 Postal and Communication 60,000 1403 Electricity and Water 500,000 1408 Lease Rental for Vehicles procured 98,000 Under Operational Leasing 100,000 Capital Expenditure 2,067,200 Rehabilitation and Improvement of Capital Assets 2001 Buildings and Structures 140,000 2002 Plant, Machinery and Equipment 500,000 2003 Vehicles 222,0000 Acquisition of Capital Assets 1,070,000 2102 Furniture and Office Equipment 80,000 2103 Plant, Machinery and Equipment 500,000 2104 Buildings and Structures 490,000 2105 Infrastructure Development 130,000 2506 Infrastructure Development 130,000 101 Relocation of Navy Camps in North 7,200 and East Province 2104 Buildings and Structures 7,200 Total Expenditure 9,847,000 Total Financing 9,847,000 Total Financing 9,847,000 102 103	1301	Vehicles	350,000
Services 1,078,000 1401 Transport 320,000 1402 Postal and Communication 60,000 1403 Electricity and Water 500,000 1408 Lease Rental for Vehicles procured 98,000 Under Operational Leasing 100,000 Capital Expenditure 2,067,200 Rehabilitation and Improvement of Capital Assets 140,000 2001 Buildings and Structures 140,000 2002 Plant, Machinery and Equipment 500,000 2003 Vehicles 220,000 Acquisition of Capital Assets 1,070,000 2102 Furniture and Office Equipment 500,000 2103 Plant, Machinery and Equipment 500,000 2104 Buildings and Structures 490,000 Other Capital Expenditure 130,000 2506 Infrastructure Development 130,000 001 Relocation of Navy Camps in North 7,200 and East Province 2104 Buildings and Structures 7,200 Total Expenditure 9,847,000 Total Financing 9,847,000 Total Financing 9,847,000 Total Financing 9,847,000 1000 1000 1000 1000 1000 1000 1000 1000 1000 1000 1000 1000 1000 1000 1000 1000 1000 1000 1000 1000 1000 1000 1000 1000 1000 1000 1000 1000 1000 1000 1000	1302	Plant and Machinery	25,000
1401 Transport 320,000 1402 Postal and Communication 60,000 1403 Electricity and Water 500,000 1408 Lease Rental for Vehicles procured 98,000 Under Operational Leasing 100,000 Capital Expenditure 2,067,200 Rehabilitation and Improvement of Capital Assets 860,000 2001 Buildings and Structures 140,000 2002 Plant, Machinery and Equipment 500,000 2003 Vehicles 220,000 Acquisition of Capital Assets 1,070,000 2102 Furniture and Office Equipment 80,000 2103 Plant, Machinery and Equipment 500,000 2104 Buildings and Structures 490,000 Other Capital Expenditure 130,000 2506 Infrastructure Development 130,000 001 Relocation of Navy Camps in North and East Province 7,200 2104 Buildings and Structures 9,847,000 Total Expenditure 9,847,000 Total Financing 9,847,000 Domestic 9,847,000	1303	Buildings and Structures	85,000
1402 Postal and Communication 60,000 1403 Electricity and Water 500,000 1408 Lease Rental for Vehicles procured 98,000 Under Operational Leasing 100,000 Capital Expenditure 2,067,200 Rehabilitation and Improvement of Capital Assets 860,000 2001 Buildings and Structures 140,000 2002 Plant, Machinery and Equipment 500,000 2003 Vehicles 220,000 Acquisition of Capital Assets 1,070,000 2102 Furniture and Office Equipment 80,000 2103 Plant, Machinery and Equipment 500,000 2104 Buildings and Structures 490,000 Other Capital Expenditure 130,000 2506 Infrastructure Development 130,000 001 Relocation of Navy Camps in North and East Province 7,200 2104 Buildings and Structures 9,847,000 Total Expenditure 9,847,000 Total Financing 9,847,000 Domestic 9,847,000		Services	1,078,000
1403 Electricity and Water 500,000 1408 Lease Rental for Vehicles procured Under Operational Leasing 98,000 1409 Other 100,000 Capital Expenditure 2,067,200 Rehabilitation and Improvement of Capital Assets 860,000 2001 Buildings and Structures 140,000 2002 Plant, Machinery and Equipment 500,000 2003 Vehicles 220,000 Acquisition of Capital Assets 1,070,000 2102 Furniture and Office Equipment 80,000 2103 Plant, Machinery and Equipment 500,000 2104 Buildings and Structures 490,000 Other Capital Expenditure 130,000 2506 Infrastructure Development 130,000 001 Relocation of Navy Camps in North and East Province 7,200 2104 Buildings and Structures 7,200 Total Expenditure 9,847,000 Total Expenditure 9,847,000 Total Expenditure 9,847,000	1401	Transport	320,000
1408 Lease Rental for Vehicles procured Under Operational Leasing 98,000 1409 Other 100,000 Capital Expenditure 2,067,200 Rehabilitation and Improvement of Capital Assets 860,000 2001 Buildings and Structures 140,000 2002 Plant, Machinery and Equipment 500,000 2003 Vehicles 220,000 Acquisition of Capital Assets 1,070,000 2102 Furniture and Office Equipment 80,000 2103 Plant, Machinery and Equipment 500,000 2104 Buildings and Structures 490,000 Other Capital Expenditure 130,000 2506 Infrastructure Development 130,000 001 Relocation of Navy Camps in North and East Province 7,200 2104 Buildings and Structures 7,200 Total Expenditure 9,847,000 Total Expenditure 9,847,000 Total Expenditure 9,847,000 Domestic	1402	Postal and Communication	60,000
Under Operational Leasing 100,000	1403	Electricity and Water	500,000
1409 Other 100,000 Capital Expenditure 2,067,200 Rehabilitation and Improvement of Capital Assets 860,000 2001 Buildings and Structures 140,000 2002 Plant, Machinery and Equipment 500,000 2003 Vehicles 220,000 Acquisition of Capital Assets 1,070,000 2102 Furniture and Office Equipment 80,000 2103 Plant, Machinery and Equipment 500,000 2104 Buildings and Structures 490,000 2506 Infrastructure Development 130,000 001 Relocation of Navy Camps in North and East Province 7,200 2104 Buildings and Structures 7,200 Total Expenditure 9,847,000 Total Financing 9,847,000 Domestic 9,847,000	1408	Lease Rental for Vehicles procured	98,000
Capital Expenditure 2,067,200 Rehabilitation and Improvement of Capital Assets 860,000 2001 Buildings and Structures 140,000 2002 Plant, Machinery and Equipment 500,000 2003 Vehicles 220,000 Acquisition of Capital Assets 1,070,000 2102 Furniture and Office Equipment 80,000 2103 Plant, Machinery and Equipment 500,000 2104 Buildings and Structures 490,000 Other Capital Expenditure 130,000 2506 Infrastructure Development 130,000 001 Relocation of Navy Camps in North and East Province 7,200 2104 Buildings and Structures 7,200 Total Expenditure 9,847,000 Total Financing 9,847,000 Domestic 9,847,000		Under Operational Leasing	
Rehabilitation and Improvement of Capital Assets 860,000 Capital Assets 2001 Buildings and Structures 140,000 2002 Plant, Machinery and Equipment 500,000 2003 Vehicles 220,000 Acquisition of Capital Assets 1,070,000 2102 Furniture and Office Equipment 80,000 2103 Plant, Machinery and Equipment 500,000 2104 Buildings and Structures 490,000 0506 Infrastructure Development 130,000 001 Relocation of Navy Camps in North and East Province 7,200 2104 Buildings and Structures 7,200 Total Expenditure 9,847,000 Total Expenditure 9,847,000 Domestic	1409		100,000
2001 Buildings and Structures 140,000 2002 Plant, Machinery and Equipment 500,000 2003 Vehicles 220,000 Acquisition of Capital Assets 1,070,000 2102 Furniture and Office Equipment 80,000 2103 Plant, Machinery and Equipment 500,000 2104 Buildings and Structures 490,000 2506 Infrastructure Development 130,000 001 Relocation of Navy Camps in North and East Province 7,200 2104 Buildings and Structures 7,200 Total Expenditure 9,847,000 Total Expenditure 9,847,000 Total Financing 9,847,000 Domestic			
2002 Plant, Machinery and Equipment 500,000 2003 Vehicles 220,000 Acquisition of Capital Assets 1,070,000 2102 Furniture and Office Equipment 80,000 2103 Plant, Machinery and Equipment 500,000 2104 Buildings and Structures 490,000 0506 Infrastructure Development 130,000 001 Relocation of Navy Camps in North and East Province 7,200 2104 Buildings and Structures 7,200 Total Expenditure 9,847,000 Total Financing 9,847,000 Domestic 9,847,000		<u>-</u>	860,000
2003 Vehicles 220,000 Acquisition of Capital Assets 1,070,000 2102 Furniture and Office Equipment 80,000 2103 Plant, Machinery and Equipment 500,000 2104 Buildings and Structures 490,000 Other Capital Expenditure 130,000 2506 Infrastructure Development 130,000 001 Relocation of Navy Camps in North and East Province 7,200 2104 Buildings and Structures 7,200 Total Expenditure 9,847,000 Total Financing 9,847,000 Domestic 9,847,000	2001	Buildings and Structures	140,000
Acquisition of Capital Assets 1,070,000 2102 Furniture and Office Equipment 80,000 2103 Plant, Machinery and Equipment 500,000 2104 Buildings and Structures 490,000 Other Capital Expenditure 130,000 2506 Infrastructure Development 130,000 001 Relocation of Navy Camps in North and East Province 7,200 2104 Buildings and Structures 7,200 Total Expenditure 9,847,000 Total Financing 9,847,000 Domestic 9,847,000	2002	Plant, Machinery and Equipment	500,000
2102 Furniture and Office Equipment 80,000 2103 Plant, Machinery and Equipment 500,000 2104 Buildings and Structures 490,000 Other Capital Expenditure 130,000 2506 Infrastructure Development 130,000 001 Relocation of Navy Camps in North and East Province 7,200 2104 Buildings and Structures 7,200 Total Expenditure 9,847,000 Total Financing 9,847,000 Domestic 9,847,000	2003	Vehicles	220,000
2103 Plant, Machinery and Equipment 500,000 2104 Buildings and Structures 490,000 Other Capital Expenditure 130,000 2506 Infrastructure Development 130,000 001 Relocation of Navy Camps in North and East Province 7,200 2104 Buildings and Structures 7,200 Total Expenditure 9,847,000 Total Financing 9,847,000 Domestic 9,847,000		Acquisition of Capital Assets	1,070,000
2104 Buildings and Structures 490,000 Other Capital Expenditure 130,000 2506 Infrastructure Development 130,000 001 Relocation of Navy Camps in North and East Province 7,200 2104 Buildings and Structures 7,200 Total Expenditure 9,847,000 Total Financing 9,847,000 Domestic 9,847,000	2102	Furniture and Office Equipment	80,000
Other Capital Expenditure 130,000 2506 Infrastructure Development 130,000 001 Relocation of Navy Camps in North and East Province 7,200 2104 Buildings and Structures 7,200 Total Expenditure 9,847,000 Total Financing 9,847,000 Domestic 9,847,000	2103	Plant, Machinery and Equipment	500,000
2506 Infrastructure Development 130,000 001 Relocation of Navy Camps in North and East Province 7,200 2104 Buildings and Structures 7,200 Total Expenditure 9,847,000 Total Financing 9,847,000 Domestic 9,847,000	2104	Buildings and Structures	490,000
001 Relocation of Navy Camps in North and East Province 7,200 2104 Buildings and Structures 7,200 Total Expenditure 9,847,000 Total Financing 9,847,000 Domestic 9,847,000		Other Capital Expenditure	130,000
and East Province 7,200 2104 Buildings and Structures 7,200 Total Expenditure 9,847,000 Total Financing 9,847,000 Domestic 9,847,000	2506	Infrastructure Development	130,000
Total Expenditure 9,847,000 Total Financing 9,847,000 Domestic 9,847,000	001		7,200
Total Expenditure 9,847,000 Total Financing 9,847,000 Domestic 9,847,000	2104	Buildings and Structures	7,200
Total Financing 9,847,000 Domestic 9,847,000		8	9,847,000
Domestic 9,847,000			9,847,000
Domestic Funds 9,847,000	Domestic		
	11 Dom	nestic Funds	9,847,000

1 - Operational Activities

04 - Volunteer Force

			Rs '000
+-		ਊ Category/Object/Item Description	2022
Sub Project		Category/Object/Item Description	Revised
ıb Pı	Object Item	na n	Estimate
S	<u>O</u> 31		40 -040
		Recurrent Expenditure	10,596,550
		Personal Emoluments	9,701,000
	1001	Salaries and Wages	5,560,000
	1003	Other Allowances	4,141,000
		Supplies	815,550
	1201	Stationery and Office Requisites	3,550
	1202	Fuel	270,000
	1203	Diets and Uniforms	500,000
	1205	Other	42,000
		Maintenance Expenditure	47,500
	1301	Vehicles	45,000
	1303	Buildings and Structures	2,500
		Services	32,500
	1402	Postal and Communication	7,500
	1403	Electricity and Water	20,000
	1409	Other	5,000
		Total Expenditure	10,596,550
Tot	al Fina	ncing	10,596,550
	Do	mestic	10,596,550
11	Do	mestic Funds	10,596,550

Head 224 - Sri Lanka Air Force Summary

	Rs '000
Description	2022
	Revised Estimate
Recurrent Expenditure	42,847,360
Personal Emoluments	32,216,160
Salaries and Wages	16,730,000
Overtime and Holiday Payments	52,000
Other Allowances	15,434,160
Travelling Expenses	45,000
Domestic	15,000
Foreign	30,000
Supplies	7,027,000
Stationery and Office Requisites	27,000
Fuel	1,920,000
Diets and Uniforms	3,870,000
Medical Supplies	180,000
Other	1,030,000
Maintenance Expenditure	1,812,000
Vehicles	237,000
Plant and Machinery	1,500,000
Buildings and Structures	75,000
Services	1,629,200
Transport	300,000
Postal and Communication	48,300
Electricity and Water	1,000,000
Rents and Local Taxes	4,800
Lease Rental for Vehicles procured	4,000
Under Operational Leasing	136,100
Other	140,000
Transfers	118,000
Property Loan Interest to Public Servants	48,000
Other	70,000
Capital Expenditure	12,272,290
Rehabilitation and Improvement of Capital	6,752,290
Assets	0,732,290
Buildings and Structures	130,000
Plant, Machinery and Equipment	6,462,290
Vehicles	160,000
Acquisition of Capital Assets	4,307,000
Vehicles	2,206,000
Furniture and Office Equipment	61,000
Plant, Machinery and Equipment	1,854,000
Buildings and Structures	186,000
Capacity Building	500,000
Staff Training	500,000
Other Capital Expenditure	713,000
Other	713,000
Total Expenditure	55,119,650
Total Financing	55,119,650
Domestic	54,911,650
Foreign	208,000

Employment Profile

Category	Approved	Actual
Senior Level	08	06
Tertiary Level	05	02
Secondary Level	173	100
Primary Level	2,878	2,252
Other (Casual/Temporary/Contract etc.)		107
Total	3,064	2,467

HEAD - 224 Sri Lanka Air Force

1 - Operational Activities

01 - General Administration and Establishment Services

		Rs '000
+ J	Category/Object/Item Description	2022
rojec t		Revised
Sub Project Object Item		Estimate
0 0 1 1	Recurrent Expenditure	42,847,360
	Personal Emoluments	32,216,160
1001	Salaries and Wages	16,730,000
1002	Overtime and Holiday Payments	52,000
1003	Other Allowances	15,434,160
	Travelling Expenses	45,000
1101	Domestic	15,000
1102	Foreign	30,000
	Supplies	7,027,000
1201	Stationery and Office Requisites	27,000
1202	Fuel	1,920,000
1203	Diets and Uniforms	3,870,000
1204	Medical Supplies	180,000
1205	Other	1,030,000
	Maintenance Expenditure	1,812,000
1301	Vehicles	237,000
1302	Plant and Machinery	1,500,000
1303	Buildings and Structures	75,000
	Services	1,629,200
1401	Transport	300,000
1402	Postal and Communication	48,300
1403	Electricity and Water	1,000,000
1404	Rents and Local Taxes	4,800
1408	Lease Rental for Vehicles procured	136,100
1400	Under Operational Leasing	140,000
1409	Other	140,000
1506	Transfers	118,000 48,000
1306	Property Loan Interest to Public Servants	40,000
1508	Other	70,000
	Capital Expenditure	12,272,290
	Rehabilitation and Improvement of	6,752,290
	Capital Assets	
2001	Buildings and Structures	130,000
2002	Plant, Machinery and Equipment	6,462,290
2003	Vehicles	160,000
	Acquisition of Capital Assets	2,101,000
2102	Furniture and Office Equipment	61,000
2103	Plant, Machinery and Equipment	1,854,000
2104	Buildings and Structures	186,000
	Capacity Building	500,000
2401	Staff Training	500,000
003	UN Peace Keeping Missions *	400,000
2509	Other	400,000
007	Indian Line of Credit	15,000
2509	Other	15,000
	2	15,000
008	06 Nos of PT 6 Primary Air Craft	62,000
2101	Vehicles	62,000

		Rs '000
#	ਦੂ Category/Object/Item Description	2022
rojec	9	Revised
Sub Project	Category/Object/Item Description	Estimate
009	02 Nos of Y – 12 Light Transport Air	1,188,000
	Craft	,,
	2101 Vehicles	1,188,000
010	Pakistan Line of Credit	298,000
	2509 Other	298,000
	12	193,000
	17	105,000
011	4 Nos of Used Trainer Helicopters	700,000
	2101 Vehicles	700,000
012	Modern Technological and	256,000
	Infrastructure Facilities for	
	Strengthening the National Security	257,000
	2101 Vehicles	256,000
	Total Expenditure	55,119,650
Tot	al Financing	55,119,650
	Domestic	54,911,650
11	Domestic Funds	54,806,650
17	Foreign Finance Associated Costs	105,000
	Foreign	208,000
12	Foreign Loans	208,000

 $[\]ensuremath{^{*}}$ Cash will be released considering the revenue that is credited to the Consolidated Fund

Head 304 - Department of Meteorology Summary

	Rs '000
Description	2022
	Revised
	Estimate
Recurrent Expenditure	363,540
Personal Emoluments	279,540
Salaries and Wages	172,000
Overtime and Holiday Payments	35,000
Other Allowances	72,540
Travelling Expenses	2,100
Domestic	1,200
Foreign	900
Supplies	11,650
Stationery and Office Requisites	7,000
Fuel	4,550
Diets and Uniforms	100
Maintenance Expenditure	7,900
Vehicles	5,000
Plant and Machinery	2,600
Buildings and Structures	300
Services	37,000
Transport	2,000
Postal and Communication	17,000
Electricity and Water	11,000
Rents and Local Taxes	1,000
Other	6,000
Transfers	25,350
Subscriptions and Contributions Fee	23,500
Property Loan Interest to Public Servants	1,850
Capital Expenditure	425,030
Rehabilitation and Improvement of Capital	E 000
Assets	5,000
Buildings and Structures	5,000
Acquisition of Capital Assets	41,100
Furniture and Office Equipment	700
Plant, Machinery and Equipment	38,200
Land and Land Improvements	2,200
Capacity Building	1,430
Staff Training	1,430
Other Capital Expenditure	377,500
Other	377,500
Total Expenditure	788,570
Total Financing	788,570
Domestic	658,570
Foreign	130,000

Employment Profile

Category	Approved	Actual
Senior Level	54	44
Tertiary Level	29	02
Secondary Level	238	198
Primary Level	139	116
Other (Casual/Temporary/Contract etc.)		
Total	460	360

HEAD - 304 Department of Meteorology

2 - Development Activities

01 - Meteorological Services

		Rs '000
t	ਰੋ Category/Object/Item Description	2022
rojec t	O eg	Revised
Sub Project Object Item	Category/Object/Item Description	Estimate
8 0	Recurrent Expenditure	363,540
	Personal Emoluments	279,540
1001	Salaries and Wages	172,000
1002	Overtime and Holiday Payments	35,000
1003	Other Allowances	72,540
	Travelling Expenses	2,100
1101	Domestic	1,200
1102	Foreign	900
	Supplies	11,650
1201	Stationery and Office Requisites	7,000
1202	Fuel	4,550
1203	Diets and Uniforms	100
	Maintenance Expenditure	7,900
1301	Vehicles	5,000
1302	Plant and Machinery	2,600
1303	Buildings and Structures	300
	Services	37,000
1401	Transport	2,000
1402	Postal and Communication	17,000
1403	Electricity and Water	11,000
1404	Rents and Local Taxes	1,000
1409	Other	6,000
	Transfers	25,350
1505		23,500
1506	Subscriptions and Contributions Fee	1,850
	Property Loan Interest to Public Servants	1,050
	Capital Expenditure	425,030
	Rehabilitation and Improvement of	5,000
2001	Capital Assets	5,000
2001	Buildings and Structures	· ·
2102	Acquisition of Capital Assets	6,100
2102	Furniture and Office Equipment	700
2103	Plant, Machinery and Equipment	3,200
2105	Land and Land Improvements	2,200
2404	Capacity Building	1,430
2401	Staff Training	1,430
008	Awareness Building	1,500
2509	Other	1,500
013	Meteorological Equipment	35,000
2103	Plant, Machinery and Equipment	35,000
016	Doppler Weather Radar Systems (JICA)	376,000
2509	Other	376,000
	13	130,000
	17	246,000
	Total Expenditure	788,570
Total Fina	-	788,570
	mestic	658,570
	mestic Funds	412,570 246,000
17 Foreign Finance Associated Costs		
	eign	130,000
13 For	eign Grants	130,000

Head 320 - Department of Civil Security Summary

	Rs '000
Description	2022
	Revised Estimate
Recurrent Expenditure	20,030,580
Personal Emoluments	19,060,580
Salaries and Wages	11,828,580
Overtime and Holiday Payments	5,000
Other Allowances	7,227,000
Travelling Expenses	150,500
Domestic	150,000
Foreign	500
Supplies	660,200
Stationery and Office Requisites	15,000
Fuel	82,200
Diets and Uniforms	535,000
Other	28,000
Maintenance Expenditure	91,500
Vehicles	60,000
Plant and Machinery	5,000
Buildings and Structures	26,500
Services	57,300
Transport	3,500
Postal and Communication	5,500
Electricity and Water	36,000
Rents and Local Taxes	6,300
Other	6,000
Transfers	10,500
Welfare Programmes	10,000
Property Loan Interest to Public Servants	500
Capital Expenditure	170,500
Rehabilitation and Improvement of Capital Assets	36,500
Buildings and Structures	15,000
Plant, Machinery and Equipment	6,500
Vehicles	15,000
Acquisition of Capital Assets	11,000
Furniture and Office Equipment	4,000
Plant, Machinery and Equipment	7,000
Capacity Building	3,000
Staff Training	3,000
Other Capital Expenditure	120,000
Other	120,000
Total Expenditure	20,201,080
Total Financing	20,201,080
Domestic	20,201,080

Employment Profile

Category	Approved	Actual
Senior Level	23	19
Tertiary Level	84	59
Secondary Level	126	74
Primary Level	39,960	34,705
Other (Casual/Temporary/Contract etc.)		
Total	40,193	34,857

HEAD - 320 Department of Civil Security

1 - Operational Activities

01 - Implementation of Home Guard Scheme

		Rs '000
せ	ੈ Category/Object/Item Description	2022
Proje et	O oce C	Revised
Sub Project Object Item	Category/Object/Item Description	Estimate
O	Recurrent Expenditure	20,030,580
	Personal Emoluments	19,060,580
1001	Salaries and Wages	11,828,580
1002	Overtime and Holiday Payments	5,000
1003	Other Allowances	7,227,000
	Travelling Expenses	150,500
1101	Domestic	150,000
1102	Foreign	500
	Supplies	660,200
1201	Stationery and Office Requisites	15,000
1202	Fuel	82,200
1203	Diets and Uniforms	535,000
1205	Other	28,000
	Maintenance Expenditure	91,500
1301	Vehicles	60,000
1302	Plant and Machinery	5,000
1303	Buildings and Structures	26,500
	Services	57,300
1401	Transport	3,500
1402	Postal and Communication	5,500
1403	Electricity and Water	36,000
1404	Rents and Local Taxes	6,300
1409	Other	6,000
	Transfers	10,500
1501	Welfare Programmes	10,000
1506	Property Loan Interest to Public	500
	Servants	450 500
	Capital Expenditure Rehabilitation and Improvement of	170,500 36,500
	Capital Assets	50,500
2001	Buildings and Structures	15,000
2002	Plant, Machinery and Equipment	6,500
2003	Vehicles	15,000
	Acquisition of Capital Assets	11,000
2102	Furniture and Office Equipment	4,000
2103	Plant, Machinery and Equipment	7,000
	Capacity Building	3,000
2401	Staff Training	3,000
001	Income Generated Commercial Projects *	120,000
2509	Other	120,000
	Total Expenditure	20,201,080
Total Fina	_	20,201,080
	mestic	20,201,080
11 Do:	mestic Funds	20,201,080

^{*} Cash will be released considering the revenue that is credited to the Consolidated Fund

Head 325 - Department of Sri Lanka Coast Guard Summary

Electricity and Water		Rs '000
Recurrent Expenditure 65,600 Personal Emoluments 25 Salaries and Wages 25 Travelling Expenses 400 Domestic 25 Foreign 15 Supplies 27,800 Stationery and Office Requisites 4,700 Fuel 2,400 Diets and Uniforms 8,700 Other 12,000 Maintenance Expenditure 14,000 Vehicles 8,000 Plant and Machinery 3,500 Buildings and Structures 25,000 Services 23,100 Transport 2,000 Postal and Communication 3,000 Electricity and Water 13,000 Rents and Local Taxes 50 Other 4,600 Other Recurrent Expenditure 50 Implementation of the Official Languages Policy 50 Capital Expenditure 441,000 Rehabilitation and Improvement of Capital 273,000 Rehabilitation and Equipment 250,000	Description	2022
Recurrent Expenditure 65,600 Personal Emoluments 256 Salaries and Wages 255 Travelling Expenses 400 Domestic 256 Foreign 15 Supplies 27,800 Stationery and Office Requisites 4,700 Fuel 2,400 Diets and Uniforms 8,700 Other 12,000 Maintenance Expenditure 14,000 Vehicles 8,000 Plant and Machinery 3,500 Buildings and Structures 2,500 Services 23,100 Transport 2,000 Postal and Communication 3,000 Electricity and Water 15,000 Rents and Local Taxes 500 Other 4,600 Other Recurrent Expenditure 50 Implementation of the Official 50 Languages Policy 50 Capital Expenditure 441,000 Rehabilitation and Improvement of Capital 273,000 Rehabilitation and Im		Revised
Personal Emoluments 256 Salaries and Wages 256 Travelling Expenses 400 Domestic 256 Foreign 155 Supplies 27,800 Stationery and Office Requisites 4,700 Fuel 2,400 Diets and Uniforms 8,700 Other 12,000 Maintenance Expenditure 14,000 Vehicles 8,000 Plant and Machinery 3,500 Buildings and Structures 2,500 Services 23,100 Transport 2,000 Postal and Communication 3,000 Electricity and Water 13,000 Rents and Local Taxes 500 Other 4,600 Other Recurrent Expenditure 56 Implementation of the Official Languages Policy 56 Capital Expenditure 441,000 Rehabilitation and Improvement of Capital 273,000 Rehabilitation and Improvement of Capital 273,000 Acquisition of Capital Assets 163,000<		Estimate
Personal Emoluments 256 Salaries and Wages 256 Travelling Expenses 400 Domestic 256 Foreign 155 Supplies 27,800 Stationery and Office Requisites 4,700 Fuel 2,400 Diets and Uniforms 8,700 Other 12,000 Maintenance Expenditure 14,000 Vehicles 8,000 Plant and Machinery 3,500 Buildings and Structures 2,500 Services 23,100 Transport 2,000 Postal and Communication 3,000 Electricity and Water 13,000 Rents and Local Taxes 500 Other 4,600 Other Recurrent Expenditure 56 Implementation of the Official Languages Policy 56 Capital Expenditure 441,000 Rehabilitation and Improvement of Capital 273,000 Rehabilitation and Improvement of Capital 273,000 Acquisition of Capital Assets 163,000<	Pagurrant Evnanditura	65 600
Salaries and Wages 256 Travelling Expenses 400 Domestic 256 Foreign 155 Supplies 27,800 Stationery and Office Requisites 4,700 Fuel 2,400 Diets and Uniforms 8,700 Other 12,000 Maintenance Expenditure 14,000 Vehicles 8,000 Plant and Machinery 3,500 Buildings and Structures 2,500 Services 23,100 Transport 2,000 Postal and Communication 3,000 Electricity and Water 13,000 Rents and Local Taxes 500 Other 4,600 Other Recurrent Expenditure 500 Implementation of the Official 500 Languages Policy 500 Capital Expenditure 441,000 Rehabilitation and Improvement of Capital 273,000 Assets 17,000 Plant, Machinery and Equipment 250,000 Vehicles		
Travelling Expenses 400 Domestic 250 Foreign 151 Supplies 27,800 Stationery and Office Requisites 4,700 Fuel 2,400 Diets and Uniforms 8,700 Other 12,000 Maintenance Expenditure 14,000 Vehicles 8,000 Plant and Machinery 3,500 Buildings and Structures 2,500 Services 23,100 Transport 2,000 Postal and Communication 3,000 Electricity and Water 13,000 Rents and Local Taxes 500 Other 4,600 Other Recurrent Expenditure 50 Implementation of the Official 50 Languages Policy 5 Capital Expenditure 441,000 Rehabilitation and Improvement of Capital 273,000 Rehabilitation of Capital Assets 17,000 Furniture and Office Equipment 1,000 Plant, Machinery and Equipment 1,000		
Domestic 256 Foreign 156 Supplies 27,800 Stationery and Office Requisites 4,700 Fuel 2,400 Diets and Uniforms 8,700 Other 12,000 Maintenance Expenditure 14,000 Vehicles 8,000 Plant and Machinery 3,500 Buildings and Structures 2,500 Services 23,100 Transport 2,000 Postal and Communication 3,000 Electricity and Water 13,000 Rents and Local Taxes 500 Other 4,600 Other Recurrent Expenditure 56 Implementation of the Official Languages Policy 56 Capital Expenditure 441,000 Rehabilitation and Improvement of Capital Assets 17,000 Buildings and Structures 17,000 Plant, Machinery and Equipment 25,000 Acquisition of Capital Assets 163,000 Furniture and Office Equipment 1,000 Plant, Machinery and Equi		
Foreign		
Supplies 27,800 Stationery and Office Requisites 4,700 Fuel 2,400 Diets and Uniforms 8,700 Other 12,000 Maintenance Expenditure 14,000 Vehicles 8,000 Plant and Machinery 3,500 Buildings and Structures 2,500 Services 23,100 Transport 2,000 Postal and Communication 3,000 Electricity and Water 13,000 Rents and Local Taxes 500 Other 4,600 Other Recurrent Expenditure 5 Implementation of the Official 1 Languages Policy 50 Capital Expenditure 441,000 Rehabilitation and Improvement of Capital 273,000 Assets 17,000 Buildings and Structures 17,000 Plant, Machinery and Equipment 250,000 Vehicles 6,000 Acquisition of Capital Assets 163,000 Furniture and Office Equipment 1,000		
Stationery and Office Requisites 4,700 Fuel 2,400 Diets and Uniforms 8,700 Other 12,000 Maintenance Expenditure 14,000 Vehicles 8,000 Plant and Machinery 3,500 Buildings and Structures 23,100 Transport 2,000 Postal and Communication 3,000 Electricity and Water 13,000 Rents and Local Taxes 500 Other 4,600 Other Recurrent Expenditure 50 Implementation of the Official Languages Policy 50 Capital Expenditure 441,000 Rehabilitation and Improvement of Capital Assets 273,000 Buildings and Structures 17,000 Plant, Machinery and Equipment 250,000 Vehicles 6,000 Acquisition of Capital Assets 163,000 Furniture and Office Equipment 1,000 Plant, Machinery and Equipment 10,000 Buildings and Structures 152,000 Capacity Building 5,000		
Fuel 2,400 Diets and Uniforms 8,700 Other 12,000 Maintenance Expenditure 14,000 Vehicles 8,000 Plant and Machinery 3,500 Buildings and Structures 2,500 Services 23,100 Transport 2,000 Postal and Communication 3,000 Electricity and Water 13,000 Rents and Local Taxes 500 Other 4,600 Other Recurrent Expenditure 500 Implementation of the Official 500 Languages Policy 500 Capital Expenditure 441,000 Rehabilitation and Improvement of Capital 273,000 Rehabilitation and Improvement of Capital 273,000 Plant, Machinery and Equipment 250,000 Vehicles 6,000 Acquisition of Capital Assets 163,000 Furniture and Office Equipment 1,000 Plant, Machinery and Equipment 10,000 Buildings and Structures 152,000		
Diets and Uniforms 8,700 Other 12,000 Maintenance Expenditure 14,000 Vehicles 8,000 Plant and Machinery 3,500 Buildings and Structures 2,500 Services 23,100 Transport 2,000 Postal and Communication 3,000 Electricity and Water 13,000 Rents and Local Taxes 500 Other 4,600 Other Recurrent Expenditure 500 Implementation of the Official 500 Languages Policy 500 Capital Expenditure 441,000 Rehabilitation and Improvement of Capital 273,000 Rehabilitation and Improvement of Capital 273,000 Plant, Machinery and Equipment 250,000 Vehicles 6,000 Acquisition of Capital Assets 163,000 Furniture and Office Equipment 1,000 Plant, Machinery and Equipment 10,000 Buildings and Structures 152,000 Capacity Building 5,000	-	
Other 12,000 Maintenance Expenditure 14,000 Vehicles 8,000 Plant and Machinery 3,500 Buildings and Structures 2,500 Services 23,100 Transport 2,000 Postal and Communication 3,000 Electricity and Water 13,000 Rents and Local Taxes 500 Other 4,600 Other Recurrent Expenditure 50 Implementation of the Official 50 Languages Policy 50 Capital Expenditure 441,000 Rehabilitation and Improvement of Capital 273,000 Rehabilitation and Improvement of Capital 273,000 Assets 17,000 Plant, Machinery and Equipment 250,000 Vehicles 6,000 Acquisition of Capital Assets 163,000 Furniture and Office Equipment 1,000 Plant, Machinery and Equipment 10,000 Buildings and Structures 152,000 Capacity Building 5,000 C		
Maintenance Expenditure 14,000 Vehicles 8,000 Plant and Machinery 3,500 Buildings and Structures 2,500 Services 23,100 Transport 2,000 Postal and Communication 3,000 Electricity and Water 13,000 Rents and Local Taxes 500 Other 4,600 Other Recurrent Expenditure 50 Implementation of the Official 50 Languages Policy 50 Capital Expenditure 441,000 Rehabilitation and Improvement of Capital 273,000 Assets 17,000 Plant, Machinery and Equipment 250,000 Vehicles 6,000 Acquisition of Capital Assets 163,000 Furniture and Office Equipment 1,000 Plant, Machinery and Equipment 10,000 Buildings and Structures 152,000 Capacity Building 5,000 Staff Training 5,000 Total Expenditure 506,600		
Vehicles 8,000 Plant and Machinery 3,500 Buildings and Structures 2,500 Services 23,100 Transport 2,000 Postal and Communication 3,000 Electricity and Water 13,000 Rents and Local Taxes 500 Other 4,600 Other Recurrent Expenditure 50 Implementation of the Official Languages Policy 50 Capital Expenditure 441,000 Rehabilitation and Improvement of Capital 273,000 Assets 17,000 Plant, Machinery and Equipment 250,000 Vehicles 6,000 Acquisition of Capital Assets 163,000 Furniture and Office Equipment 1,000 Plant, Machinery and Equipment 10,000 Buildings and Structures 152,000 Capacity Building 5,000 Staff Training 5,000 Total Expenditure 506,600 Total Financing 506,600	Maintenance Expenditure	
Plant and Machinery 3,500 Buildings and Structures 2,500 Services 23,100 Transport 2,000 Postal and Communication 3,000 Electricity and Water 13,000 Rents and Local Taxes 500 Other 4,600 Other Recurrent Expenditure 50 Implementation of the Official Languages Policy 50 Capital Expenditure 441,000 Rehabilitation and Improvement of Capital Assets 273,000 Buildings and Structures 17,000 Plant, Machinery and Equipment 250,000 Vehicles 6,000 Acquisition of Capital Assets 163,000 Furniture and Office Equipment 1,000 Plant, Machinery and Equipment 10,000 Buildings and Structures 152,000 Capacity Building 5,000 Staff Training 5,000 Total Expenditure 506,600 Total Financing 506,600		
Buildings and Structures 2,500 Services 23,100 Transport 2,000 Postal and Communication 3,000 Electricity and Water 13,000 Rents and Local Taxes 500 Other 4,600 Other Recurrent Expenditure 50 Implementation of the Official Languages Policy 50 Capital Expenditure 441,000 Rehabilitation and Improvement of Capital Assets 17,000 Buildings and Structures 17,000 Plant, Machinery and Equipment 250,000 Vehicles 6,000 Acquisition of Capital Assets 163,000 Furniture and Office Equipment 1,000 Plant, Machinery and Equipment 10,000 Buildings and Structures 152,000 Capacity Building 5,000 Staff Training 5,000 Total Expenditure 506,600 Total Financing 506,600	Plant and Machinery	
Services 23,100 Transport 2,000 Postal and Communication 3,000 Electricity and Water 13,000 Rents and Local Taxes 500 Other 4,600 Other Recurrent Expenditure 56 Implementation of the Official Languages Policy 56 Capital Expenditure 441,000 Rehabilitation and Improvement of Capital Assets 17,000 Buildings and Structures 17,000 Plant, Machinery and Equipment 250,000 Vehicles 6,000 Acquisition of Capital Assets 163,000 Furniture and Office Equipment 1,000 Plant, Machinery and Equipment 10,000 Buildings and Structures 152,000 Capacity Building 5,000 Staff Training 5,000 Total Expenditure 506,600 Total Financing 506,600	,	
Transport 2,000 Postal and Communication 3,000 Electricity and Water 13,000 Rents and Local Taxes 500 Other 4,600 Other Recurrent Expenditure 50 Implementation of the Official Languages Policy 50 Capital Expenditure 441,000 Rehabilitation and Improvement of Capital 273,000 Assets 17,000 Plant, Machinery and Equipment 250,000 Vehicles 6,000 Acquisition of Capital Assets 163,000 Furniture and Office Equipment 1,000 Plant, Machinery and Equipment 10,000 Buildings and Structures 152,000 Capacity Building 5,000 Staff Training 5,000 Total Expenditure 506,600 Total Financing 506,600		
Postal and Communication 3,000 Electricity and Water 13,000 Rents and Local Taxes 500 Other 4,600 Other Recurrent Expenditure 50 Implementation of the Official Languages Policy 50 Capital Expenditure 441,000 Rehabilitation and Improvement of Capital 273,000 Assets 17,000 Plant, Machinery and Equipment 250,000 Vehicles 6,000 Acquisition of Capital Assets 163,000 Furniture and Office Equipment 1,000 Plant, Machinery and Equipment 10,000 Buildings and Structures 152,000 Capacity Building 5,000 Staff Training 5,000 Total Expenditure 506,600 Total Financing 506,600	Transport	
Electricity and Water	•	3,000
Rents and Local Taxes 500 Other 4,600 Other Recurrent Expenditure 50 Implementation of the Official Languages Policy 50 Capital Expenditure 441,000 Rehabilitation and Improvement of Capital Assets 273,000 Buildings and Structures 17,000 Plant, Machinery and Equipment 250,000 Vehicles 6,000 Acquisition of Capital Assets 163,000 Furniture and Office Equipment 1,000 Plant, Machinery and Equipment 10,000 Buildings and Structures 152,000 Capacity Building 5,000 Staff Training 5,000 Total Expenditure 506,600 Total Financing 506,600	Electricity and Water	13,000
Other Recurrent Expenditure 50 Implementation of the Official Languages Policy 50 Capital Expenditure 441,000 Rehabilitation and Improvement of Capital Assets 273,000 Buildings and Structures 17,000 Plant, Machinery and Equipment 250,000 Vehicles 6,000 Acquisition of Capital Assets 163,000 Furniture and Office Equipment 1,000 Plant, Machinery and Equipment 10,000 Buildings and Structures 152,000 Capacity Building 5,000 Staff Training 5,000 Total Expenditure 506,600 Total Financing 506,600		500
Implementation of the Official Languages Policy 50 Capital Expenditure 441,000 Rehabilitation and Improvement of Capital Assets 273,000 Buildings and Structures 17,000 Plant, Machinery and Equipment 250,000 Vehicles 6,000 Acquisition of Capital Assets 163,000 Furniture and Office Equipment 1,000 Plant, Machinery and Equipment 10,000 Buildings and Structures 152,000 Capacity Building 5,000 Staff Training 5,000 Total Expenditure 506,600 Total Financing 506,600	Other	4,600
Implementation of the Official Languages Policy 50 Capital Expenditure 441,000 Rehabilitation and Improvement of Capital Assets 273,000 Buildings and Structures 17,000 Plant, Machinery and Equipment 250,000 Vehicles 6,000 Acquisition of Capital Assets 163,000 Furniture and Office Equipment 1,000 Plant, Machinery and Equipment 10,000 Buildings and Structures 152,000 Capacity Building 5,000 Staff Training 5,000 Total Expenditure 506,600 Total Financing 506,600	Other Recurrent Expenditure	50
Languages Policy 441,000 Rehabilitation and Improvement of Capital 273,000 Assets 17,000 Plant, Machinery and Equipment 250,000 Vehicles 6,000 Acquisition of Capital Assets 163,000 Furniture and Office Equipment 1,000 Plant, Machinery and Equipment 10,000 Buildings and Structures 152,000 Capacity Building 5,000 Staff Training 5,000 Total Expenditure 506,600 Total Financing 506,600		50
Rehabilitation and Improvement of Capital 273,000 Assets 17,000 Plant, Machinery and Equipment 250,000 Vehicles 6,000 Acquisition of Capital Assets 163,000 Furniture and Office Equipment 1,000 Plant, Machinery and Equipment 10,000 Buildings and Structures 152,000 Capacity Building 5,000 Staff Training 5,000 Total Expenditure 506,600 Total Financing 506,600	Languages Policy	50
Assets 275,000 Buildings and Structures 17,000 Plant, Machinery and Equipment 250,000 Vehicles 6,000 Acquisition of Capital Assets 163,000 Furniture and Office Equipment 1,000 Plant, Machinery and Equipment 10,000 Buildings and Structures 152,000 Capacity Building 5,000 Staff Training 5,000 Total Expenditure 506,600 Total Financing 506,600		441,000
Buildings and Structures 17,000 Plant, Machinery and Equipment 250,000 Vehicles 6,000 Acquisition of Capital Assets 163,000 Furniture and Office Equipment 1,000 Plant, Machinery and Equipment 10,000 Buildings and Structures 152,000 Capacity Building 5,000 Staff Training 5,000 Total Expenditure 506,600 Total Financing 506,600		273,000
Plant, Machinery and Equipment 250,000 Vehicles 6,000 Acquisition of Capital Assets 163,000 Furniture and Office Equipment 1,000 Plant, Machinery and Equipment 10,000 Buildings and Structures 152,000 Capacity Building 5,000 Staff Training 5,000 Total Expenditure 506,600 Total Financing 506,600		17 000
Vehicles 6,000 Acquisition of Capital Assets 163,000 Furniture and Office Equipment 1,000 Plant, Machinery and Equipment 10,000 Buildings and Structures 152,000 Capacity Building 5,000 Staff Training 5,000 Total Expenditure 506,600 Total Financing 506,600	5	
Acquisition of Capital Assets 163,000 Furniture and Office Equipment 1,000 Plant, Machinery and Equipment 10,000 Buildings and Structures 152,000 Capacity Building 5,000 Staff Training 506,600 Total Expenditure 506,600 Total Financing 506,600	, , ,	
Furniture and Office Equipment 1,000 Plant, Machinery and Equipment 10,000 Buildings and Structures 152,000 Capacity Building 5,000 Staff Training 5,000 Total Expenditure 506,600 Total Financing 506,600	Acquisition of Capital Assets	
Plant, Machinery and Equipment 10,000 Buildings and Structures 152,000 Capacity Building 5,000 Staff Training 5,000 Total Expenditure 506,600 Total Financing 506,600		1,000
Buildings and Structures 152,000 Capacity Building 5,000 Staff Training 5,000 Total Expenditure 506,600 Total Financing 506,600		10,000
Capacity Building5,000Staff Training5,000Total Expenditure506,600Total Financing506,600		152,000
Staff Training 5,000 Total Expenditure 506,600 Total Financing 506,600		5,000
Total Expenditure506,600Total Financing506,600	Staff Training	5,000
Total Financing 506,600	Total Expenditure	506,600
<u> </u>	Total Financing	506,600
		506,600

Employment Profile

Category	Approved	Actual
Senior Level	01	01
Tertiary Level		
Secondary Level		
Primary Level		
Other (Casual/Temporary/Contract etc.)		
Total	01	01

HEAD - 325 Department of Sri Lanka Coast Guard 1 - Operational Activities

01 - General Administration and Establishment Services

-		Rs '000
#	ਲੂ Category/Object/Item Description	2022
rojec t	S .	Revised
Sub Project Object Item	Category/Object/Item Description	Estimate
S O H	Recurrent Expenditure	65,600
	Personal Emoluments	250
1001	Salaries and Wages	250
	Travelling Expenses	400
1101	Domestic	250
1102	Foreign	150
	Supplies	27,800
1201	Stationery and Office Requisites	4,700
1202	Fuel	2,400
1203	Diets and Uniforms	8,700
1205	Other	12,000
	Maintenance Expenditure	14,000
1301	Vehicles	8,000
1302	Plant and Machinery	3,500
1303	Buildings and Structures	2,500
_	Services	23,100
1401	Transport	2,000
1402	Postal and Communication	3,000
1403	Electricity and Water	13,000
1404	Rents and Local Taxes	500
1409	Other	4,600
	Other Recurrent Expenditure	50
1703	Implementation of the Official	50
	Languages Policy	
	Capital Expenditure	441,000
	Rehabilitation and Improvement of Capital Assets	273,000
2001	Buildings and Structures	17,000
2002	Plant, Machinery and Equipment	250,000
2003	Vehicles	6,000
	Acquisition of Capital Assets	17,000
2102	Furniture and Office Equipment	1,000
2103	Plant, Machinery and Equipment	10,000
2104	Buildings and Structures	6,000
	Capacity Building	5,000
2401	Staff Training	5,000
004	Advance Training and Administrative Building at Mirissa	146,000
2104	Buildings and Structures	146,000
	Total Expenditure	506,600
Total Fina	ncing	506,600
	mestic	506,600
11 Do	mestic Funds -	- 506,600

Head 334 - Department of Multipurpose Development Task Force Summary

Rs '000 2022 Description Revised Estimate Recurrent Expenditure 13,736,380 **Personal Emoluments** 13,593,540 Salaries and Wages 6,169,000 Overtime and Holiday Payments 1,350 Other Allowances 7,423,190 **Travelling Expenses** 20,000 Domestic 20,000 Supplies 64,800 Stationery and Office Requisites 25,000 4,800 Diets and Uniforms 35,000 **Maintenance Expenditure** 1,490 Vehicles 300 Plant and Machinery 815 **Buildings and Structures** 375 Services 54,750 Transport 18,000 Postal and Communication 1,700 Electricity and Water 3,000 Rents and Local Taxes 30,850 Other 1,200 Transfers 1,800 Property Loan Interest to Public Servants 1,800 Capital Expenditure 33,500 Rehabilitation and Improvement of Capital 3,000 Assets **Buildings and Structures** 1,000 Vehicles 2,000 **Acquisition of Capital Assets** 5,500 Furniture and Office Equipment 4,000 Plant, Machinery and Equipment 1,500 **Capacity Building** 25,000 Staff Training 25,000 Total Expenditure 13,769,880 **Total Financing** 13,769,880 13,769,880 Domestic

Employment Profile

Category	Approved	Actual
Senior Level	69	12
Tertiary Level	02	-
Secondary Level	1,152	879
Primary Level	50	01
Other (Casual/Temporary/Contract etc.)	100,000	35,355
Total	101,273	36,247

HEAD - 334 Department of Multipurpose Development Task Force 1 - Operational Activities

01 - General Administration and Establishment Service

		Rs '000
ಕ	ਰੂ Category/Object/Item Description	2022
roje	O O	Revised
Sub Project Object Item	Category/Object/Item Description	Estimate
<u> </u>	Recurrent Expenditure	13,736,380
	Personal Emoluments	13,593,540
1001	Salaries and Wages	6,169,000
1002	Overtime and Holiday Payments	1,350
1003	Other Allowances	7,423,190
	Travelling Expenses	20,000
1101	Domestic	20,000
	Supplies	64,800
1201	Stationery and Office Requisites	25,000
1202	Fuel	4,800
1203	Diets and Uniforms	35,000
	Maintenance Expenditure	1,490
1301	Vehicles	300
1302	Plant and Machinery	815
1303	Buildings and Structures	375
	Services	54,750
1401	Transport	18,000
1402	Postal and Communication	1,700
1403	Electricity and Water	3,000
1404	Rents and Local Taxes	30,850
1409	Other	1,200
	Transfers	1,800
1506	Property Loan Interest to Public	1,800
	Servants	
	Capital Expenditure	33,500
	Rehabilitation and Improvement of	3,000
2001	Capital Assets	1,000
2001	Buildings and Structures Vehicles	2,000
2003		5,500
2102	Acquisition of Capital Assets	4,000
2102	Furniture and Office Equipment	1,500
	Plant, Machinery and Equipment	25,000
2401	Capacity Building Staff Training	25,000
2 1 01	Total Expenditure	13,769,880
Total Einer		13,769,880
Total Finar	nestic	13,769,880
	nestic Funds	13,769,880
- 1001	ICONC I WIND	



Revised Estimates 2022

Ministry of Mass Media

Key Functions

Formulation, implementation, monitoring and evaluation of policies, programmes and projects, in relation to the subject of Mass Media, and those subjects that come under the purview of Departments, Statutory Institutions and Public Corporations below based on the national policies implemented by the government

Provision of public services under the purview of the Ministry in an efficient and people friendly manner

Reforming all systems and procedures using modern management techniques and technology, thus ensuring that the functions of the Ministry are fulfilled while eliminating corruption and waste

Adoption of necessary measures to ensure people's right to accurate information

Government printing and publication activities

Formulation of strategies to obtain the contribution of the mass media for economic, social and cultural development by developing the knowledge, attitudes and a high sense of appreciation of the people

Promotion of the use of modern technology for the use of mass media

Introducing a Mass Media Policy

Taking necessary measures for the dissemination of state official announcements and news to the public

Release of relevant information on Sri Lanka to local and foreign media agencies

Provision of information and publicity material to Sri Lanka Missions abroad

Taking appropriate measures for production and broadcasting of news, films and documentaries

Publicity work, including commercial television, radio broadcasting and overseas transmissions

Provision of diversified business oriented modern postal service adopting state-of-the-Art technology and management methodologies to maintain efficient domestic and foreign postal services

Administration of Sri Lanka Philatelic Bureau

All other subjects that come under the purview of following Institutions

Supervision of all following Institutions

Departments

Department of Government Printing
Department of Government Information
Department of Posts

Statutory Boards / State Owned Enterprises

Right to Information Commission
Sri Lanka Press Council
Sri Lanka Broadcasting Corporation
Independent Television Network
Sri Lanka Rupavahini Corporation
Associated Newspapers of Ceylon Ltd.
Lanka Puwath Ltd
Selacine Rupavahini Institute
Sri Lanka Foundation Institute
Sri Lanka Institute of Printing
Public Performance Board
National Film Corporation

Ministry of Mass Media Summary

Rs '000

Description	2022
Description	Estimate
	Lamate
Recurrent Expenditure	20,402,000
Personal Emoluments	16,943,910
Salaries and Wages	9,472,900
Overtime and Holiday Payments	1,498,500
Other Allowances	5,972,510
Travelling Expenses	77,435
Domestic	75,905
Foreign	1,530
Supplies	1,896,060
Stationery and Office Requisites	205,950
Fuel	173,300
Diets and Uniforms	96,350
Medical Supplies	-
Other	1,420,460
Maintenance Expenditure	143,925
Vehicles	65,200
Plant and Machinery	54,250
Buildings and Structures Services	24,475
Transport	958,900 471,800
Postal and Communication	471,800 121,725
Electricity and Water	136,400
Rents and Local Taxes	84,775
Interest Payment for Leased	04,775
Vehicles	3,000
Lease Rental for Vehicles procured	4.000
Under Operational Leasing	4,800
Other	136,400
Transfers	380,270
Welfare Programmes	300
Public Institutions (Personal	238,700
Emoluments)	
Subscriptions and Contributions Fee	55,000
Property Loan Interest to Public Servants	52,020
Other	6,000
Public Institutions (Other	28,250
Operational Expenditure)	
Other Recurrent Expenditure Losses and Write Off	1,500
	500
Implementation of the Official Languages Policy	1,000
Capital Expenditure	859,900
Rehabilitation and Improvement of	
Capital Assets	290,750
Buildings and Structures	180,500
Plant, Machinery and Equipment	71,500
Vehicles	38,750

	KS 000
Description	2022
	Estimate
Acquisition of Capital Assets	324,950
Furniture and Office Equipment	36,050
Plant, Machinery and Equipment	155,400
Buildings and Structures	115,000
Software Development	6,500
Capital Payment for Leased	12,000
Vehicles	12,000
Capital Transfers	49,000
Public Institutions	49,000
Capital Grants to Non-Public	
Institution	-
Capacity Building	19,800
Staff Training	19,800
Other Capital Expenditure	175,400
Other	175,400
Total Expenditure	21,261,900
Total Financing	21,261,900
Domestic	21,161,900
Foreign	100,000

Ministry of Mass Media Programme Summary

Description 2022 Estimates		Rs '000
105 - Minister of Mass Media	Description	2022
Operational Activities 290,050	Heac No.	Estimates
Recurrent Expenditure	105 - Minister of Mass Media	
Capital Expenditure 131,500 Development Activities 328,350 Recurrent Expenditure 177,950 Capital Expenditure 150,400 Total Expenditure 749,900 Recurrent Expenditure 281,900 210 - Department of Government Information 0 Operational Activities 396,000 Recurrent Expenditure 315,000 Capital Expenditure 81,000 Total Expenditure 396,000 Recurrent Expenditure 3,390,000 Recurrent Expenditure 3,245,000 Capital Expenditure 145,000 Total Expenditure 3,390,000 308 - Department of Posts 0 Development Activities 16,726,000 Recurrent Expenditure 16,374,000 Capital Expenditure 352,000 Total Expenditure 16,726,000 Grand Total 21,261,900 Total Recurrent 20,402,000	Operational Activities	421,550
Development Activities 328,350 Recurrent Expenditure 177,950 Capital Expenditure 150,400 Total Expenditure 749,900 Recurrent Expenditure 468,000 Capital Expenditure 281,900 210 - Department of Government Information Operational Activities 396,000 Recurrent Expenditure 315,000 Capital Expenditure 315,000 Total Expenditure 396,000 Total Expenditure 399,000 211 - Department of Government Printer Operational Activities 3,390,000 Recurrent Expenditure 3,245,000 Capital Expenditure 145,000 Total Expenditure 3,390,000 Total Expenditure 3,390,000 Total Expenditure 16,726,000 Recurrent Expenditure 16,740,000 Capital Expenditure 352,000 Total Expenditure 16,726,000 Total Expenditure 16,726,000 Grand Total 21,261,900 Total Recurrent 20,402,000 Total Recurrent 20,402,000	Recurrent Expenditure	290,050
Recurrent Expenditure	Capital Expenditure	131,500
Capital Expenditure	Development Activities	328,350
Total Expenditure	Recurrent Expenditure	177,950
Recurrent Expenditure 281,900	Capital Expenditure	150,400
Capital Expenditure 281,900 210 - Department of Government Information 396,000 Recurrent Expenditure 315,000 Capital Expenditure 81,000 Total Expenditure 396,000 211 - Department of Government Printer 0 Operational Activities 3,390,000 Recurrent Expenditure 3,245,000 Capital Expenditure 145,000 Total Expenditure 3,390,000 308 - Department of Posts 16,726,000 Recurrent Expenditure 16,374,000 Capital Expenditure 352,000 Total Expenditure 352,000 Total Expenditure 16,726,000 Grand Total 21,261,900 Total Recurrent 20,402,000	Total Expenditure	749,900
210 - Department of Government Information 396,000 Recurrent Expenditure 315,000 Capital Expenditure 81,000 Total Expenditure 396,000 211 - Department of Government Printer 3,245,000 Recurrent Expenditure 3,245,000 Capital Expenditure 145,000 Total Expenditure 3,390,000 Total Expenditure 3,390,000 Total Expenditure 3,390,000 Total Expenditure 3,390,000 Department of Posts 16,726,000 Recurrent Expenditure 16,374,000 Capital Expenditure 352,000 Total Expenditure 352,000 Total Expenditure 16,726,000 Grand Total 21,261,900 Total Recurrent 20,402,000	Recurrent Expenditure	468,000
Operational Activities 396,000 Recurrent Expenditure 315,000 Capital Expenditure 81,000 Total Expenditure 396,000 211 - Department of Government Printer	Capital Expenditure	281,900
Recurrent Expenditure 315,000 Capital Expenditure 81,000 Total Expenditure 396,000 211 - Department of Government Printer	210 - Department of Government Information	
Capital Expenditure 81,000 Total Expenditure 396,000 211 - Department of Government Printer 3,390,000 Recurrent Expenditure 3,245,000 Capital Expenditure 145,000 Total Expenditure 3,390,000 308 - Department of Posts 16,726,000 Recurrent Expenditure 16,374,000 Capital Expenditure 352,000 Total Expenditure 16,726,000 Grand Total 21,261,900 Total Recurrent 20,402,000	Operational Activities	396,000
Total Expenditure 396,000 211 - Department of Government Printer 3,390,000 Recurrent Expenditure 3,245,000 Capital Expenditure 145,000 Total Expenditure 3,390,000 308 - Department of Posts 16,726,000 Recurrent Expenditure 16,374,000 Capital Expenditure 352,000 Total Expenditure 16,726,000 Grand Total 21,261,900 Total Recurrent 20,402,000	Recurrent Expenditure	315,000
211 - Department of Government Printer Operational Activities 3,390,000 Recurrent Expenditure 3,245,000 Total Expenditure 145,000 Total Expenditure 3,390,000 Development Activities 16,726,000 Recurrent Expenditure 16,374,000 Capital Expenditure 352,000 Total Expenditure 16,726,000 Grand Total 21,261,900 Total Recurrent 20,402,000	Capital Expenditure	81,000
Operational Activities 3,390,000 Recurrent Expenditure 3,245,000 Capital Expenditure 145,000 Total Expenditure 3,390,000 308 - Department of Posts 6,726,000 Recurrent Expenditure 16,374,000 Capital Expenditure 352,000 Total Expenditure 16,726,000 Grand Total 21,261,900 Total Recurrent 20,402,000	Total Expenditure	396,000
Recurrent Expenditure 3,245,000 Capital Expenditure 145,000 Total Expenditure 3,390,000 308 - Department of Posts 16,726,000 Recurrent Expenditure 16,374,000 Capital Expenditure 352,000 Total Expenditure 16,726,000 Grand Total 21,261,900 Total Recurrent 20,402,000	211 - Department of Government Printer	
Capital Expenditure 145,000 Total Expenditure 3,390,000 308 - Department of Posts Development Activities 16,726,000 Recurrent Expenditure 16,374,000 Capital Expenditure 352,000 Total Expenditure 16,726,000 Grand Total 21,261,900 Total Recurrent 20,402,000	Operational Activities	3,390,000
Total Expenditure 3,390,000 308 - Department of Posts 16,726,000 Development Activities 16,374,000 Recurrent Expenditure 352,000 Total Expenditure 16,726,000 Grand Total 21,261,900 Total Recurrent 20,402,000	Recurrent Expenditure	3,245,000
308 - Department of Posts 16,726,000 Development Activities 16,374,000 Recurrent Expenditure 16,374,000 Capital Expenditure 352,000 Total Expenditure 16,726,000 Grand Total 21,261,900 Total Recurrent 20,402,000	Capital Expenditure	145,000
Development Activities 16,726,000 Recurrent Expenditure 16,374,000 Capital Expenditure 352,000 Total Expenditure 16,726,000 Grand Total 21,261,900 Total Recurrent 20,402,000	Total Expenditure	3,390,000
Recurrent Expenditure 16,374,000 Capital Expenditure 352,000 Total Expenditure 16,726,000 Grand Total 21,261,900 Total Recurrent 20,402,000	308 - Department of Posts	
Capital Expenditure 352,000 Total Expenditure 16,726,000 Grand Total 21,261,900 Total Recurrent 20,402,000	Development Activities	16,726,000
Total Expenditure 16,726,000 Grand Total 21,261,900 Total Recurrent 20,402,000	Recurrent Expenditure	16,374,000
Grand Total 21,261,900 Total Recurrent 20,402,000	Capital Expenditure	352,000
Total Recurrent 20,402,000	Total Expenditure	16,726,000
	Grand Total	21,261,900
Total Capital 859,900	Total Recurrent	20,402,000
	Total Capital	859,900

Head 105 - Minister of Mass Media Summary

	Rs '000
Description	2022
	Estimate
Recurrent Expenditure	468 000
Personal Emoluments	468,000
Salaries and Wages	120,000 64,000
Overtime and Holiday Payments	
Other Allowances	7,000
Travelling Expenses	49,000
Domestic Domestic	1,755
Foreign	1,655
Supplies	21,200
Stationery and Office Requisites	4,550
Fuel	15,000
Diets and Uniforms	550
Other	
	1,100
Maintenance Expenditure Vehicles	7,550
	6,000
Plant and Machinery	1,050
Buildings and Structures Services	500
	42,925
Transport Postal and Communication	5,450
Postal and Communication	3,800
Electricity and Water	4,450
Rents and Local Taxes	625
Lease Rental for Vehicles procured Under Operational Leasing	4,800
Other	23,800
Transfers	274,570
Welfare Programmes	300
Public Institutions (Personal Emoluments)	238,700
Property Loan Interest to Public Servants	1,320
Other	6,000
Public Institutions (Other Operational Expenditure)	28,250
Capital Expenditure	281,900
Rehabilitation and Improvement of Capital	44 400
Assets	41,100
Buildings and Structures	30,250
Plant, Machinery and Equipment	1,600
Vehicles	9,250
Acquisition of Capital Assets	12,400
Furniture and Office Equipment	2,000
Plant, Machinery and Equipment	10,400
Capital Transfers	49,000
Public Institutions	49,000
Capital Grants to Non-Public Institution	-
Capacity Building	6,000
Staff Training	6,000
Other Capital Expenditure	173,400
Other	173,400
Total Expenditure	749,900
Total Financing	749,900
Domestic	649,900
Foreign	100,000
U	

Employment Profile

Category	Approved	Actual
Senior Level	61	42
Tertiary Level	28	15
Secondary Level	153	123
Primary Level	120	92
Other (Casual/Temporary/Contract etc.)	-	14
Total	362	286

HEAD - 105 Minister of Mass Media

1 - Operational Activities

01 - Minister's Office

		Rs '000
t	Category/Object/Item Description	2022
Sub Project Object Item		Revised
Sub Pr Object Item		Estimate
8 0 1 1	Recurrent Expenditure	32,025
	Personal Emoluments	18,000
1001	Salaries and Wages	11,000
1002	Overtime and Holiday Payments	3,000
1003	Other Allowances	4,000
	Travelling Expenses	1,100
1101	Domestic	1,000
1102	Foreign	100
	Supplies	8,850
1201	Stationery and Office Requisites	750
1202	Fuel	8,000
1203	Diets and Uniforms	100
	Maintenance Expenditure	1,350
1301	Vehicles	1,000
1302	Plant and Machinery	250
1303	Buildings and Structures	100
	Services	2,725
1401	Transport	650
1402	Postal and Communication	600
1403	Electricity and Water	950
1404	Rents and Local Taxes	25
1409	Other	500
	Capital Expenditure	2,500
	Rehabilitation and Improvement of	1,600
• • • • • • • • • • • • • • • • • • • •	Capital Assets	
2001	Buildings and Structures	250
2002	Plant, Machinery and Equipment	100
2003	Vehicles	1,250
	Acquisition of Capital Assets	900
2102	Furniture and Office Equipment	500
2103	Plant, Machinery and Equipment	400
	Total Expenditure	34,525
Total Finance	0	34,525
	estic	34,525
11 Dom	estic Funds	34,525

HEAD - 105 Minister of Mass Media

1 - Operational Activities

03 - Management of Mass Media

		Rs '000
t	ਊ Category/Object/Item Description	2022
Proje	O	Revised
Sub Project Object Item	चै Category/Object/Item Description	Estimate
6 0 1	Recurrent Expenditure	258,025
	Personal Emoluments	102,000
1001	Salaries and Wages	53,000
1002	Overtime and Holiday Payments	4,000
1003	Other Allowances	45,000
	Travelling Expenses	655
1101	Domestic	655
	Supplies	12,350
1201	Stationery and Office Requisites	3,800
1202	Fuel	7,000
1203	Diets and Uniforms	450
1205	Other	1,100
	Maintenance Expenditure	6,200
1301	Vehicles	5,000
1302	Plant and Machinery	800
1303	Buildings and Structures	400
	Services	40,200
1401	Transport	4,800
1402	Postal and Communication	3,200
1403	Electricity and Water	3,500
1404	Rents and Local Taxes	600
1408	Lease Rental for Vehicles procured	4,800
1409	Under Operational Leasing Other	22 200
007	Other Services	23,300 13,900
017	Cleaning Services	4,200
018	Security Services	3,200
019	State Media Awards	2,000
	Transfers	1,620
1501	Welfare Programmes	300
1506	Property Loan Interest to Public	1,320
	Servants	-,
005	Sri Lanka Foundation	95,000
1503	Public Institutions (Personal	95,000
	Emoluments)	
	Capital Expenditure	129,000
	Rehabilitation and Improvement of	39,500
2001	Capital Assets	20,000
2001	Buildings and Structures	30,000 1,500
2002	Plant, Machinery and Equipment Vehicles	8,000
2003		
2102	Acquisition of Capital Assets	11,500 1,500
2102	Furniture and Office Equipment	10,000
2100	Plant, Machinery and Equipment	6,000
2401	Capacity Building	6,000
2401 001	Staff Training Training of the Ministry Staff	1,000
001	Training of the Ministry Staff Awarding Scholarships for Training	5,000
002	Courses	

			Rs '000
+		ਟੂ Category/Object/Item Description	2022
rojec		Ŭ e	Revised
Sub Project	Object Item	Category/Object/Item Description	Estimate
- 0,	<u> </u>	Other Capital Expenditure	2,000
	2509	Other	2,000
	056	Asisdisi Peramaga	1,000
	060	Committee to Review TV / Radio License	1,000
		Regulatory Bill	
004		Improve the Services of Vasantham	50,000
		TV Channel	
	2509	Other	50,000
005		Sri Lanka Foundation	20,000
	2201	Public Institutions	20,000
		Total Expenditure	387,025
To	tal Finar	cing	387,025
	Doı	nestic	387,025
11	Dor	nestic Funds	387,025

HEAD - 105 Minister of Mass Media

2 - Development Activities

${\bf 04}$ - Public Enterprises and Institutions

		Rs '000
#	Category/Object/Item Description	2022
rojec t	O 8	Revised
Sub Project Object Item	Category/Object/Item Description	Estimate
S O I	Recurrent Expenditure	177,950
001	Sri Lanka Broadcasting Corporation	-
1503	Public Institutions (PersonalEmoluments)	-
002	Sri Lanka Rupavahini Corporation	-
1503	Public Institutions (Personal Emoluments)	-
004	Sri Lanka Press Council	35,200
1503	Public Institutions (Personal Emoluments)	24,700
1509	Public Institutions (Other Operational Expenditure)	10,500
005	Right to Information Commission	36,750
1503	Public Institutions (Personal Emoluments)	19,000
1509	Public Institutions (Other Operational Expenditure)	17,750
006 1503	Independent Television Network	-
009	Public Institutions (Personal Emoluments)	100,000
1503	National Film Corporation	100,000
010	Public Institutions (Personal Emoluments) Public Performance Board	6,000
1508	Other	6,000
	Capital Expenditure	150,400
004	Sri Lanka Press Council	3,000
2201	Public Institutions	3,000
005	Right to Information Commission	1,000
2201	Public Institutions	1,000
		1,000
	13	-
126	Right to Information and Enhancing Right in Conflict-Affected Areas among Marginalized Communities (Swiss Grant)	-
	13	-
127	Government Contribution	-
008	Digitalization of Terrestrial Television Broadcasting Project	119,500
2509	Other	119,500
		17,500
	12	100,000
	17	2,000
009	National Film Corporation	25,000
2201	Public Institutions	25,000
010	Public Performance Board	1,900
2509	Other	1,900
	Total Expenditure	328,350
Total Finar		
Doı	nestic	228,350
Doi 11 Dor	nestic nestic Funds	228,35 0 226,350
Doi 11 Dor 17 For	mestic mestic Funds eign Finance Associated Costs	228,350 226,350 2,000
Don 11 Don 17 Fore Fore	nestic nestic Funds	328,350 228,350 226,350 2,000 100,000

Head 210 - Department of Government Information Summary

	Rs '000
Description	2022
	Revised
	Estimate
D	215 000
Recurrent Expenditure	315,000
Personal Emoluments	194,910
Salaries and Wages	121,900
Overtime and Holiday Payments Other Allowances	16,500
	56,510
Travelling Expenses Domestic	3,330
	2,900
Foreign	430
Supplies Stationary and Office Paguisites	24,910
Stationery and Office Requisites Fuel	6,000
Diets and Uniforms	17,500
Other	400
	1,010
Maintenance Expenditure Vehicles	12,175
Plant and Machinery	6,700
Buildings and Structures	3,400
Services	2,075
Transport	77,675
Postal and Communication	2,500
Electricity and Water	9,975
Rents and Local Taxes	10,850 600
Other	53,750
Transfers	2,000
Property Loan Interest to Public Servants	2,000
Capital Expenditure	81,000
Rehabilitation and Improvement of Capital	01,000
Assets	45,650
Buildings and Structures	39,250
Plant, Machinery and Equipment	2,900
Vehicles	3,500
Acquisition of Capital Assets	33,550
Furniture and Office Equipment	2,050
Plant, Machinery and Equipment	20,000
Buildings and Structures	5,000
Software Development	6,500
Capacity Building	1,800
Staff Training	1,800
Total Expenditure	396,000
Total Financing	396,000
Domestic	396,000

Employment Profile

Category	Approved	Actual
Senior Level	20	10
Tertiary Level	13	2
Secondary Level	244	207
Primary Level	53	42
Other (Casual/Temporary/Contract etc.)	13	12
Total	343	273

HEAD - 210 Department of Government Information

1 - Operational Activities

01 - General Administration

		Rs '000
ಕ	ਰੂ Category/Object/Item Description	2022
rojec t	O	Revised
Sub Project Object Item	Category/Object/Item Description	Estimate
	Recurrent Expenditure	85,000
	Personal Emoluments	48,390
1001	Salaries and Wages	28,000
1002	Overtime and Holiday Payments	6,000
1003	Other Allowances	14,390
	Travelling Expenses	500
1101	Domestic	500
	Supplies	8,710
1201	Stationery and Office Requisites	2,300
1202	Fuel	6,000
1203	Diets and Uniforms	300
1205	Other	110
	Maintenance Expenditure	4,700
1301	Vehicles	2,200
1302	Plant and Machinery	1,000
1303	Buildings and Structures	1,500
	Services	22,350
1401	Transport	1,000
1402	Postal and Communication	3,150
1403	Electricity and Water	2,600
1404	Rents and Local Taxes	600
1409	Other	15,000
	Transfers	350
1506	Property Loan Interest to Public	350
	Servants	
	Capital Expenditure	4,950
	Rehabilitation and Improvement of	2,100
2003	Capital Assets Vehicles	2,100
	Acquisition of Capital Assets	2,550
2102	Furniture and Office Equipment	1,050
2106	Software Development	1,500
	Capacity Building	300
2401	Staff Training	300
2101	Total Expenditure	89,950
Total Finar		89,950
	nestic	89,950
-	nestic Funds	89,950
		,

HEAD - 210 Department of Government Information

1 - Operational Activities 02 - News Publicity

		Rs '000
t ode	Category/Object/Item Description	2022
Sub Project Object Item		Revised
Sub Pr Object Item		Estimate
C O	Recurrent Expenditure	177,500
	Personal Emoluments	112,120
1001	Salaries and Wages	73,000
1002	Overtime and Holiday Payments	6,000
1003	Other Allowances	33,120
-	Travelling Expenses	1,930
1101	Domestic	1,800
1102	Foreign	130
	Supplies	10,500
1201	Stationery and Office Requisites	2,800
1202	Fuel	7,000
1205	Other	700
	Maintenance Expenditure	5,625
1301	Vehicles	3,000
1302	Plant and Machinery	2,100
1303	Buildings and Structures	525
	Services	46,075
1401	Transport	1,100
1402	Postal and Communication	4,725
1403	Electricity and Water	5,250
1409	Other	35,000
021	Publicity for Government Development	35,000
	Programmes	
1507	Transfers	1,250
1506	Property Loan Interest to Public Servants	1,250
	Capital Expenditure	65,550
	Rehabilitation and Improvement of Capital Assets	43,550
2001	Buildings and Structures	39,250
2002	Plant, Machinery and Equipment	2,900
2003	Vehicles	1,400
	Acquisition of Capital Assets	21,000
2102	Furniture and Office Equipment	1,000
2103	Plant, Machinery and Equipment	10,000
099	Other	10,000
2104	Buildings and Structures	5,000
2106	Software Development	5,000
2401	Capacity Building	1,000
2401	Staff Training	1,000
T . 1 T	Total Expenditure	243,050
Total Finance	-	243,050 243,050
Dom 11 Dom	estic estic Funds	243,050
Dom	esue l'unus	243,030

HEAD - 210 Department of Government Information

1 - Operational Activities 03 - Film Publicity

			Rs '000
t	950	Category/Object/Item Description	2022
roje	ر و		Revised
Sub Project Object	Object Item Finance Code		Estimate
S		Recurrent Expenditure	52,500
		Personal Emoluments	34,400
10	001	Salaries and Wages	20,900
10	002	Overtime and Holiday Payments	4,500
10	003	Other Allowances	9,000
		Travelling Expenses	900
11	101	Domestic	600
11	102	Foreign	300
		Supplies	5,700
12	201	Stationery and Office Requisites	900
12	202	Fuel	4,500
12	203	Diets and Uniforms	100
12	205	Other	200
		Maintenance Expenditure	1,850
13	301	Vehicles	1,500
13	302	Plant and Machinery	300
13	303	Buildings and Structures	50
		Services	9,250
14	401	Transport	400
14	402	Postal and Communication	2,100
14	403	Electricity and Water	3,000
14	409	Other	3,750
		Transfers	400
15	506	Property Loan Interest to Public	400
		Servants	
		Capital Expenditure	10,500
		Capacity Building	500
24	401	Staff Training	500
001		Improvement of Government Film	10,000
		Unit with Modern Equipment Profile IT Project	
21	103	Plant, Machinery and Equipment	10,000
		Total Expenditure	63,000
Total	Financ	_	63,000
	Dom		63,000
11		estic Funds	63,000

Head 211 - Department of Government Printer Summary

	Rs '000
Description	2022
	Revised
	Estimate
Recurrent Expenditure	3,245,000
Personal Emoluments	1,629,000
Salaries and Wages	587,000
Overtime and Holiday Payments	175,000
Other Allowances	867,000
Travelling Expenses	150
Domestic	150
Supplies	1,483,200
Stationery and Office Requisites	6,400
Fuel	20,800
Diets and Uniforms	37,650
Other	1,418,350
Maintenance Expenditure	51,400
Vehicles	7,500
Plant and Machinery	33,000
Buildings and Structures	10,900
Services	74,550
Transport	3,100
Postal and Communication	7,950
Electricity and Water	41,100
Rents and Local Taxes	13,550
Other	8,850
Transfers	6,700
Property Loan Interest to Public Servants	6,700
Capital Expenditure	145,000
Rehabilitation and Improvement of Capital Assets	64,000
Buildings and Structures	11,000
Plant, Machinery and Equipment	47,000
Vehicles	6,000
Acquisition of Capital Assets	77,000
Furniture and Office Equipment	2,000
Plant, Machinery and Equipment	75,000
Capacity Building	4,000
Staff Training	4,000
Total Expenditure	3,390,000
Total Financing	3,390,000
Domestic	3,390,000

Employment Profile

Category	Approved	Actual
Senior Level	37	15
Tertiary Level	9	6
Secondary Level	1,215	734
Primary Level	713	522
Other (Casual/Temporary/Contract etc.)	-	-
Total	1,974	1,277

HEAD - 211 Department of Government Printer

1 - Operational Activities

01 - General Administration & Establishment Services

		Rs '000
t	ਨੂੰ Category/Object/Item Description	2022
rojec t	g S	Revised
Sub Project Object Item	Category/Object/Item Description	Estimate
3, 3	Recurrent Expenditure	234,000
	Personal Emoluments	209,000
1001	Salaries and Wages	87,000
1002	Overtime and Holiday Payments	25,000
1003	Other Allowances	97,000
	Travelling Expenses	100
1101	Domestic	100
	Supplies	4,500
1201	Stationery and Office Requisites	700
1202	Fuel	2,900
1203	Diets and Uniforms	900
	Maintenance Expenditure	3,600
1301	Vehicles	1,200
1302	Plant and Machinery	1,500
1303	Buildings and Structures	900
	Services	15,100
1401	Transport	1,800
1402	Postal and Communication	3,250
1403	Electricity and Water	2,250
1404	Rents and Local Taxes	50
1409	Other	7,750
	Transfers	1,700
1506	Property Loan Interest to Public	1,700
	Servants	
	Capital Expenditure	16,000
	Rehabilitation and Improvement of Capital Assets	8,000
2001	Buildings and Structures	4,000
2002	Plant, Machinery and Equipment	2,000
2003	Vehicles	2,000
	Acquisition of Capital Assets	6,000
2102	Furniture and Office Equipment	1,000
2103	Plant, Machinery and Equipment	5,000
	Capacity Building	2,000
2401	Staff Training	2,000
	Total Expenditure	250,000
Total Finan	cing	250,000
Dor	nestic	250,000
11 Don	nestic Funds	250,000

HEAD - 211 Department of Government Printer

1 - Operational Activities

02 - Printing, Commercial Printing & Binding

	Rs '000
ਦੂ Category/Object/Item Description	2022
rojec Ce C	Revised
Category/Object/Item Description Finance Code Graph Description	Estimate
Recurrent Expenditure	3,011,000
Personal Emoluments	1,420,000
1001 Salaries and Wages	500,000
1002 Overtime and Holiday Payments	150,000
1003 Other Allowances	770,000
Travelling Expenses	50
1101 Domestic	50
Supplies	1,478,700
1201 Stationery and Office Requisites	5,700
1202 Fuel	17,900
1203 Diets and Uniforms	36,750
1205 Other	1,418,350
Maintenance Expenditure	47,800
1301 Vehicles	6,300
1302 Plant and Machinery	31,500
1303 Buildings and Structures	10,000
Services	59,450
1401 Transport	1,300
Postal and Communication	4,700
1403 Electricity and Water	38,850
1404 Rents and Local Taxes	13,500
1409 Other	1,100
Transfers	5,000
1506 Property Loan Interest to Public	5,000
Servants	
Capital Expenditure	129,000
Rehabilitation and Improvement of Capital Assets	56,000
2001 Buildings and Structures	7,000
2002 Plant, Machinery and Equipment	45,000
2003 Vehicles	4,000
Acquisition of Capital Assets	71,000
2102 Furniture and Office Equipment	1,000
2103 Plant, Machinery and Equipment	70,000
Capacity Building	2,000
2401 Staff Training	2,000
Total Expenditure	3,140,000
Total Financing	3,140,000
Domestic	3,140,000
11 Domestic Funds	3,140,000

Head 308 - Department of Posts Summary

	Rs '000
Description	2022
	Revised
	Estimate
Recurrent Expenditure	16,374,000
Personal Emoluments	15,000,000
Salaries and Wages	8,700,000
Overtime and Holiday Payments	1,300,000
Other Allowances	5,000,000
Travelling Expenses	72,200
Domestic	71,200
Foreign	1,000
Supplies	366,750
Stationery and Office Requisites	189,000
Fuel	120,000
Diets and Uniforms	57,750
Maintenance Expenditure	72,800
Vehicles	45,000
Plant and Machinery	16,800
Buildings and Structures	11,000
Services	763,750
Transport	460,750
Postal and Communication	100,000
Electricity and Water	80,000
Rents and Local Taxes	70,000
Interest Payment for Leased Vehicles	3,000
Other	50,000
Transfers	97,000
Subscriptions and Contributions Fee	55,000
Property Loan Interest to Public Servants	42,000
Other Recurrent Expenditure	1,500
Losses and Write Off	500
Implementation of the Official	1,000
Languages Policy	
Capital Expenditure	352,000
Rehabilitation and Improvement of Capital Assets	140,000
Buildings and Structures	100,000
Plant, Machinery and Equipment	20,000
Vehicles	20,000
Acquisition of Capital Assets	202,000
Furniture and Office Equipment	30,000
Plant, Machinery and Equipment	50,000
Buildings and Structures	110,000
Capital Payment for Leased Vehicles	12,000
Capacity Building	8,000
Staff Training	8,000
Other Capital Expenditure	2,000
Other	2,000
Total Expenditure	16,726,000
Total Financing	16,726,000
Domestic	16,726,000

Employment Profile

Category	Approved	Actual
Senior Level	126	66
Tertiary Level	253	79
Secondary Level	8,925	7,145
Primary Level	13,279	13,136
Other (Casual/Temporary/Contract etc.)	-	-
Total	22,583	20,426


HEAD - 308 Department of Posts

2 - Development Activities

01 - Enhancing and Managing Postal Services

	or - Emilancing and Managing Postal Services	D- 1000
Je Je	Category/Object/Item Description	Rs '000 2022
Sub Project Object Item Finance Code	category, coject, nem Description	Revised
Sub Project Object Item Finance Co		Estimate
37 3 7 7		
	Recurrent Expenditure	16,374,000
	Personal Emoluments	15,000,000
	Salaries and Wages	8,700,000
	Overtime and Holiday Payments Other Allowances	1,300,000 5,000,000
		72,200
	Travelling Expenses Domestic	71,200
	Foreign	1,000
	Supplies	366,750
	Stationery and Office Requisites	189,000
	Fuel	120,000
	Diets and Uniforms	57,750
	Maintenance Expenditure	72,800
	Vehicles	45,000
	Plant and Machinery	16,800
	Buildings and Structures	11,000
	Services	763,750
	Transport	460,750
	Postal and Communication	100,000
	Electricity and Water	80,000
	Rents and Local Taxes	70,000
	Interest Payment for Leased Vehicles	3,000
	Other	50,000
	Transfers	97,000
	Subscriptions and Contributions Fee	55,000
1506	Property Loan Interest to Public Servants	42,000
-	Other Recurrent Expenditure	1,500
1701	Losses and Write Off	500
	Implementation of the Official Languages Policy	1,000
	Capital Expenditure	352,000
	Rehabilitation and Improvement of	140,000
	Capital Assets	
	Buildings and Structures	100,000
2002	Plant, Machinery and Equipment	20,000
2003	Vehicles	20,000
-	Acquisition of Capital Assets	102,000
2102	Furniture and Office Equipment	30,000
2103	Plant, Machinery and Equipment	50,000
2104	Buildings and Structures	10,000
2108	Capital Payment for Leased Vehicles	12,000
	Capacity Building	8,000
2401	Staff Training	8,000
002	Enhancing Postal Services & Stamps	2,000
2509	Other	2,000
004	Batticaloa Postal Complex	100,000
	Buildings and Structures	100,000
	Total Expenditure	16,726,000

					Rs '000
			Code	Category/Object/Item Description	2022
Sub Project			č		Revised
ıb Pı	Object	Item	Financ		Estimate
Su	Ö	Ite	捏		
Total Financing					16,726,000
	Domestic				16,726,000
11	Domestic Funds			16,726,000	



REVISED ESTIMATES 2022

Ministry of Justice, Prison Affairs and Constitutional Reforms

Key Functions

Formulation, implementation, monitoring and evaluation of policies, programmes and projects, in relation to the subjects of Justice, Prisons Affairs and Constitutional Reforms, and those subjects that come under the purview of Departments, Statutory Institutions and Public Corporations based on the national policies implemented by the government

Provision of public services under the purview of the Ministry in an efficient and people friendly manner

Reforming all systems and procedures using modern management techniques and technology, thus ensuring that the functions of the Ministry are fulfilled while eliminating corruption and waste

Effect necessary reforms to the legal system taking into consideration social requirements and global trends

Re-documentation and consolidation of laws

Matters relating to the administration of the courts of justice which have not been assigned to any other party by the Constitution

Conduct all activities relating to overall administration, including prevention of law's delays in the courts system, in a methodical and efficient manner, and introduce modern technology for such purpose

Criminal prosecutions and civil proceedings on behalf of the government

Provide legal advice to the government and to all government departments

Drafting of legislation

Make recommendations to grant pardons, commutations, remissions, respites and suspensions in relation to sentences passed on any offender

Formulation and implementation of an appropriate programme to enhance the effectiveness and efficiency of the overall Quazi system

Administration of labour tribunals and other related matters

Empower the Mediation Boards mechanism to resolve civil disputes without resort to the courts

Conduct activities relating to the provision of assistance to and protection of victims of crime and witnesses

Conduct activities relating to search of missing persons and protecting the rights of missing persons and their relatives

Conduct activities relating to compensation for persons affected by conflicts and crises

Promotion of national integration and reconciliation and lasting peace in the country and formulation of a policy framework for the said purpose

Introduction and implementation of programmes for dialogue to establish solidarity and coexistence among communities

Taking steps to amend the Constitution to suit the current needs while ensuring that the sovereignty of the people and national security are safeguarded

Conduct activities relating to the drafting of a new Constitution

Formulation and implementation of policies, plans and programmes in relation to prison reforms

Prison administration and reforms

Develop prisons infrastructure and minimize overcrowding

Rehabilitation of prisoners

Activities relating to community based correction projects

Implementation of programmes and projects for rehabilitation of persons physically and mentally affected by conflict

Re-integration of persons involved in terrorist activities into the society

Matters relating to all other subjects assigned to institutions and supervision under the

Ministry

Departments

Attorney General's Department
Legal Draftsman's Department
Department of Debt Conciliation Board
Department of Government Analyst
Office of the Registrar of the Supreme Court
Law Commission of Sri Lanka
Department of Prisons
Community Based Correction Department

Statutory Boards / State Owned Enterprises

Superior Courts Complex Board of Management Legal Aid Commission of Lanka Mediation Boards Commission Council of Legal Education Commercial Mediation Centre of Sri Lanka
Sri Lanka International Arbitration Centre
Office for National Unity and Reconciliation
Office of Missing Persons
Office for Reparations

National Authority for the Protection of Victims of Crime and Witnesses

Training Schools for Youthful Offenders

Rehabilitation Commissioner General's office

Ministry of Justice, Prisons Affairs and Constitutional Reforms Summary

Rs '000

	KS 000
Description	2022
	Revised
	Estimate
Recurrent Expenditure	23,236,770
Personal Emoluments	14,211,592
Salaries and Wages	8,062,525
Overtime and Holiday Payments	1,000,470
Other Allowances	5,148,597
Travelling Expenses	325,930
Domestic	322,410
Foreign	3,520
Supplies	4,179,980
Stationery and Office Requisites	231,350
Fuel	818,290
Diets and Uniforms	2,863,960
Medical Supplies	55,380
Other	211,000
Maintenance Expenditure	270,830
Vehicles	132,370
Plant and Machinery	87,760
Buildings and Structures	50,700
Services	2,398,713
Transport	638,865
Postal and Communication	193,273
Electricity and Water	504,505
Rents and Local Taxes	303,205
Lease Rental for Vehicles procured	000,200
Under Operational Leasing	4,000
Other	754,865
Transfers	1,844,310
Retirement Benefits	965
Public Institutions (Personal	
Emoluments)	613,135
Property Loan Interest to Public	01.020
Servants	91,820
Other	700
Public Institutions (Other	1,137,690
Operational Expenditure)	1,137,090
Other Recurrent Expenditure	5,415
Losses and Write Off	600
Implementation of the Official Languages Policy	4,815
Capital Expenditure	8,588,600
Rehabilitation and Improvement of	
Capital Assets	749,885
Buildings and Structures	690,535
Plant, Machinery and Equipment	18,590
Vehicles	40,760
Acquisition of Capital Assets	3,559,032
Furniture and Office Equipment	120,005
Plant, Machinery and Equipment	194,005
Buildings and Structures	3,241,222
Software Development	3,800
*	

	10 000
Description	2022
	Revised
	Estimate
Capital Transfers	870,690
Public Institutions	44,070
Development Assistance	826,620
Capacity Building	58,770
Staff Training	58,770
Other Capital Expenditure	3,350,223
Infrastructure Development	24,050
Research and Development	500
Other	3,325,673
Total Expenditure	31,825,370
Total Financing	31,825,370
Domestic	31,221,370
Foreign	604,000

Ministry of Justice, Prisons Affairs and Constitutional Reforms Programme Summary

		Rs '000
	Description	2022
Head No.		Revised
Ξ -		Estimate
110 -	Minister of Justice, Prisons Affairs and	
	Constitutional Reforms	
	Operational Activities	8,206,110
	Recurrent Expenditure	2,686,530
	Capital Expenditure	5,519,580
	Total Expenditure	8,206,110
228 -	Courts Administration	
	Operational Activities	10 048 600
	Operational Activities Recurrent Expenditure	10,948,600 8,748,450
	Capital Expenditure	2,200,150
	Total Expenditure	10,948,600
229 -	Department of Attorney General	10/310/000
<i></i>	Department of Autorney General	
	Operational Activities	1,867,440
	Recurrent Expenditure	1,593,630
	Capital Expenditure	273,810
	Total Expenditure	1,867,440
230 -	Department of Legal Draftsman	
	Operational Activities	136,830
	Recurrent Expenditure	135,680
	Capital Expenditure	1,150
	Total Expenditure	136,830
231 -	Department of Debt Conciliation Board	
	Operational Activities	40,630
	Recurrent Expenditure	39,900
	Capital Expenditure	730
	Total Expenditure	40,630
232 -	Department of Prisons	ŕ
	Operational Activities	9,105,600
	Recurrent Expenditure	8,705,890
	Capital Expenditure	399,710
222	Total Expenditure	9,105,600
233 -	Department of Government Analyst	
	Operational Activities	677,260
	Recurrent Expenditure	496,210
	Capital Expenditure	181,050
	Total Expenditure	677,260
234 -	Registrar of the Supreme Court	
	Operational Activities	294,880
	Recurrent Expenditure	292,850
	Capital Expenditure	2,030
	Total Expenditure	294,880
235 -	Department of Law Commission	,,,,,
		40.000
	Operational Activities	18,380
	Recurrent Expenditure	17,780
	Capital Expenditure	600
	Total Expenditure	18,380

	Description	2022
ي ر		
Head No.		Revised
Д.		Estimate
226	D () (C) '	
	Department of Community Based	
	Corrections	
	Operational Activities	529,640
	Recurrent Expenditure	519,850
	Capital Expenditure	9,790
	Total Expenditure	529,640
	Grand Total	31,825,370
	Total Recurrent	23,236,770
	Total Capital	8,588,600

Head 110 - Minister of Justice, Prisons Affairs and Constitutional Reforms Summary

Description		Rs '000
Recurrent Expenditure 2,686,530 Personal Emoluments 572,045 Salaries and Wages 371,650 Overtime and Holiday Payments 21,505 Overtime and Holiday Payments 178,890 Travelling Expenses 13,748 Domestic 12,165 Foreign 1,580 Supplies 28,255 Stationery and Office Requisites 28,250 Fuel 51,785 Diets and Uniforms 0,520 Other 500 Maintenance Expenditure 25,665 Vehicles 18,560 Plant and Machinery 1,520 Buildings and Structures 1,920 Services 431,910 Transport 8,090 Postal and Communication 19,130 Electricity and Water 10,340 Rents and Local Taxes 131,400 Lease Rental for Vehicles procured 1,700 Other Operational Leasing 261,250 Transfers 1,560,955 Public Institutions (Personal 1,607,	Description	2022
Recurrent Expenditure 2,686,530 Personal Emoluments 572,045 Salaries and Wages 371,650 Overtime and Holiday Payments 21,505 Other Allowances 178,890 Travelling Expenses 13,745 Domestic 12,165 Foreign 1,580 Supplies 22,250 Stationery and Office Requisites 28,250 Fuel 51,785 Dists and Uniforms 1,520 Other 50 Maintenance Expenditure 25,605 Vehicles 18,560 Plant and Machinery 5,125 Buildings and Structures 1,920 Services 431,910 Iransport 8,090 Postal and Communication 19,130 Ilectricity and Water 10,344 Rents and Local Taxes 131,400 Lease Rental for Vehicles procured 1,700 Other 261,250 Transfers 1,560,955 Public Institutions (Personal 499,455		Revised
Personal Emoluments \$72,045 Salaries and Wages 371,650 Overtime and Holiday Payments 21,505 Other Allowances 178,890 Travelling Expenses 13,745 Domestic 12,165 Foreign 1,580 Supplies 20,205 Stationery and Office Requisites 28,200 Fuel 51,788 Diets and Uniforms 1,520 Other 500 Maintenance Expenditure 25,605 Vehicles 18,560 Plant and Machinery 5,125 Buildings and Structures 1,920 Services 431,910 Transport 8,090 Postal and Communication 19,130 Belectricity and Water 10,340 Rents and Local Taxes 131,400 Lease Rental for Vehicles procured 1,600,355 Under Operational Leasing 2,605 Other 1,560,955 Public Institutions (Personal Emoluments) 4,9275 Property Loan Interest to Public Servants		Estimate
Personal Emoluments \$72,045 Salaries and Wages 371,650 Overtime and Holiday Payments 21,505 Other Allowances 178,890 Travelling Expenses 13,745 Domestic 12,165 Foreign 1,580 Supplies 20,205 Stationery and Office Requisites 28,200 Fuel 51,788 Diets and Uniforms 1,520 Other 500 Maintenance Expenditure 25,605 Vehicles 18,560 Plant and Machinery 5,125 Buildings and Structures 1,920 Services 431,910 Transport 8,090 Postal and Communication 19,130 Belectricity and Water 10,340 Rents and Local Taxes 131,400 Lease Rental for Vehicles procured 1,600,355 Under Operational Leasing 2,605 Other 1,560,955 Public Institutions (Personal Emoluments) 4,9275 Property Loan Interest to Public Servants	Recurrent Expenditure	2,686,530
Salaries and Wages 371,680 Overtime and Holiday Payments 21,505 Other Allowances 178,890 Travelling Expenses 13,745 Domestic 12,165 Foreign 1,580 Supplies 28,250 Stationery and Office Requisites 28,250 Fuel 51,785 Diets and Uniforms 1,520 Other 500 Maintenance Expenditure 25,605 Vehicles 18,560 Vehicles 18,560 Vehicles 18,560 Vehicles 1,520 Buildings and Structures 1,920 Services 431,910 Transport 8,080 Postal and Communication 19,130 Electricity and Water 13,1400 Rents and Local Taxes 131,400 Lease Rental for Vehicles procured 1,700 Under Operational Leasing 1,700 Other 26,250 Transfers 1,560,955 Public Institutions (Personal		
Overtime and Holiday Payments 178,890 Travelling Expenses 13,745 Domestic 12,165 Foreign 1,580 Supplies 28,250 Stationery and Office Requisites 28,250 Fuel 51,785 Diets and Uniforms 1,520 Other 500 Mainteance Expenditure 25,605 Vehicles 18,560 Plant and Machinery 5,125 Buildings and Structures 1,920 Services 431,910 Transport 8,090 Postal and Communication 19,130 Electricity and Water 10,340 Rents and Local Taxes 131,400 Lease Rental for Vehicles procured 1,700 Under Operational Leasing 26,1250 Other 25,055 Public Institutions (Personal 49,9455 Public Institutions (Other Operational 1,057,225 Public Institutions (Other Operational 1,057,225 Public Institutions (Other Operational 1,057,225	Salaries and Wages	
Other Allowances 178,899 Travelling Expenses 13,745 Domestic 12,165 Foreign 1,580 Supplies 82,055 Stationery and Office Requisites 28,250 Fuel 51,785 Diets and Uniforms 1,520 Other 500 Maintenance Expenditure 25,605 Vehicles 18,560 Plant and Machinery 5,125 Buildings and Structures 1,920 Services 43,1910 Transport 8,090 Postal and Communication 19,130 Electricity and Water 10,340 Rents and Local Taxes 131,400 Lease Rental for Vehicles procured 1,700 Under Operational Leasing 1,700 Other 26,250 Transfers 1,560,955 Public Institutions (Personal 1,057,225 Emoluments) 49,945 Property Loan Interest to Public Servants 4,275 Public Institutions (Other Operational Expenditure 215<	_	
Travelling Expenses 13,445 Domestic 12,165 Foreign 1,580 Supplies 82,255 Stationery and Office Requisites 28,250 Fuel 51,785 Diets and Uniforms 1,520 Other 55,005 Wehicles 18,560 Plant and Machinery 5,125 Buildings and Structures 1,920 Services 431,910 Transport 8,090 Postal and Communication 19,130 Electricity and Water 10,340 Rents and Local Taxes 131,400 Lease Rental for Vehicles procured 1,700 Under Operational Leasing 26,250 Other 1,560,955 Public Institutions (Personal Emoluments) 499,455 Property Loan Interest to Public Servants 4,275 Public Institutions (Other Operational Expenditure 215 Other Recurrent Expenditure 215 Capital Expenditure 5,519,580 Other Recurrent Expenditure 5,519,580	, , , , , , , , , , , , , , , , , , ,	
Domestic Foreign 1,580 Supplies 82,055 Stationery and Office Requisites 28,250 Fuel 51,785 Diets and Uniforms 1,520 Other 500 Maintenance Expenditure 25,605 Vehicles 18,560 Plant and Machinery 5,125 Buildings and Structures 1,920 Services 431,910 Transport 8,090 Postal and Communication 19,130 Electricity and Water 10,340 Rents and Local Taxes 131,400 Lease Rental for Vehicles procured 1,700 Under Operational Leasing 261,250 Other 25,250 Public Institutions (Personal 499,455 Public Institutions (Personal 4,275 Public Institutions (Other Operational 1,057,225 Other Recurrent Expenditure 215 Losses and Write Off 100 Implementation of the Official 115 Languages Policy 5,19,580 Rehabilitation	Travelling Expenses	
Foreign 1,580 Supplies 82,055 Stationery and Office Requisites 22,250 Fuel 51,785 Diets and Uniforms 1,520 Other 500 Maintenance Expenditure 25,605 Vehicles 18,560 Plant and Machinery 5,125 Buildings and Structures 1,920 Services 431,910 Transport 8,090 Postal and Communication 19,130 Electricity and Water 10,340 Rents and Local Taxes 131,400 Lease Rental for Vehicles procured 1,700 Under Operational Leasing 26,1250 Other 26,252 Public Institutions (Personal 49,9455 Poperty Loan Interest to Public Servants 4,275 Public Institutions (Other Operational 1,057,225 Capital Expenditure	~ -	
Supplies 82,055 Stationery and Office Requisites 28,250 Fuel 51,78% Diets and Uniforms 1,520 Other 500 Maintenance Expenditure 25,605 Vehicles 18,560 Plant and Machinery 5,125 Buildings and Structures 1,920 Services 43,1910 Transport 8,090 Postal and Communication 19,130 Electricity and Water 10,344 Rents and Local Taxes 131,400 Lease Rental for Vehicles procured 1,700 Under Operational Leasing 1,700 Other 261,250 Transfers 1,560,955 Public Institutions (Personal 49,455 Emoluments) 49,455 Property Loan Interest to Public Servants 4,275 Public Institutions (Other Operational 5,100,955 Expenditure 215 Other Recurrent Expenditure 215 Capital Expenditure 5,519,580 Rehabilitation and Improvemen	Foreign	
Stationery and Office Requisites 51,785 Fuel 51,785 Diets and Uniforms 1,520 Other 500 Maintenance Expenditure 25,605 Vehicles 18,560 Plant and Machinery 5,125 Buildings and Structures 1,920 Services 431,910 Transport 8,090 Postal and Communication 19,130 Electricity and Water 10,340 Rents and Local Taxes 131,400 Lease Rental for Vehicles procured 1,700 Under Operational Leasing 1,700 Other 261,250 Transfers 1,560,955 Public Institutions (Personal 49,455 Emoluments) 49,455 Property Loan Interest to Public Servants 4,275 Public Institutions (Other Operational 1,057,225 Public Institutions (Other Operational 2,15 Expenditure 215 Capical Expenditure 33,350 Rehabilitation and Improvement of Capital 49,040		
Fuel 51.785 Diets and Uniforms 1,520 Other 500 Maintenance Expenditure 25,605 Vehicles 18,560 Plant and Machinery 5,125 Buildings and Structures 1,920 Services 431,910 Transport 8,090 Postal and Communication 19,130 Electricity and Water 10,340 Rents and Local Taxes 131,400 Lease Rental for Vehicles procured 1,700 Under Operational Leasing 1,700 Other 261,250 Transfers 1,560,955 Public Institutions (Personal 49,945 Emoluments) 4,275 Public Institutions (Other Operational 1,057,225 Public Institutions (Other Operational 2,157,225 Public Institution of the Official 1 Languages Policy 215 Capital Expenditure 215 Capital Expenditure 5,19,580 Rehabilitation and Improvement of Capital 49,040 Ass		
Diets and Uniforms Other 500 Maintenance Expenditure 25,605 Vehicles 18,560 Plant and Machinery 5,125 Buildings and Structures 1,920 Services 431,910 Transport 8,090 Postal and Communication 19,130 Electricity and Water 10,340 Rents and Local Taxes 131,400 Lease Rental for Vehicles procured 1,700 Under Operational Leasing 1,700 Other 261,250 Transfers 1,560,955 Public Institutions (Personal 499,455 Emoluments) 499,455 Property Loan Interest to Public Servants 4,275 Public Institutions (Other Operational 1,057,225 Public Institutions (Other Operational 2,105,005 Expenditure 215 Losses and Write Off 100 Implementation of the Official 115 Languages Policy 5,159,80 Rehabilitation and Improvement of Capital 49,040 Assets 3,33,30<	•	
Other 500 Maintenance Expenditure 25,605 Vehicles 18,560 Plant and Machinery 5,125 Buildings and Structures 1,920 Services 431,910 Transport 8,090 Postal and Communication 19,130 Electricity and Water 10,340 Rents and Local Taxes 131,400 Lease Rental for Vehicles procured 1,700 Under Operational Leasing 261,250 Other 261,250 Transfers 1,560,955 Public Institutions (Personal Emoluments) 4,275 Public Institutions (Other Operational Expenditure) 1,057,225 Other Recurrent Expenditure 215 Other Recurrent Expenditure 215 Coher Recurrent Expenditure 215 Capital Expenditure 5,519,580 Rehabilitation and Improvement of Capital Assets 33,330 Plant, Machinery and Equipment 865 Vehicles 14,825 Acquisition of Capital Assets 1,369,490 Furniture and Office	Diets and Uniforms	
Maintenance Expenditure 25,605 Vehicles 18,560 Plant and Machinery 5,125 Buildings and Structures 1,920 Services 431,910 Transport 8,090 Postal and Communication 19,130 Electricity and Water 10,340 Rents and Local Taxes 131,400 Lease Rental for Vehicles procured 1,700 Under Operational Leasing 1,700 Other 261,250 Transfers 1,560,955 Public Institutions (Personal 49,9455 Emoluments) 499,455 Property Loan Interest to Public Servants 4,275 Public Institutions (Other Operational 1,057,225 Other Recurrent Expenditure 215 Losses and Write Off 100 Implementation of the Official 115 Languages Policy 5,519,580 Rehabilitation and Improvement of Capital 49,040 Assets 33,350 Buildings and Structures 1,369,490 Vehicles 1,245 <td>Other</td> <td></td>	Other	
Vehicles 18,560 Plant and Machinery 5,125 Buildings and Structures 1,920 Services 431,910 Transport 8,090 Postal and Communication 19,130 Electricity and Water 10,340 Rents and Local Taxes 131,400 Lease Rental for Vehicles procured 1,700 Under Operational Leasing 0 Other 261,250 Transfers 1,560,955 Public Institutions (Personal 499,455 Emoluments) 499,455 Property Loan Interest to Public Servants 4,275 Public Institutions (Other Operational 1,057,225 Desses and Write Off 100 Implementation of the Official 110 Languages Policy 115 Capital Expenditure 5,519,580 Rehabilitation and Improvement of Capital 49,040 Assets 49,040 Assets 1,369,490 Plant, Machinery and Equipment 8,65 Vehicles 1,365,000 <	Maintenance Expenditure	
Plant and Machinery 5,125 Buildings and Structures 1,920 Services 431,910 Transport 8,090 Postal and Communication 19,130 Electricity and Water 10,340 Rents and Local Taxes 131,400 Lease Rental for Vehicles procured 1,700 Under Operational Leasing 261,250 Other 261,250 Transfers 1,560,955 Public Institutions (Personal 499,455 Emoluments) 499,455 Property Loan Interest to Public Servants 4,275 Public Institutions (Other Operational 1,057,225 Other Recurrent Expenditure 215 Losses and Write Off 100 Implementation of the Official 115 Languages Policy 115 Capital Expenditure 5,519,580 Rehabilitation and Improvement of Capital 49,040 Assest 1,369,400 Plant, Machinery and Equipment 2,350 Plant, Machinery and Equipment 2,350 Plant, Machinery and Eq	_	
Buildings and Structures 1,920 Services 431,910 Transport 8,090 Postal and Communication 19,130 Electricity and Water 10,340 Rents and Local Taxes 131,400 Lease Rental for Vehicles procured 1,700 Under Operational Leasing 261,250 Other 261,250 Transfers 1,560,955 Public Institutions (Personal 499,455 Emoluments) 42,75 Public Institutions (Other Operational 1,057,225 Public Institutions (Other Operational 215 Expenditure 215 Losses and Write Off 100 Implementation of the Official 115 Languages Policy 5,519,580 Rehabilitation and Improvement of Capital 49,040 Assets 33,350 Buildings and Structures 33,350 Plant, Machinery and Equipment 865 Vehicles 14,825 Acquisition of Capital Assets 1,369,490 Furniture and Office Equipment 2,	Plant and Machinery	
Services 431,910 Transport 8,090 Postal and Communication 19,130 Electricity and Water 10,340 Rents and Local Taxes 131,400 Lease Rental for Vehicles procured Under Operational Leasing Other 261,250 Other 261,250 Transfers 1,560,955 Public Institutions (Personal Emoluments) 499,455 Property Loan Interest to Public Servants 4,275 Public Institutions (Other Operational Expenditure) 215 Other Recurrent Expenditure 215 Cother Recurrent Expenditure 215 Languages Policy 100 Implementation of the Official Languages Policy 115 Capital Expenditure 5,519,580 Rehabilitation and Improvement of Capital Assets 33,350 Buildings and Structures 33,350 Plant, Machinery and Equipment 865 Vehicles 1,369,490 Furniture and Office Equipment 2,350 Plant, Machinery and Equipment 2,350 Public Institutions 2,240 Buildin	•	
Transport 8,000 Postal and Communication 19,130 Electricity and Water 10,340 Rents and Local Taxes 131,400 Lease Rental for Vehicles procured Under Operational Leasing Other 261,250 Other 261,250 Transfers 1,560,955 Public Institutions (Personal Emoluments) 499,455 Property Loan Interest to Public Servants 4,275 Public Institutions (Other Operational Expenditure) 215 Coher Recurrent Expenditure 215 Losses and Write Off 100 Implementation of the Official Languages Policy 115 Capital Expenditure 5,19,580 Rehabilitation and Improvement of Capital Assets 49,040 Assets 33,350 Plant, Machinery and Equipment 265 Vehicles 14,825 Acquisition of Capital Assets 1,369,490 Furniture and Office Equipment 2,350 Plub (Institutions 24,070 Development Assistance 850,690 Capital Transfers 850,690 Capacity Buildi		
Postal and Communication 19,130 Electricity and Water 10,340 Rents and Local Taxes 131,400 Lease Rental for Vehicles procured 1,700 Under Operational Leasing 261,250 Transfers 1,560,955 Public Institutions (Personal 499,455 Emoluments) 4,275 Public Institutions (Other Operational Emoluments) 1,057,225 Public Institutions (Other Operational Expenditure) 215 Losses and Write Off 100 Implementation of the Official Languages Policy 115 Capital Expenditure 5,19,580 Rehabilitation and Improvement of Capital Assets 49,040 Assets 33,350 Plant, Machinery and Equipment 865 Vehicles 14,825 Acquisition of Capital Assets 1,369,490 Furniture and Office Equipment 2,350 Plant, Machinery and Equipment 2,350 Public Institutions 2,407 Public Institutions 2,407 Development Assistance 850,690 Capacity Building <td></td> <td></td>		
Electricity and Water 10,340 Rents and Local Taxes 131,400 Lease Rental for Vehicles procured Under Operational Leasing Other 261,250 Transfers 1,560,955 Public Institutions (Personal Emoluments) 499,455 Property Loan Interest to Public Servants 4,275 Public Institutions (Other Operational Expenditure) 1,057,225 Other Recurrent Expenditure 2115 Losses and Write Off 100 Implementation of the Official Languages Policy 115 Capital Expenditure 5,519,580 Rehabilitation and Improvement of Capital Assets 33,350 Buildings and Structures 33,350 Plant, Machinery and Equipment 865 Vehicles 14,825 Acquisition of Capital Assets 1,369,490 Furniture and Office Equipment 2,350 Plant, Machinery and Equipment 2,350 Plubic Institutions 2,40 Public Institutions 24,070 Development Assistance 826,620 Capacity Building 1,840 Other Capital Expenditure	•	
Rents and Local Taxes 131,400 Lease Rental for Vehicles procured Under Operational Leasing Other 1,700 Other 261,250 Transfers 1,560,955 Public Institutions (Personal Emoluments) 499,455 Property Loan Interest to Public Servants 4,275 Public Institutions (Other Operational Expenditure) 215 Other Recurrent Expenditure 215 Losses and Write Off 100 Implementation of the Official Languages Policy 115 Capital Expenditure 5,519,580 Rehabilitation and Improvement of Capital Assets 49,040 Buildings and Structures 33,350 Plant, Machinery and Equipment 865 Vehicles 1,369,490 Furniture and Office Equipment 2,350 Plant, Machinery and Equipment 2,350 Plut, Machinery and Equipment 2,350 Public Institutions 2,400 Buildings and Structures 1,365,000 Capital Transfers 850,690 Public Institutions 24,070 Development Assistance 826,620 <td></td> <td></td>		
Lease Rental for Vehicles procured Under Operational Leasing Other 1,700 Other 261,250 Transfers 1,560,955 Public Institutions (Personal Emoluments) 499,455 Property Loan Interest to Public Servants 4,275 Public Institutions (Other Operational Expenditure) 1,057,225 Other Recurrent Expenditure 215 Losses and Write Off 100 Implementation of the Official Languages Policy 115 Capital Expenditure 5,519,580 Rehabilitation and Improvement of Capital Assets 49,040 Buildings and Structures 33,350 Plant, Machinery and Equipment 86,50 Vehicles 14,825 Acquisition of Capital Assets 1,369,490 Furniture and Office Equipment 2,350 Plant, Machinery and Equipment 2,450 Plant, Machinery and Equipment 2,450 Plant, Machinery and Equipment 2,450 Plant, Institutions 24,070 Development Assistance 826,620 Capital Transfers 826,620 Capacity Building 1,8	•	
Under Operational Leasing Other 261,250 Transfers 1,560,955 Public Institutions (Personal Emoluments) 499,455 Property Loan Interest to Public Servants 4,275 Public Institutions (Other Operational Expenditure) 1,057,225 Other Recurrent Expenditure 215 Losses and Write Off 100 Implementation of the Official Languages Policy 115 Capital Expenditure 5,519,580 Rehabilitation and Improvement of Capital Assets 49,040 Buildings and Structures 33,350 Plant, Machinery and Equipment 2,350 Vehicles 14,825 Acquisition of Capital Assets 1,369,490 Furniture and Office Equipment 2,350 Plant, Machinery and Equipment 2,140 Buildings and Structures 1,365,000 Capital Transfers 850,690 Public Institutions 24,070 Development Assistance 826,620 Capacity Building 1,840 Staff Training 1,840 Other Capital Expenditure 3,248,720		
Transfers 1,560,955 Public Institutions (Personal Emoluments) 499,455 Property Loan Interest to Public Servants 4,275 Public Institutions (Other Operational Expenditure) 1,057,225 Other Recurrent Expenditure 215 Losses and Write Off 100 Implementation of the Official Languages Policy 115 Capital Expenditure 5,519,580 Rehabilitation and Improvement of Capital 49,040 Assets 49,040 Buildings and Structures 33,350 Plant, Machinery and Equipment 865 Vehicles 14,825 Acquisition of Capital Assets 1,369,490 Furniture and Office Equipment 2,350 Plant, Machinery and Equipment 2,350 Plant, Machinery and Equipment 2,400 Buildings and Structures 1,365,000 Capital Transfers 850,690 Public Institutions 24,070 Development Assistance 826,620 Capacity Building 1,840 Other Capital Expenditure 3,248,520 Research	1	1,700
Public Institutions (Personal Emoluments) 499,455 Property Loan Interest to Public Servants 4,275 Public Institutions (Other Operational Expenditure) 1,057,225 Other Recurrent Expenditure 215 Losses and Write Off 100 Implementation of the Official Languages Policy 115 Capital Expenditure 5,519,580 Rehabilitation and Improvement of Capital Assets 49,040 Rehabilitation and Structures 33,350 Plant, Machinery and Equipment 865 Vehicles 14,825 Acquisition of Capital Assets 1,369,490 Furniture and Office Equipment 2,350 Plant, Machinery and Equipment 2,350 Plant, Machinery and Equipment 2,350 Plant, Machinery and Equipment 2,450 Buildings and Structures 1,365,000 Capital Transfers 850,690 Public Institutions 24,070 Development Assistance 826,620 Capacity Building 1,840 Staff Training 1,840 Other 3,248,520	Other	261,250
Emoluments) 499,435 Property Loan Interest to Public Servants 4,275 Public Institutions (Other Operational Expenditure) 1,057,225 Other Recurrent Expenditure 215 Losses and Write Off 100 Implementation of the Official Languages Policy 115 Capital Expenditure 5,519,580 Rehabilitation and Improvement of Capital 49,040 Assets 33,350 Plant, Machinery and Equipment 865 Vehicles 14,825 Acquisition of Capital Assets 1,369,490 Furniture and Office Equipment 2,350 Plant, Machinery and Equipment 2,140 Buildings and Structures 13,65,000 Capital Transfers 850,690 Public Institutions 24,070 Development Assistance 826,620 Capacity Building 1,840 Staff Training 1,840 Other Capital Expenditure 3,248,520 Research and Development 500 Other 3,248,020 Total Expenditure 8,206,110	Transfers	1,560,955
Property Loan Interest to Public Servants	Public Institutions (Personal	400.455
Public Institutions (Other Operational Expenditure) 1,057,225 Other Recurrent Expenditure 215 Losses and Write Off 100 Implementation of the Official Languages Policy 115 Capital Expenditure 5,519,580 Rehabilitation and Improvement of Capital Assets 49,040 Buildings and Structures 33,350 Plant, Machinery and Equipment 865 Vehicles 1,369,490 Furniture and Office Equipment 2,350 Plant, Machinery and Equipment 2,350 Plant, Machinery and Equipment 2,350 Plublic Institutions 24,070 Development Assistance 850,690 Public Institutions 24,070 Development Assistance 826,620 Capacity Building 1,840 Staff Training 1,840 Other Capital Expenditure 3,248,520 Research and Development 500 Other 3,248,020 Total Expenditure 8,206,110 Total Financing 8,206,110 Domestic 7,652,110 </td <td>,</td> <td>499,433</td>	,	499,433
Expenditure) 1,057,225 Other Recurrent Expenditure 215 Losses and Write Off 100 Implementation of the Official 115 Languages Policy 5,519,580 Rehabilitation and Improvement of Capital 49,040 Assets 49,040 Buildings and Structures 33,350 Plant, Machinery and Equipment 865 Vehicles 14,825 Acquisition of Capital Assets 1,369,490 Furniture and Office Equipment 2,350 Plant, Machinery and Equipment 2,140 Buildings and Structures 1,365,000 Capital Transfers 850,690 Public Institutions 24,070 Development Assistance 826,620 Capacity Building 1,840 Staff Training 1,840 Other Capital Expenditure 3,248,520 Research and Development 500 Other 3,248,020 Total Expenditure 8,206,110 Total Financing 8,206,110 Domestic 7,652,110		4,275
Other Recurrent Expenditure 215 Losses and Write Off 100 Implementation of the Official Languages Policy 115 Capital Expenditure 5,519,580 Rehabilitation and Improvement of Capital Assets 49,040 Buildings and Structures 33,350 Plant, Machinery and Equipment 865 Vehicles 14,825 Acquisition of Capital Assets 1,369,490 Furniture and Office Equipment 2,350 Plant, Machinery and Equipment 2,140 Buildings and Structures 1,365,000 Capital Transfers 850,690 Public Institutions 24,070 Development Assistance 826,620 Capacity Building 1,840 Staff Training 1,840 Other Capital Expenditure 3,248,520 Research and Development 500 Other 3,248,020 Total Expenditure 8,206,110 Total Financing 8,206,110 Domestic 7,652,110		1,057,225
Losses and Write Off 100 Implementation of the Official Languages Policy 115 Capital Expenditure 5,519,580 Rehabilitation and Improvement of Capital Assets 49,040 Buildings and Structures 33,350 Plant, Machinery and Equipment 865 Vehicles 14,825 Acquisition of Capital Assets 1,369,490 Furniture and Office Equipment 2,350 Plant, Machinery and Equipment 2,140 Buildings and Structures 1,365,000 Capital Transfers 850,690 Public Institutions 24,070 Development Assistance 826,620 Capacity Building 1,840 Other Capital Expenditure 3,248,520 Research and Development 500 Other 3,248,020 Total Expenditure 8,206,110 Domestic 7,652,110		215
Languages Policy Tis Capital Expenditure 5,519,580 Rehabilitation and Improvement of Capital 49,040 Assets 33,350 Plant, Machinery and Equipment 865 Vehicles 14,825 Acquisition of Capital Assets 1,369,490 Furniture and Office Equipment 2,350 Plant, Machinery and Equipment 2,140 Buildings and Structures 1,365,000 Capital Transfers 850,690 Public Institutions 24,070 Development Assistance 826,620 Capacity Building 1,840 Staff Training 1,840 Other Capital Expenditure 3,248,520 Research and Development 500 Other 3,248,020 Total Expenditure 8,206,110 Total Financing 8,206,110 Domestic 7,652,110	•	
Languages Policy Tits Capital Expenditure 5,519,580 Rehabilitation and Improvement of Capital 49,040 Assets 33,350 Plant, Machinery and Equipment 865 Vehicles 14,825 Acquisition of Capital Assets 1,369,490 Furniture and Office Equipment 2,350 Plant, Machinery and Equipment 2,140 Buildings and Structures 1,365,000 Capital Transfers 850,690 Public Institutions 24,070 Development Assistance 826,620 Capacity Building 1,840 Staff Training 1,840 Other Capital Expenditure 3,248,520 Research and Development 500 Other 3,248,020 Total Expenditure 8,206,110 Total Financing 8,206,110 Domestic 7,652,110	Implementation of the Official	
Rehabilitation and Improvement of Capital 49,040 Assets 33,350 Buildings and Structures 865 Vehicles 14,825 Acquisition of Capital Assets 1,369,490 Furniture and Office Equipment 2,350 Plant, Machinery and Equipment 2,140 Buildings and Structures 1,365,000 Capital Transfers 850,690 Public Institutions 24,070 Development Assistance 826,620 Capacity Building 1,840 Staff Training 1,840 Other Capital Expenditure 3,248,520 Research and Development 500 Other 3,248,020 Total Expenditure 8,206,110 Total Financing 8,206,110 Domestic 7,652,110	•	115
Assets 49,040 Buildings and Structures 33,350 Plant, Machinery and Equipment 865 Vehicles 14,825 Acquisition of Capital Assets 1,369,490 Furniture and Office Equipment 2,350 Plant, Machinery and Equipment 2,140 Buildings and Structures 350,690 Public Institutions 24,070 Development Assistance 826,620 Capacity Building 1,840 Staff Training 1,840 Other Capital Expenditure 3,248,520 Research and Development 500 Other 3,248,020 Total Expenditure 8,206,110 Total Financing 8,206,110 Domestic 7,652,110	Capital Expenditure	5,519,580
Buildings and Structures 33,350 Plant, Machinery and Equipment 865 Vehicles 14,825 Acquisition of Capital Assets 1,369,490 Furniture and Office Equipment 2,350 Plant, Machinery and Equipment 2,140 Buildings and Structures 1,365,000 Capital Transfers 850,690 Public Institutions 24,070 Development Assistance 826,620 Capacity Building 1,840 Staff Training 1,840 Other Capital Expenditure 3,248,520 Research and Development 500 Other 3,248,020 Total Expenditure 8,206,110 Total Financing 8,206,110 Domestic 7,652,110	Rehabilitation and Improvement of Capital	40.040
Plant, Machinery and Equipment 865 Vehicles 14,825 Acquisition of Capital Assets 1,369,490 Furniture and Office Equipment 2,350 Plant, Machinery and Equipment 2,140 Buildings and Structures 1,365,000 Capital Transfers 850,690 Public Institutions 24,070 Development Assistance 826,620 Capacity Building 1,840 Staff Training 1,840 Other Capital Expenditure 3,248,520 Research and Development 500 Other 3,248,020 Total Expenditure 8,206,110 Total Financing 8,206,110 Domestic 7,652,110		49,040
Vehicles 14,825 Acquisition of Capital Assets 1,369,490 Furniture and Office Equipment 2,350 Plant, Machinery and Equipment 2,140 Buildings and Structures 1,365,000 Capital Transfers 850,690 Public Institutions 24,070 Development Assistance 826,620 Capacity Building 1,840 Staff Training 1,840 Other Capital Expenditure 3,248,520 Research and Development 500 Other 3,248,020 Total Expenditure 8,206,110 Total Financing 7,652,110	9	33,350
Acquisition of Capital Assets 1,369,490 Furniture and Office Equipment 2,350 Plant, Machinery and Equipment 2,140 Buildings and Structures 1,365,000 Capital Transfers 850,690 Public Institutions 24,070 Development Assistance 826,620 Capacity Building 1,840 Staff Training 1,840 Other Capital Expenditure 3,248,520 Research and Development 500 Other 3,248,020 Total Expenditure 8,206,110 Total Financing 7,652,110	· · · · · ·	865
Furniture and Office Equipment 2,350 Plant, Machinery and Equipment 2,140 Buildings and Structures 1,365,000 Capital Transfers 850,690 Public Institutions 24,070 Development Assistance 826,620 Capacity Building 1,840 Staff Training 1,840 Other Capital Expenditure 3,248,520 Research and Development 500 Other 3,248,020 Total Expenditure 8,206,110 Total Financing 8,206,110 Domestic 7,652,110		14,825
Plant, Machinery and Equipment 2,140 Buildings and Structures 1,365,000 Capital Transfers 850,690 Public Institutions 24,070 Development Assistance 826,620 Capacity Building 1,840 Staff Training 1,840 Other Capital Expenditure 3,248,520 Research and Development 500 Other 3,248,020 Total Expenditure 8,206,110 Total Financing 8,206,110 Domestic 7,652,110		1,369,490
Buildings and Structures 1,365,000 Capital Transfers 850,690 Public Institutions 24,070 Development Assistance 826,620 Capacity Building 1,840 Staff Training 1,840 Other Capital Expenditure 3,248,520 Research and Development 500 Other 3,248,020 Total Expenditure 8,206,110 Total Financing 8,206,110 Domestic 7,652,110		2,350
Capital Transfers 850,690 Public Institutions 24,070 Development Assistance 826,620 Capacity Building 1,840 Staff Training 1,840 Other Capital Expenditure 3,248,520 Research and Development 500 Other 3,248,020 Total Expenditure 8,206,110 Total Financing 8,206,110 Domestic 7,652,110		2,140
Public Institutions 24,070 Development Assistance 826,620 Capacity Building 1,840 Staff Training 1,840 Other Capital Expenditure 3,248,520 Research and Development 500 Other 3,248,020 Total Expenditure 8,206,110 Total Financing 8,206,110 Domestic 7,652,110		1,365,000
Development Assistance 826,620 Capacity Building 1,840 Staff Training 1,840 Other Capital Expenditure 3,248,520 Research and Development 500 Other 3,248,020 Total Expenditure 8,206,110 Total Financing 8,206,110 Domestic 7,652,110	Capital Transfers	850,690
Capacity Building 1,840 Staff Training 1,840 Other Capital Expenditure 3,248,520 Research and Development 500 Other 3,248,020 Total Expenditure 8,206,110 Total Financing 8,206,110 Domestic 7,652,110	Public Institutions	24,070
Staff Training 1,840 Other Capital Expenditure 3,248,520 Research and Development 500 Other 3,248,020 Total Expenditure 8,206,110 Total Financing 8,206,110 Domestic 7,652,110		826,620
Other Capital Expenditure 3,248,520 Research and Development 500 Other 3,248,020 Total Expenditure 8,206,110 Total Financing 8,206,110 Domestic 7,652,110		1,840
Research and Development 500 Other 3,248,020 Total Expenditure 8,206,110 Total Financing 8,206,110 Domestic 7,652,110		1,840
Other 3,248,020 Total Expenditure 8,206,110 Total Financing 8,206,110 Domestic 7,652,110		3,248,520
Total Expenditure 8,206,110 Total Financing 8,206,110 Domestic 7,652,110		500
Total Financing 8,206,110 Domestic 7,652,110	Other	3,248,020
Domestic 7,652,110	Total Expenditure	8,206,110
	Total Financing	8,206,110
Foreign 554,000	Domestic	7,652,110
	Foreign	554,000

Employment Profile

Category	Approved	Actual
Senior Level	52	43
Tertiary Level	14	18
Secondary Level	363	849
Primary Level	157	150
Other (Casual/Temporary/Contract etc.)	34	-
Total	620	1,060

			Rs '000
#:		ਨੂੰ Category/Object/Item Description	2022
rojec	.	8	Revised
Sub Project	Object Item	Category/Object/Item Description	Estimate
U)	0 1	Recurrent Expenditure	28,960
		Personal Emoluments	14,180
1	1001	Salaries and Wages	7,500
1	1002	Overtime and Holiday Payments	3,680
1	1003	Other Allowances	3,000
		Travelling Expenses	1,465
1	1101	Domestic	1,000
1	1102	Foreign	465
		Supplies	8,040
1	1201	Stationery and Office Requisites	750
1	1202	Fuel	7,200
1	1203	Diets and Uniforms	90
		Maintenance Expenditure	1,240
1	1301	Vehicles	1,000
1	1302	Plant and Machinery	150
1	1303	Buildings and Structures	90
		Services	4,035
1	1401	Transport	2,400
1	1402	Postal and Communication	600
1	1403	Electricity and Water	535
1	1409	Other	500
		Capital Expenditure	3,660
		Rehabilitation and Improvement of	2,785
_	2001	Capital Assets	210
	2001	Buildings and Structures	210 75
	2002 2003	Plant, Machinery and Equipment	2,500
	2003	Vehicles	,
_	100	Acquisition of Capital Assets	875
	2102 2103	Furniture and Office Equipment	500 375
	2103	Plant, Machinery and Equipment	32,620
Total Einensing			
Total Financing Domestic			32,620 32,620
11		mestic Funds	32,620
	D0.	incode i ditto	0 2,02 0

02 - Administration and Establishment Services

		Rs '000
	g Category/Object/Item Description	2022
Sub Project Object Item	Category/Object/Item Description	Revised
Sub Pr Object Item	oanc	Estimate
Su Ol		1 (10 (00
	Recurrent Expenditure Personal Emoluments	1,642,620
1001		199,530
1001	Salaries and Wages	132,000 9,000
1002	Overtime and Holiday Payments Other Allowances	58,530
1003		5,500
1101	Travelling Expenses Domestic	5,000
1101		500
1102	Foreign	
1201	Supplies	32,870 8,000
1201	Stationery and Office Requisites	24,000
1202	Fuel Diets and Uniforms	370
1205	Other	500
1200		
1301	Maintenance Expenditure Vehicles	18,800 15,000
1301		2,500
1302	Plant and Machinery Buildings and Structures	1,300
	Services	124,085
1401		3,550
1402	Transport Postal and Communication	7,300
1403	Electricity and Water	3,000
1404	Rents and Local Taxes	99,000
1409	Other	11,235
037	Security Service & Other	2,000
038	Janitorial Service	1,200
039	Printing of Law Reports	5,000
041	Allowances for Trainees	2,000
084	Paper Printing and Publication	1,035
	Transfers	1,790
1506	Property Loan Interest to Public	1,790
	Servants	
	Other Recurrent Expenditure	140
1701	Losses and Write Off	100
1703	Implementation of the Official	40
	Languages Policy	
001	Sri Lanka Judges Institute	14,840
1503	Public Institutions (Personal	9,840
4500	Emoluments)	F 222
1509	Public Institutions (Other Operational	5,000
002	Expenditure)	200 120
1503	Legal Aid Commission of Sri Lanka Public Institutions (Personal	280,130 245,360
1000	Emoluments)	240,000
1509	Public Institutions (Other Operational	34,770
	Expenditure)	
	- ′	

			Rs '000
ţ		eg Category/Object/Item Description	2022
Sub Project	Object Item	Category/Object/Item Description	Revised Estimate
006	0 1	National Authority for the Protection	49,470
	1503	of Victims of Crimes and Witnesses	35,760
	1505	Public Institutions (Personal Emoluments)	33,760
	1509	Public Institutions (Other Operational	13,710
011		Expenditure) Non Judicial Officer's Training Center	3,965
011	1503	Public Institutions (Personal	3,000
		Emoluments)	
	1509	Public Institutions (Other Operational Expenditure)	965
017		International Arbitration Center	12,100
017	1509	Public Institutions (Other Operational	12,100
		Expenditure)	
019		Office for Reparations	865,600
	1503	Public Institutions (Personal	30,600
	1509	Emoluments) Public Institutions (Other Operational	835,000
	1507	Expenditure)	030,000
026		Professional Fees for the legal service	33,800
	1409	- X - Press Pearl Maritime Disaster Other	33,800
		Capital Expenditure	4,534,755
		Rehabilitation and Improvement of Capital Assets	45,390
	2001	Buildings and Structures	32,640
	2002	Plant, Machinery and Equipment	750
	2003	Vehicles	12,000
	24.02	Acquisition of Capital Assets	2,500
	2102	Furniture and Office Equipment	1,000
	2103	Plant, Machinery and Equipment Capacity Building	1,500 1,190
	2401	Staff Training	1,190
001		Sri Lanka Judges Institute	1,320
	2201	Public Institutions	1,320
002		Legal Aid Commission of Sri Lanka	10,000
	2201	Public Institutions	10,000
006		National Authority for the Protection	7,750
	2201	of Victims of Crimes and Witnesses Public Institutions	7,750
008	2201	Strengthening the process of	26,365
		Administration of Justice	_5,2 52
	2509	Other	26,365
011		Non Judicial Officer's Training Center	5,000
	2201	Public Institutions	5,000
020	2500	Drafting a New Constitution	4,740
022	2509	Other House of Justice	4,740 1,365,000
022	2104	Buildings and Structures	1,365,000
024		Support to Justice Sector in Sri Lanka	520,000
	2509	Other	520,000
		13	500,000
		17	20,000
025		Judicial Reforms and Infrastructure Development	2,545,500
	2509	Other	2,545,500
		Total Expenditure	6,177,375

					Rs '000
#			ode	Category/Object/Item Description	2022
rojec	.		O e		Revised
Sub Project	Object	Item	Finance Code		Estimate
- The Control of the					
Total Financing			6,177,375		
	Domestic		5,677,375		
11		Domestic Funds		5,657,375	
17	Foreign Finance Associated Costs		20,000		
	Foreign			500,000	
13		For	reign (Grants	500,000

03 - Implementation of the Mediation Board Act.

		Rs '000
	Category/Object/Item Description	2022
Sub Project Object Item		Revised
Sub Pr Object Item		Estimate
St. O.	7	100 150
	Recurrent Expenditure Personal Emoluments	423,150 195,680
1001		131,030
1001	Salaries and Wages	960
1002	Overtime and Holiday Payments Other Allowances	63,690
1003		
1101	Travelling Expenses	3,775 3,580
	Domestic	195
1102	Foreign	
1001	Supplies	5,010
1201	Stationery and Office Requisites	3,500
1202	Fuel	1,210
1203	Diets and Uniforms	300
	Maintenance Expenditure	550
1301	Vehicles	250
1302	Plant and Machinery	200
1303	Buildings and Structures	100
	Services	216,660
1401	Transport	540
1402	Postal and Communication	8,000
1403	Electricity and Water	555
1409	Other	207,565
042	Allowance to members of Mediation Board	191,800
043	Training and awareness programs	3,000
044	Clerical Allowance for Chairman of Mediation Board	1,500
045	Allowance for 05 Commissioners	2,410
046	Labour Allowance	1,900
047	Clerical Allowance	1,500
048	Stationary Allowance	705
049	Allowance for Interview Boards	800
050	Printing of Mediation Hand Book	1,000
051	Mediation day expenditure	1,000
052	Sanitory, Security and maintenance services	950
099	Other	1,000
	Transfers	1,400
1506	Property Loan Interest to Public	1,400
	Servants	
	Other Recurrent Expenditure	75
1703	Implementation of the Official	75
	Languages Policy	
	Capital Expenditure	540
	Rehabilitation and Improvement of	265
2002	Capital Assets	40
2002	Plant, Machinery and Equipment	40
2003	Vehicles	225

		Rs '000
#	Category/Object/Item Description	2022
rojec t	O	Revised
Sub Project Object Item	Category/Object/Item Description	Estimate
S		
	Acquisition of Capital Assets	175
2102	2102 Furniture and Office Equipment	
2103	Plant, Machinery and Equipment	75
	Capacity Building	100
2401	Staff Training	100
	423,690	
Total Fina	423,690	
Do	423,690	
11 Doi	423,690	

04 - Administration and Establishment Services (National Integration and Reconciliation Unit)

		Rs '000
Ħ	ਦੂ Category/Object/Item Description	2022
rojec t	9	Revised
Sub Project Object Item	Category/Object/Item Description	Estimate
8 0	Recurrent Expenditure	129,015
	Personal Emoluments	23,650
1001	Salaries and Wages	13,585
1002	Overtime and Holiday Payments	3,430
1003	Other Allowances	6,635
	Travelling Expenses	860
1101	Domestic	710
1102	Foreign	150
	Supplies	5,060
1201	Stationery and Office Requisites	3,000
1202	Fuel	1,765
1203	Diets and Uniforms	295
-	Maintenance Expenditure	1,110
1301	Vehicles	760
1302	Plant and Machinery	250
1303	Buildings and Structures	100
	Services	7,145
1401	Transport	75
1402	Postal and Communication	580
1404	Rents and Local Taxes	5,400
1409	Other	1,090
	Transfers	85
1506	Property Loan Interest to Public Servants	85
005	Office for National Unity and	29,525
	Reconciliation(ONUR)	
1503	Public Institutions (Personal	19,525
1500	Emoluments)	10,000
1509	Public Institutions (Other Operational	10,000
009	Expenditure) Office on Missing Persons	61,580
1503	Public Institutions (Personal	32,370
1303	Emoluments)	32,310
1509	Public Institutions (Other Operational	29,210
	Expenditure)	
	Capital Expenditure	184,210
	Rehabilitation and Improvement of	600
2001	Capital Assets	F00
2001	Buildings and Structures Vehicles	500 100
2102	Acquisition of Capital Assets	440 250
2102	Furniture and Office Equipment	190
2103	Plant, Machinery and Equipment	150
2401	Capacity Building	150
005	Staff Training	
000	Office for National Unity and Reconciliation(ONUR)	132,000
2202	Development Assistance	132,000
-		

	Rs '000
ਦੂ Category/Object/Item Description	2022
Sub Project Category Object Item Description Category Object Item Description Object Object Item Description Object Object	Revised
Sub Pr Object Financ	Estimate
006 Construction of 3000 Rain Water	51,000
Harvesting System in Jaffna District-	
ONUR Project (India)	
2202 Development Assistance	51,000
13	50,000
17	1,000
009 Office on Missing Persons	20
2509 Other	20
Total Expenditure	313,225
Total Financing	313,225
Domestic	263,225
11 Domestic Funds	262,225
17 Foreign Finance Associated Costs	1,000
Foreign	50,000
13 Foreign Grants	50,000

05 - Promotion of National Integration

			Rs '000
ب		ਨੂੰ Category/Object/Item Description	2022
Sub Project		Category/Object/Item Description	Revised
ub P.	Object Item	inan	Estimate
S	0 #	Recurrent Expenditure	100,870
		Personal Emoluments	89,145
	1001	Salaries and Wages	56,995
	1002	Overtime and Holiday Payments	150
	1003	Other Allowances	32,000
		Travelling Expenses	1,275
	1101	Domestic	1,275
		Supplies	9,000
	1201	Stationery and Office Requisites	9,000
		Maintenance Expenditure	125
	1302	Plant and Machinery	125
		Services	675
	1401	Transport	150
	1402	Postal and Communication	150
	1409	Other	375
_		Transfers	650
	1506	Property Loan Interest to Public	650
		Servants	
		Capital Expenditure	51,095
		Acquisition of Capital Assets	500
	2102	Furniture and Office Equipment	500
		Capacity Building	200
	2401	Staff Training	200
002		Implementation of Co-existence Programmes	7,770
	2509	Other	7,770
013		Strengthening Reconciling Focused on Economic Empowerment and Social Infrastructure Development	28,685
	2509	Other	28,685
014		Establishment of District Level Reconciliation Committee	2,330
	2509	Other	2,330
016		Social Cohesion and Reconciliation Project(SCORE) USAID	4,000
	2509	Other	4,000
		13	4,000
019		Rehabilitation Focused Economic Empowerment Project (REEP)	7,610
_	2509	Other	7,610
		Total Expenditure	151,965
Tot	al Fina		151,965
-		mestic	147,965
11		mestic Funds	147,965
10		eign	4,000
13	For	eign Grants	4,000

07 - Former State Ministry - 418-01-02

		Rs '000
#	ਰੋ Category/Object/Item Description	2022
Sub Project Object Item	Category/Object/Item Description	Revised
Sub Pr Object Item	nanc	Estimate
Sr. O. Sr.		204.045
	Recurrent Expenditure Personal Emoluments	361,915
1001		49,860
1001	Salaries and Wages	30,540
1002	Overtime and Holiday Payments	4,285
1003	Other Allowances	15,035
	Travelling Expenses	870
1101	Domestic	600
1102	Foreign	270
	Supplies	22,075
1201	Stationery and Office Requisites	4,000
1202	Fuel	17,610
1203	Diets and Uniforms	465
	Maintenance Expenditure	3,780
1301	Vehicles	1,550
1302	Plant and Machinery	1,900
1303	Buildings and Structures	330
	Services	45,510
1401	Transport	1,375
1402	Postal and Communication	2,500
1403	Electricity and Water	6,250
1404	Rents and Local Taxes	27,000
1408	Lease Rental for Vehicles procured	1,700
1100	Under Operational Leasing	2,7 00
1409	Other	6,685
	Transfers	350
1506	Property Loan Interest to Public	350
	Servants	
001	Bureau of the Commissioner General	239,470
	of Rehabilitation	
1503	Public Institutions (Personal	123,000
	Emoluments)	
1509	Public Institutions (Other Operational	116,470
	Expenditure)	
	Capital Expenditure	745,320
	Capacity Building	200
2401	Staff Training	200
	Other Capital Expenditure	1,500
2507	Research and Development	500
2509	Other	1,000
001	Bureau of the Commissioner General	643,620
	of Rehabilitation	
2202	Development Assistance	643,620
002	Enhancement of Sanitary facilities of	100,000
	detainees in prisons	
2509	Other	100,000
	Total Expenditure	1,107,235
Total Fina		1,107,235
	mestic	1,107,235
11 Doi	mestic Funds	1,107,235

Head 228 - Courts Administration Summary

	Rs '000
Description	2022
1	Revised
	Estimate
Recurrent Expenditure	8,748,450
Personal Emoluments	6,956,385
Salaries and Wages	4,250,070
Overtime and Holiday Payments	25,965
Other Allowances	2,680,350
Travelling Expenses	71,305
Domestic	71,080
Foreign	225
Supplies	332,590
Stationery and Office Requisites	137,500
Fuel	186,770
Diets and Uniforms	8,320
Maintenance Expenditure	76,260
Vehicles	10,100
Plant and Machinery	41,805
Buildings and Structures	24,355
Services	1,060,710
Transport	441,730
Postal and Communication	105,440
Electricity and Water	119,785
Rents and Local Taxes	88,735
Other	305,020
Transfers	250,700
Public Institutions (Personal Emoluments)	113,680
Property Loan Interest to Public Servants	56,555
Public Institutions (Other Operational	80,465
Expenditure) Other Recurrent Expenditure	F00
Losses and Write Off	500
	2 200 150
Capital Expenditure Rehabilitation and Improvement of Capital	2,200,150
Assets	616,680
Buildings and Structures	602,000
Plant, Machinery and Equipment	9,615
Vehicles	5,065
Acquisition of Capital Assets	1,518,867
Furniture and Office Equipment	11,980
Plant, Machinery and Equipment	9,645
Buildings and Structures	1,497,242
Capital Transfers	20,000
Public Institutions	20,000
Capacity Building	20,540
Staff Training	20,540
Other Capital Expenditure	24,063
Infrastructure Development	24,000
Other	63
Total Expenditure	10,948,600
Total Financing	10,948,600
Domestic	10,948,600
-	

Employment Profile

Category	Approved	Actual
Senior Level	766	497
Tertiary Level	525	362
Secondary Level	5,516	4,770
Primary Level	4,632	4,002
Other (Casual/Temporary/Contract etc.)	-	-
Total	11,439	9,631

HEAD - 228 Courts Administration

1 - Operational Activities

01 - Courts Administration

		Rs '000
ode	Category/Object/Item Description	2022
Sub Project Object Item Finance Code		Revised
Sub Pr Object Item Financ		Estimate
SOH	Recurrent Expenditure	8,356,690
	Personal Emoluments	6,593,660
1001	Salaries and Wages	4,101,520
1002	Overtime and Holiday Payments	22,690
1003	Other Allowances	2,469,450
	Travelling Expenses	69,820
1101	Domestic	69,640
1102	Foreign	180
	Supplies	299,860
1201	Stationery and Office Requisites	132,000
1202	Fuel	159,930
1203	Diets and Uniforms	7,930
	Maintenance Expenditure	73,600
1301	Vehicles	9,800
1302	Plant and Machinery	39,810
1303	Buildings and Structures	23,990
	Services	980,510
1401	Transport	403,185
1402	Postal and Communication	96,990
1403	Electricity and Water	113,840
1404	Rents and Local Taxes	69,320
1409	Other	297,175
	Transfers	54,595
1506	Property Loan Interest to Public Servants	54,595
	Other Recurrent Expenditure	500
1701	Losses and Write Off	500
001	Superior Courts Complex Board of	194,145
001	Management	194,140
1503	Public Institutions (Personal	113,680
	Emoluments)	
1509	Public Institutions (Other Operational	80,465
	Expenditure)	
024	Copying Fee	90,000
1003	Other Allowances	90,000
	Capital Expenditure	2,192,370
	Rehabilitation and Improvement of Capital Assets	613,350
2001		600,000
2001	Buildings and Structures Plant, Machinery and Equipment	8,365
2003	Vehicles	4,985
	Acquisition of Capital Assets	19,645
2102	Furniture and Office Equipment	10,000
2102	Plant, Machinery and Equipment	9,645
	Capacity Building	18,070
2401	Staff Training	18,070
004	Capacity Development of Judges	13,500
005	Other Officers	4,570

		Rs '000
t g Cate	egory/Object/Item Description	2022
rojec ce C		Revised
Sub Project Object Item Finance Code		Estimate
37	or Courts Complex Board of	20,000
Manago		
2201 Public I	Institutions	20,000
002 Galle C	Court Complex	100,440
2104 Buildin	gs and Structures	100,440
007 Small S	Scale Development Programme	20,000
2104 Buildin	gs and Structures	20,000
012 Gampo	ola Court Complex	8,982
2104 Buildin	gs and Structures	8,982
013 Ruwan	wella Court Complex	10,000
2104 Buildin	gs and Structures	10,000
015 Mullait	tivu Court Complex	10,000
2104 Buildin	gs and Structures	10,000
	uction of Court Complexes in	60,830
	lhapura, Polonnaruwa, Matale,	
jairna a judges.	and residential facilities for	
	gs and Structures	60,830
	ting courts in Rathnapura and	200,000
Welima		
2104 Buildin	gs and Structures	200,000
-	ion of courts in Kilinochchi,	74,315
	niya, Pugoda and Kantale	
	gs and Structures	74,315
-	nne Magistrate Court Complex	50,000
	gs and Structures	50,000
	bility Facilities for Disabled	9,000
	ructure Development	9,000
	Friendly Environment Facility	15,000
	ructure Development	15,000
	Automation	63
2509 Other		63
	Year Plan for the Improvement Infrastructure Facilities in the	962,675
	1 Sector	
•	gs and Structures	962,675
	al Expenditure	10,549,060
Total Financing		10,549,060
Domestic		10,549,060
11 Domestic Fun	ds	10,549,060

HEAD - 228 Courts Administration

1 - Operational Activities

02 - Labour Tribunals

	Rs '000
Category/Object/Item Description	2022
rojec Ce C	Revised
Category/Object/Item Description Graph Description Graph Description Graph Description	Estimate
Recurrent Expenditure	391,760
Personal Emoluments	267,725
1001 Salaries and Wages	148,550
1002 Overtime and Holiday Payments	3,275
1003 Other Allowances	115,900
Travelling Expenses	1,485
1101 Domestic	1,440
1102 Foreign	45
Supplies	32,730
1201 Stationery and Office Requisites	5,500
1202 Fuel	26,840
1203 Diets and Uniforms	390
Maintenance Expenditure	2,660
1301 Vehicles	300
1302 Plant and Machinery	1,995
1303 Buildings and Structures	365
Services	80,200
1401 Transport	38,545
1402 Postal and Communication	8,450
1403 Electricity and Water	5,945
1404 Rents and Local Taxes	19,415
1409 Other	7,845
Transfers	1,960
1506 Property Loan Interest to Public	1,960
Servants	
001 Copying Fee	5,000
1003 Other Allowances	5,000
Capital Expenditure	7,780
Rehabilitation and Improvement of Capital Assets	3,330
2001 Buildings and Structures	2,000
2002 Plant, Machinery and Equipment	1,250
2003 Vehicles	80
Acquisition of Capital Assets	1,980
2102 Furniture and Office Equipment	1,980
Capacity Building	2,470
2401 Staff Training	2,470
Total Expenditure	399,540
Total Financing	399,540
Domestic	399,540
11 Domestic Funds	399,540

Head 229 - Department of Attorney General Summary

	Rs '000
Description	2022
	Revised
	Estimate
Recurrent Expenditure	1,593,630
Personal Emoluments	978,010
Salaries and Wages	395,200
Overtime and Holiday Payments	19,700
Other Allowances	563,110
Travelling Expenses	22,500
Domestic	22,000
Foreign	500
Supplies	123,725
Stationery and Office Requisites	9,000
Fuel	112,315
Diets and Uniforms	2,410
Maintenance Expenditure	23,990
Vehicles	19,750
Plant and Machinery	2,800
Buildings and Structures	1,440
Services	442,905
Transport	185,000
Postal and Communication	27,000
Electricity and Water	25,000
Rents and Local Taxes	60,000
Other	145,905
Transfers	2,500
Property Loan Interest to Public Servants	2,500
Capital Expenditure	273,810
Rehabilitation and Improvement of Capital Assets	10,540
Buildings and Structures	4,740
Plant, Machinery and Equipment	1,800
Vehicles	4,000
Acquisition of Capital Assets	255,270
Furniture and Office Equipment	52,650
Plant, Machinery and Equipment	76,920
Buildings and Structures	125,700
Capacity Building	8,000
Staff Training	8,000
Total Expenditure	1,867,440
Total Financing	1,867,440
Domestic	1,867,440

Employment Profile

Category	Approved	Actual
Senior Level	523	210
Tertiary Level	15	6
Secondary Level	361	157
Primary Level	407	284
Other (Casual/Temporary/Contract etc.)	-	-
Total	1,306	657

HEAD - 229 Department of Attorney General

1 - Operational Activities

01 - General Administration and Legal Services to the State

	General Tamining Later and Degat Services to the State	Rs '000
# 3	Category/Object/Item Description	2022
rojec	3	Revised
Sub Project Object Item	Category/Object/Item Description	Estimate
8 0 1 1	Recurrent Expenditure	1,593,630
	Personal Emoluments	978,010
1001	Salaries and Wages	395,200
1002	Overtime and Holiday Payments	19,700
1003	Other Allowances	563,110
	Travelling Expenses	22,500
1101	Domestic	22,000
1102	Foreign	500
	Supplies	123,725
1201	Stationery and Office Requisites	9,000
1202	Fuel	112,315
1203	Diets and Uniforms	2,410
	Maintenance Expenditure	23,990
1301	Vehicles	19,750
1302	Plant and Machinery	2,800
1303	Buildings and Structures	1,440
1000	Services	343,000
1401	Transport	185,000
1402	Postal and Communication	27,000
1403		25,000
1404	Electricity and Water Rents and Local Taxes	60,000
1409	Other	46,000
1107	Transfers	2,500
1506		2,500
1500	Property Loan Interest to Public Servants	2,300
003	Cooperation Branch	99,905
1409	Other	99,905
	Capital Expenditure	273,810
	Rehabilitation and Improvement of	10,540
	Capital Assets	
2001	Buildings and Structures	4,740
2002	Plant, Machinery and Equipment	1,800
2003	Vehicles	4,000
	Acquisition of Capital Assets	4,570
2102	Furniture and Office Equipment	2,650
2103	Plant, Machinery and Equipment	1,920
	Capacity Building	8,000
2401	Staff Training	8,000
006	Staff Training	2,000
016	Library books	6,000
001	Construction of New Head Office Building	250,700
2102	Furniture and Office Equipment	50,000
2103	Plant, Machinery and Equipment	75,000
2104	Buildings and Structures	125,700
	Total Expenditure	1,867,440
Total Financing		1,867,440
	estic	1,867,440
11 Dom	estic Funds	1,867,440

Head 230 - Department of Legal Draftsman Summary

	Rs '000
Description	2022
	Revised
	Estimate
Recurrent Expenditure	135,680
Personal Emoluments	101,650
Salaries and Wages	57,795
Overtime and Holiday Payments	1,355
Other Allowances	42,500
Travelling Expenses	50
Domestic	50
Supplies	18,600
Stationery and Office Requisites	1,500
Fuel	17,000
Diets and Uniforms	100
Maintenance Expenditure	2,820
Vehicles	1,985
Plant and Machinery	685
Buildings and Structures	150
Services	11,875
Postal and Communication	2,320
Electricity and Water	4,800
Lease Rental for Vehicles procured	2,300
Under Operational Leasing	2,300
Other	2,455
Transfers	685
Property Loan Interest to Public Servants	685
Capital Expenditure	1,150
Acquisition of Capital Assets	100
Furniture and Office Equipment	100
Capacity Building	1,000
Staff Training	1,000
Other Capital Expenditure	50
Infrastructure Development	50
Total Expenditure	136,830
Total Financing	136,830
Domestic	136,830

Employment Profile

Category	Approved	Actual
Senior Level	42	26
Tertiary Level	28	10
Secondary Level	55	38
Primary Level	24	22
Other (Casual/Temporary/Contract etc.)	-	7
Total	149	103

HEAD - 230 Department of Legal Draftsman

1 - Operational Activities

01 - General Administration and Drafting Legislation

		Rs '000
Ħ	ਰੂੰ Category/Object/Item Description	2022
Sub Project Object Item	Category/Object/Item Description	Revised
Sub Pr Object Item	uau	Estimate
S C S	Recurrent Expenditure	135,680
	Personal Emoluments	101,650
1001	Salaries and Wages	57,795
1002	Overtime and Holiday Payments	1,355
1003	Other Allowances	42,500
-	Travelling Expenses	50
1101	Domestic	50
-	Supplies	18,600
1201	Stationery and Office Requisites	1,500
1202	Fuel	17,000
1203	Diets and Uniforms	100
	Maintenance Expenditure	2,820
1301	Vehicles	1,985
1302	Plant and Machinery	685
1303	Buildings and Structures	150
-	Services	11,875
1402	Postal and Communication	2,320
1403	Electricity and Water	4,800
1408	Lease Rental for Vehicles procured	2,300
	Under Operational Leasing	
1409	Other	2,455
	Transfers	685
1506	Property Loan Interest to Public	685
	Servants	
	Capital Expenditure	1,150
	Acquisition of Capital Assets	100
2102	Furniture and Office Equipment	100
	Capacity Building	1,000
2401	Staff Training	1,000
	Other Capital Expenditure	50
2506	Infrastructure Development	50
	Total Expenditure	136,830
Total Fina	•	136,830
	mestic	136,830
11 Doi	mestic Funds	136,830

Head 231 - Department of Debt Conciliation Board Summary

	Rs '000
Description	2022
	Revised
	Estimate
Recurrent Expenditure	39,900
Personal Emoluments	23,550
Salaries and Wages	7,085
Overtime and Holiday Payments	285
Other Allowances	16,180
Travelling Expenses	190
Domestic	190
Supplies	1,400
Stationery and Office Requisites	500
Fuel	800
Diets and Uniforms	100
Maintenance Expenditure	600
Vehicles	130
Plant and Machinery	470
Services	14,075
Transport	100
Postal and Communication	970
Electricity and Water	1,505
Rents and Local Taxes	10,010
Other	1,490
Transfers	85
Property Loan Interest to Public Servants	85
Capital Expenditure	730
Rehabilitation and Improvement of Capital	225
Assets	223
Vehicles	225
Acquisition of Capital Assets	480
Furniture and Office Equipment	480
Capacity Building	25
Staff Training	25
Total Expenditure	40,630
Total Financing	40,630
Domestic	40,630

Employment Profile

Category	Approved	Actual
Senior Level	2	2
Tertiary Level	-	-
Secondary Level	26	26
Primary Level	6	5
Other (Casual/Temporary/Contract etc.)	-	-
Total	34	33

HEAD - 231 Department of Debt Conciliation Board

1 - Operational Activities

01 - Debt Conciliation Services

		Rs '000
#	ਊ Category/Object/Item Description	2022
Sub Project Object Item	Category/Object/Item Description	Revised
Sub Pr Object Item	inan	Estimate
<u>v</u> O 1		39,900
	Recurrent Expenditure Personal Emoluments	23,550
1001		7,085
1001	Salaries and Wages Overtime and Holiday Payments	285
1002	Other Allowances	16,180
		19,100
1101	Travelling Expenses	190
1101	Domestic	
	Supplies	1,400
1201	Stationery and Office Requisites	500
1202	Fuel	800
1203	Diets and Uniforms	100
	Maintenance Expenditure	600
1301	Vehicles	130
1302	Plant and Machinery	470
	Services	14,075
1401	Transport	100
1402	Postal and Communication	970
1403	Electricity and Water	1,505
1404	Rents and Local Taxes	10,010
1409	Other	1,490
	Transfers	85
1506	Property Loan Interest to Public	85
	Servants	
	Capital Expenditure	730
	Rehabilitation and Improvement of	225
2002	Capital Assets	225
2003	Vehicles	225
	Acquisition of Capital Assets	480
2102	Furniture and Office Equipment	480
	Capacity Building	25
2401	Staff Training	25
	Total Expenditure	40,630
Total Fina	ncing	40,630
	mestic	40,630
11 Do	mestic Funds	40,630

Head 232 - Department of Prisons Summary

Personal Emoluments 4,629,240 Salaries and Wages 2,368,000 Overtime and Holiday Payments 911,240 Other Allowances 1,350,000 Travelling Expenses 189,050 Domestic 188,550 Foreign 500 Supplies 3,416,295 Stationery and Office Requisites 23,000 Fuel 427,915 Diets and Uniforms 2,850,000 Medical Supplies 55,380 Other 60,000 Maintenance Expenditure 113,000 Vehicles 71,760 Plant and Machinery 21,240 Buildings and Structures 20,000 Services 336,660 Transport 1,970 Postal and Communication 21,925 Electricity and Water 299,765 Rents and Local Taxes 6,000 Other 7,000 Transfers 21,645 Property Loan Interest to Public Servants 20,945 Other 7,000 Rehabi		Rs '000
Recurrent Expenditure 8,705,890 Personal Emoluments 4,629,240 Salaries and Wages 2,368,000 Overtime and Holiday Payments 911,240 Other Allowances 1,350,000 Travelling Expenses 189,550 Domestic 189,550 Foreign 500 Supplies 3,416,295 Stationery and Office Requisites 23,000 Fuel 427,915 Dies and Uniforms 2,880,000 Medical Supplies 53,380 Other 60,000 Maintenance Expenditure 113,000 Vehicles 71,760 Plant and Machinery 12,249 Buildings and Structures 20,000 Services 336,660 Transport 1,970 Postal and Communication 21,925 Electricity and Water 299,765 Rents and Local Taxes 6,000 Other 7,000 Transfers 21,445 Property Loan Interest to Public Servants 20,945	Description	2022
Recurrent Expenditure 8,705,890 Personal Emoluments 4,629,240 Salaries and Wages 2,368,000 Overtime and Holiday Payments 911,240 Other Allowances 1,350,000 Travelling Expenses 189,550 Domestic 188,550 Foreign 50 Supplies 3,416,295 Stationery and Office Requisites 23,000 Fuel 427,915 Diets and Uniforms 2,850,000 Medical Supplies 55,380 Other 60,000 Maintenance Expenditure 113,000 Vehicles 71,760 Plant and Machinery 21,240 Buildings and Structures 336,600 Services 336,600 Transport 1,970 Postal and Communication 21,925 Electricity and Water 299,765 Rents and Local Taxes 6,000 Other 7,000 Transfers 21,645 Property Loan Interest to Public Servants 20,945 <tr< td=""><td>•</td><td>Revised</td></tr<>	•	Revised
Personal Emoluments 4,629,240 Salaries and Wages 2,368,000 Overtime and Holiday Payments 911,240 Other Allowances 1,350,000 Travelling Expenses 189,050 Domestic 188,550 Foreign 500 Supplies 3,416,295 Stationery and Office Requisites 23,000 Fuel 427,915 Diets and Uniforms 2,850,000 Medical Supplies 55,388 Other 60,000 Maintenance Expenditure 113,000 Vehicles 71,766 Plant and Machinery 21,240 Buildings and Structures 20,000 Services 336,660 Transport 1,970 Postal and Communication 21,925 Electricity and Water 299,765 Rents and Local Taxes 6,000 Other 7,000 Transfers 21,645 Property Loan Interest to Public Servants 20,945 Other 7,000 Rehabi		Estimate
Personal Emoluments 4,629,240 Salaries and Wages 2,368,000 Overtime and Holiday Payments 911,240 Other Allowances 1,350,000 Travelling Expenses 189,050 Domestic 188,550 Foreign 500 Supplies 3,416,295 Stationery and Office Requisites 23,000 Fuel 427,915 Diets and Uniforms 2,850,000 Medical Supplies 55,388 Other 60,000 Maintenance Expenditure 113,000 Vehicles 71,766 Plant and Machinery 21,240 Buildings and Structures 20,000 Services 336,660 Transport 1,970 Postal and Communication 21,925 Electricity and Water 299,765 Rents and Local Taxes 6,000 Other 7,000 Transfers 21,645 Property Loan Interest to Public Servants 20,945 Other 7,000 Rehabi		
Salaries and Wages 2,368,000 Overtime and Holiday Payments 911,240 Other Allowances 1,350,000 Travelling Expenses 188,550 Domestic 188,550 Foreign 500 Supplies 3,416,295 Stationery and Office Requisites 2,000 Fuel 427,915 Diets and Uniforms 2,850,000 Medical Supplies 55,380 Other 60,000 Maintenance Expenditure 113,000 Vehicles 71,760 Plant and Machinery 21,240 Buildings and Structures 20,000 Services 336,660 Transport 1,970 Postal and Communication 21,925 Electricity and Water 299,765 Rents and Local Taxes 6,000 Other 7,000 Transfers 21,645 Property Loan Interest to Public Servants 20,945 Other 399,710 Rehabilitation and Improvement of Capital Assets 305,855	Recurrent Expenditure	8,705,890
Overtime and Holiday Payments Other Allowances 1,350,000 Travelling Expenses Domestic 188,550 Foreign 500 Supplies 3,416,295 Stationery and Office Requisites 23,000 Fuel 427,915 Diets and Uniforms 2,850,000 Medical Supplies 55,380 Other 60,000 Maintenance Expenditure 113,000 Vehicles 71,760 Plant and Machinery 21,240 Buildings and Structures 20,000 Services 336,660 Transport 1,970 Postal and Communication 21,925 Electricity and Water 299,765 Rents and Local Taxes 6,000 Other 7,000 Transfers 21,645 Property Loan Interest to Public Servants 20,945 Other 700 Capital Expenditure 399,710 Rehabilitation and Improvement of Capital 57,150 Rehabilitation and Improvement of Capital 57,000 Vehicles </td <td>Personal Emoluments</td> <td>4,629,240</td>	Personal Emoluments	4,629,240
Other Allowances 1,350,000 Travelling Expenses 189,550 Domestic 188,550 Foreign 500 Supplies 3,416,295 Stationery and Office Requisites 23,000 Fuel 427,915 Diets and Uniforms 2,850,000 Medical Supplies 55,380 Other 60,000 Maintenance Expenditure 113,000 Vehicles 71,760 Plant and Machinery 21,240 Buildings and Structures 20,000 Services 336,660 Transport 1,970 Postal and Communication 21,925 Electricity and Water 299,765 Rents and Local Taxes 6,000 Other 7,000 Transfers 21,645 Property Loan Interest to Public Servants 20,945 Other 700 Capital Expenditure 399,710 Rehabilitation and Improvement of Capital 47,000 Acquisition of Capital Assets 305,855	Salaries and Wages	2,368,000
Travelling Expenses 189,050	Overtime and Holiday Payments	911,240
Domestic Foreign 500 Supplies 3,416,295 Stationery and Office Requisites 23,000 Fuel 427,915 Diets and Uniforms 2,850,000 Medical Supplies 55,380 Other 60,000 Maintenance Expenditure 113,000 Vehicles 71,760 Plant and Machinery 21,240 Buildings and Structures 20,000 Services 336,660 Transport 1,970 Postal and Communication 21,925 Electricity and Water 299,765 Rents and Local Taxes 6,000 Other 7,000 Transfers 21,645 Property Loan Interest to Public Servants 20,945 Other 399,710 Capital Expenditure 399,710 Rehabilitation and Improvement of Capital 67,150 Rehabilitation and Improvement of Capital 47,000 Acquisition of Capital Assets 305,855 Furniture and Office Equipment 4,252 Plant, Machinery	Other Allowances	1,350,000
Foreign 500 Supplies 3,416,295 Stationery and Office Requisites 23,000 Fuel 427,915 Diets and Uniforms 2,850,000 Medical Supplies 55,380 Other 60,000 Maintenance Expenditure 113,000 Vehicles 71,760 Plant and Machinery 21,240 Buildings and Structures 20,000 Services 336,660 Transport 1,970 Postal and Communication 21,925 Electricity and Water 299,765 Rents and Local Taxes 6,000 Other 7,000 Transfers 21,645 Property Loan Interest to Public Servants 20,945 Other 700 Capital Expenditure 399,710 Rehabilitation and Improvement of Capital 67,150 Assets 47,000 Buildings and Structures 47,000 Plant, Machinery and Equipment 5,700 Vehicles 14,450 A	Travelling Expenses	189,050
Supplies 3,416,295 Stationery and Office Requisites 23,000 Fuel 427,915 Diets and Uniforms 2,850,000 Medical Supplies 55,380 Other 60,000 Maintenance Expenditure 113,000 Vehicles 71,760 Plant and Machinery 21,240 Buildings and Structures 20,000 Services 336,660 Transport 1,970 Postal and Communication 21,925 Electricity and Water 299,765 Rents and Local Taxes 6,000 Other 7,000 Transfers 21,645 Property Loan Interest to Public Servants 20,945 Other 700 Capital Expenditure 399,710 Rehabilitation and Improvement of Capital 67,150 Assets 47,000 Buildings and Structures 47,000 Plant, Machinery and Equipment 5,700 Vehicles 14,450 Acquisition of Capital Assets 30,5,855 <	Domestic	188,550
Stationery and Office Requisites 23,000 Fuel 427,915 Diets and Uniforms 2,850,000 Medical Supplies 55,380 Other 60,000 Maintenance Expenditure 113,000 Vehicles 71,760 Plant and Machinery 21,240 Buildings and Structures 20,000 Services 336,660 Transport 1,970 Postal and Communication 21,925 Electricity and Water 299,765 Rents and Local Taxes 6,000 Other 7,000 Transfers 21,645 Property Loan Interest to Public Servants 20,945 Other 700 Capital Expenditure 399,710 Rehabilitation and Improvement of Capital 67,150 Assets 47,000 Buildings and Structures 47,000 Plant, Machinery and Equipment 5,700 Vehicles 14,450 Acquisition of Capital Assets 5,700 Furniture and Office Equipment 4	Foreign	500
Fuel 427,915 Diets and Uniforms 2,850,000 Medical Supplies 55,380 Other 60,000 Maintenance Expenditure 113,000 Vehicles 71,760 Plant and Machinery 21,240 Buildings and Structures 20,000 Services 336,660 Transport 1,970 Postal and Communication 21,925 Electricity and Water 299,765 Rents and Local Taxes 6,000 Other 7,000 Transfers 21,465 Property Loan Interest to Public Servants 20,945 Other 700 Capital Expenditure 399,710 Rehabilitation and Improvement of Capital 67,150 Rehabilitation and Improvement of Capital 67,150 Assets 47,000 Plant, Machinery and Equipment 5,700 Vehicles 14,450 Acquisition of Capital Assets 305,855 Furniture and Office Equipment 44,250 Buildings and Structures	Supplies	3,416,295
Diets and Uniforms 2,850,000 Medical Supplies 55,380 Other 60,000 Maintenance Expenditure 113,000 Vehicles 71,760 Plant and Machinery 21,240 Buildings and Structures 20,000 Services 336,660 Transport 1,970 Postal and Communication 21,925 Electricity and Water 299,765 Rents and Local Taxes 60,000 Other 7,000 Transfers 21,645 Property Loan Interest to Public Servants 20,945 Other 700 Capital Expenditure 399,710 Rehabilitation and Improvement of Capital 67,150 Assets 47,000 Plant, Machinery and Equipment 5,700 Vehicles 14,450 Acquisition of Capital Assets 51,450 Furniture and Office Equipment 4,250 Buildings and Structures 253,280 Software Devlopment 3,800 Capacity Building 4	Stationery and Office Requisites	23,000
Medical Supplies 55,380 Other 60,000 Maintenance Expenditure 113,000 Vehicles 71,760 Plant and Machinery 21,240 Buildings and Structures 20,000 Services 336,660 Transport 1,970 Postal and Communication 21,925 Electricity and Water 299,765 Rents and Local Taxes 6,000 Other 7,000 Transfers 21,645 Property Loan Interest to Public Servants 20,945 Other 7000 Capital Expenditure 399,710 Rehabilitation and Improvement of Capital 67,150 Rehabilitation and Improvement of Capital 67,150 Rehabilitation and Equipment 5,700 Vehicles 14,450 Acquisition of Capital Assets 305,855 Furniture and Office Equipment 4,250 Abilitation and Equipment 4,250 Buildings and Structures 253,280 Software Development 3,800 <t< td=""><td>Fuel</td><td>427,915</td></t<>	Fuel	427,915
Other 60,000 Maintenance Expenditure 113,000 Vehicles 71,760 Plant and Machinery 21,240 Buildings and Structures 20,000 Services 336,660 Transport 1,970 Postal and Communication 21,925 Electricity and Water 299,765 Rents and Local Taxes 6,000 Other 7,000 Transfers 21,645 Property Loan Interest to Public Servants 20,945 Other 700 Capital Expenditure 399,710 Rehabilitation and Improvement of Capital 67,150 Rehabilitation and Improvement of Capital 67,150 Assets 47,000 Buildings and Structures 47,000 Plant, Machinery and Equipment 44,525 Plant, Machinery and Equipment 42,500 Buildings and Structures 253,280 Software Development 3,800 Capacity Building 4,955 Staff Training 4,955 Other Capital	Diets and Uniforms	2,850,000
Maintenance Expenditure 113,000 Vehicles 71,760 Plant and Machinery 21,240 Buildings and Structures 20,000 Services 336,660 Transport 1,970 Postal and Communication 21,925 Electricity and Water 299,765 Rents and Local Taxes 6,000 Other 7,000 Transfers 21,645 Property Loan Interest to Public Servants 20,945 Other 700 Capital Expenditure 399,710 Rehabilitation and Improvement of Capital 67,150 Assets 47,000 Plant, Machinery and Equipment 5,700 Vehicles 14,450 Acquisition of Capital Assets 305,855 Furniture and Office Equipment 4,250 Plant, Machinery and Equipment 4,250 Buildings and Structures 253,280 Software Development 3,800 Capacity Building 4,955 Staff Training 4,955 Other Capital Expen	Medical Supplies	55,380
Vehicles 71,760 Plant and Machinery 21,240 Buildings and Structures 20,000 Services 336,660 Transport 1,970 Postal and Communication 21,925 Electricity and Water 299,765 Rents and Local Taxes 6,000 Other 7,000 Transfers 21,645 Property Loan Interest to Public Servants 20,945 Other 700 Capital Expenditure 399,710 Rehabilitation and Improvement of Capital 67,150 Assets 47,000 Plant, Machinery and Equipment 5,700 Vehicles 14,450 Acquisition of Capital Assets 305,855 Furniture and Office Equipment 4,250 Buildings and Structures 253,280 Software Development 3,800 Capacity Building 4,955 Staff Training 4,955 Other Capital Expenditure 21,750 Other Capital Expenditure 9,105,600 Total Expenditure </td <td>Other</td> <td>60,000</td>	Other	60,000
Vehicles 71,760 Plant and Machinery 21,240 Buildings and Structures 20,000 Services 336,660 Transport 1,970 Postal and Communication 21,925 Electricity and Water 299,765 Rents and Local Taxes 6,000 Other 7,000 Transfers 21,645 Property Loan Interest to Public Servants 20,945 Other 700 Capital Expenditure 399,710 Rehabilitation and Improvement of Capital 67,150 Assets 67,150 Buildings and Structures 47,000 Plant, Machinery and Equipment 5,700 Vehicles 14,450 Acquisition of Capital Assets 305,855 Furniture and Office Equipment 4,250 Buildings and Structures 253,280 Software Development 3,800 Capacity Building 4,955 Staff Training 4,955 Other Capital Expenditure 21,750 Other Capital Expenditu	Maintenance Expenditure	113,000
Buildings and Structures 30,000 Services 336,660 Transport 1,970 Postal and Communication 21,925 Electricity and Water 299,765 Rents and Local Taxes 6,000 Other 7,000 Transfers 21,645 Property Loan Interest to Public Servants 20,945 Other 700 Capital Expenditure 399,710 Rehabilitation and Improvement of Capital 67,150 Assets 47,000 Plant, Machinery and Equipment 5,700 Vehicles 14,450 Acquisition of Capital Assets 305,855 Furniture and Office Equipment 44,525 Plant, Machinery and Equipment 4,525 Buildings and Structures 253,280 Software Development 3,800 Capacity Building 4,955 Staff Training 4,955 Other Capital Expenditure 21,750 Other Capital Expenditure 9,105,600 Total Expenditure 9,105,600	Vehicles	71,760
Services 336,660 Transport 1,970 Postal and Communication 21,925 Electricity and Water 299,765 Rents and Local Taxes 6,000 Other 7,000 Transfers 21,645 Property Loan Interest to Public Servants 20,945 Other 700 Capital Expenditure 399,710 Rehabilitation and Improvement of Capital 67,150 Assets 47,000 Buildings and Structures 47,000 Plant, Machinery and Equipment 5,700 Vehicles 14,450 Acquisition of Capital Assets 305,855 Furniture and Office Equipment 44,525 Plant, Machinery and Equipment 4,250 Buildings and Structures 253,280 Software Development 3,800 Capacity Building 4,955 Staff Training 4,955 Other Capital Expenditure 21,750 Other Capital Expenditure 9,105,600 Total Expenditure 9,105,600	Plant and Machinery	21,240
Transport 1,970 Postal and Communication 21,925 Electricity and Water 299,765 Rents and Local Taxes 6,000 Other 7,000 Transfers 21,645 Property Loan Interest to Public Servants 20,945 Other 700 Capital Expenditure 399,710 Rehabilitation and Improvement of Capital 67,150 Assets 47,000 Plant, Machinery and Equipment 5,700 Vehicles 14,450 Acquisition of Capital Assets 305,855 Furniture and Office Equipment 44,525 Plant, Machinery and Equipment 4,250 Buildings and Structures 253,280 Software Development 3,800 Capacity Building 4,955 Staff Training 4,955 Other Capital Expenditure 21,750 Other Capital Expenditure 9,105,600 Total Expenditure 9,105,600 Total Financing 9,105,600	Buildings and Structures	20,000
Postal and Communication 21,925 Electricity and Water 299,765 Rents and Local Taxes 6,000 Other 7,000 Transfers 21,645 Property Loan Interest to Public Servants 20,945 Other 700 Capital Expenditure 399,710 Rehabilitation and Improvement of Capital 67,150 Assets 47,000 Plant, Machinery and Equipment 5,700 Vehicles 14,450 Acquisition of Capital Assets 305,855 Furniture and Office Equipment 44,525 Plant, Machinery and Equipment 4,250 Buildings and Structures 253,280 Software Development 3,800 Capacity Building 4,955 Staff Training 4,955 Other 21,750 Other Capital Expenditure 21,750 Other 21,750 Total Expenditure 9,105,600 Total Financing 9,105,600	Services	336,660
Electricity and Water 299,765 Rents and Local Taxes 6,000 Other 7,000 Transfers 21,645 Property Loan Interest to Public Servants 20,945 Other 700 Capital Expenditure 399,710 Rehabilitation and Improvement of Capital Assets Buildings and Structures 47,000 Plant, Machinery and Equipment 5,700 Vehicles 14,450 Acquisition of Capital Assets 305,855 Furniture and Office Equipment 44,525 Plant, Machinery and Equipment 4,250 Buildings and Structures 253,280 Software Development 3,800 Capacity Building 4,955 Staff Training 4,955 Other Capital Expenditure 21,750 Other Capital Expenditure 9,105,600 Total Expenditure 9,105,600 Total Financing 9,105,600	Transport	1,970
Rents and Local Taxes 6,000 Other 7,000 Transfers 21,645 Property Loan Interest to Public Servants 20,945 Other 700 Capital Expenditure 399,710 Rehabilitation and Improvement of Capital 67,150 Assets 47,000 Plant, Machinery and Equipment 5,700 Vehicles 14,450 Acquisition of Capital Assets 305,855 Furniture and Office Equipment 44,525 Plant, Machinery and Equipment 4,250 Buildings and Structures 253,280 Software Development 3,800 Capacity Building 4,955 Staff Training 4,955 Other Capital Expenditure 21,750 Other 21,750 Total Expenditure 9,105,600 Total Financing 9,105,600	Postal and Communication	21,925
Other 7,000 Transfers 21,645 Property Loan Interest to Public Servants 20,945 Other 700 Capital Expenditure 399,710 Rehabilitation and Improvement of Capital 67,150 Assets 47,000 Buildings and Structures 47,000 Plant, Machinery and Equipment 5,700 Vehicles 14,450 Acquisition of Capital Assets 305,855 Furniture and Office Equipment 4,250 Buildings and Structures 253,280 Software Development 3,800 Capacity Building 4,955 Staff Training 4,955 Other Capital Expenditure 21,750 Other 21,750 Total Expenditure 9,105,600 Total Financing 9,105,600	Electricity and Water	299,765
Transfers 21,645 Property Loan Interest to Public Servants 20,945 Other 700 Capital Expenditure 399,710 Rehabilitation and Improvement of Capital 67,150 Assets 47,000 Plant, Machinery and Equipment 5,700 Vehicles 14,450 Acquisition of Capital Assets 305,855 Furniture and Office Equipment 44,525 Plant, Machinery and Equipment 4,250 Buildings and Structures 253,280 Software Development 3,800 Capacity Building 4,955 Staff Training 4,955 Other Capital Expenditure 21,750 Other 21,750 Total Expenditure 9,105,600 Total Financing 9,105,600	Rents and Local Taxes	6,000
Property Loan Interest to Public Servants 20,945 Other 700 Capital Expenditure 399,710 Rehabilitation and Improvement of Capital 67,150 Assets 47,000 Plant, Machinery and Equipment 5,700 Vehicles 14,450 Acquisition of Capital Assets 305,855 Furniture and Office Equipment 44,525 Plant, Machinery and Equipment 4,250 Buildings and Structures 253,280 Software Development 3,800 Capacity Building 4,955 Staff Training 4,955 Other Capital Expenditure 21,750 Other 21,750 Total Expenditure 9,105,600 Total Financing 9,105,600	Other	7,000
Other 700 Capital Expenditure 399,710 Rehabilitation and Improvement of Capital 67,150 Assets 47,000 Plant, Machinery and Equipment 5,700 Vehicles 14,450 Acquisition of Capital Assets 305,855 Furniture and Office Equipment 44,525 Plant, Machinery and Equipment 4,250 Buildings and Structures 253,280 Software Development 3,800 Capacity Building 4,955 Staff Training 4,955 Other Capital Expenditure 21,750 Other 21,750 Total Expenditure 9,105,600 Total Financing 9,105,600	Transfers	21,645
Capital Expenditure 399,710 Rehabilitation and Improvement of Capital 67,150 Assets 47,000 Plant, Machinery and Equipment 5,700 Vehicles 14,450 Acquisition of Capital Assets 305,855 Furniture and Office Equipment 44,525 Plant, Machinery and Equipment 4,250 Buildings and Structures 253,280 Software Development 3,800 Capacity Building 4,955 Staff Training 4,955 Other Capital Expenditure 21,750 Other 21,750 Total Expenditure 9,105,600 Total Financing 9,105,600	Property Loan Interest to Public Servants	20,945
Rehabilitation and Improvement of Capital 67,150 Assets 47,000 Plant, Machinery and Equipment 5,700 Vehicles 14,450 Acquisition of Capital Assets 305,855 Furniture and Office Equipment 44,525 Plant, Machinery and Equipment 4,250 Buildings and Structures 253,280 Software Development 3,800 Capacity Building 4,955 Staff Training 4,955 Other Capital Expenditure 21,750 Other 21,750 Total Expenditure 9,105,600 Total Financing 9,105,600	Other	700
Assets 67,130 Buildings and Structures 47,000 Plant, Machinery and Equipment 5,700 Vehicles 14,450 Acquisition of Capital Assets 305,855 Furniture and Office Equipment 44,525 Plant, Machinery and Equipment 4,250 Buildings and Structures 253,280 Software Development 3,800 Capacity Building 4,955 Staff Training 4,955 Other Capital Expenditure 21,750 Other 21,750 Total Expenditure 9,105,600 Total Financing 9,105,600	Capital Expenditure	399,710
Assets 67,130 Buildings and Structures 47,000 Plant, Machinery and Equipment 5,700 Vehicles 14,450 Acquisition of Capital Assets 305,855 Furniture and Office Equipment 44,525 Plant, Machinery and Equipment 4,250 Buildings and Structures 253,280 Software Development 3,800 Capacity Building 4,955 Staff Training 4,955 Other Capital Expenditure 21,750 Other 21,750 Total Expenditure 9,105,600 Total Financing 9,105,600		CE 150
Plant, Machinery and Equipment 5,700 Vehicles 14,450 Acquisition of Capital Assets 305,855 Furniture and Office Equipment 44,525 Plant, Machinery and Equipment 4,250 Buildings and Structures 253,280 Software Development 3,800 Capacity Building 4,955 Staff Training 4,955 Other Capital Expenditure 21,750 Other 21,750 Total Expenditure 9,105,600 Total Financing 9,105,600		67,130
Vehicles 14,450 Acquisition of Capital Assets 305,855 Furniture and Office Equipment 44,525 Plant, Machinery and Equipment 4,250 Buildings and Structures 253,280 Software Development 3,800 Capacity Building 4,955 Staff Training 4,955 Other Capital Expenditure 21,750 Other 21,750 Total Expenditure 9,105,600 Total Financing 9,105,600	Buildings and Structures	47,000
Acquisition of Capital Assets 305,855 Furniture and Office Equipment 44,525 Plant, Machinery and Equipment 4,250 Buildings and Structures 253,280 Software Development 3,800 Capacity Building 4,955 Staff Training 4,955 Other Capital Expenditure 21,750 Other 21,750 Total Expenditure 9,105,600 Total Financing 9,105,600	Plant, Machinery and Equipment	5,700
Furniture and Office Equipment 44,525 Plant, Machinery and Equipment 4,250 Buildings and Structures 253,280 Software Development 3,800 Capacity Building 4,955 Staff Training 4,955 Other Capital Expenditure 21,750 Other 21,750 Total Expenditure 9,105,600 Total Financing 9,105,600		14,450
Plant, Machinery and Equipment 4,250 Buildings and Structures 253,280 Software Development 3,800 Capacity Building 4,955 Staff Training 4,955 Other Capital Expenditure 21,750 Other 21,750 Total Expenditure 9,105,600 Total Financing 9,105,600		305,855
Buildings and Structures 253,280 Software Development 3,800 Capacity Building 4,955 Staff Training 4,955 Other Capital Expenditure 21,750 Other 21,750 Total Expenditure 9,105,600 Total Financing 9,105,600	* *	44,525
Software Development 3,800 Capacity Building 4,955 Staff Training 4,955 Other Capital Expenditure 21,750 Other 21,750 Total Expenditure 9,105,600 Total Financing 9,105,600		4,250
Capacity Building 4,955 Staff Training 4,955 Other Capital Expenditure 21,750 Other 21,750 Total Expenditure 9,105,600 Total Financing 9,105,600	9	253,280
Staff Training 4,955 Other Capital Expenditure 21,750 Other 21,750 Total Expenditure 9,105,600 Total Financing 9,105,600		3,800
Other Capital Expenditure 21,750 Other 21,750 Total Expenditure 9,105,600 Total Financing 9,105,600		4,955
Other 21,750 Total Expenditure 9,105,600 Total Financing 9,105,600		4,955
Total Expenditure 9,105,600 Total Financing 9,105,600		21,750
Total Financing 9,105,600	Other	21,750
	Total Expenditure	9,105,600
Domestic 9,105,600	Total Financing	9,105,600
	Domestic	9,105,600

Employment Profile

Category	Approved	Actual
Senior Level	143	106
Tertiary Level	32	99
Secondary Level	7,281	5,849
Primary Level	419	309
Other (Casual/Temporary/Contract etc.)	1,000	2
Total	8,875	6,365

HEAD - 232 Department of Prisons

1 - Operational Activities

01 - Administration and Establishment Services

		Rs '000
g	Category/Object/Item Description	2022
Proje ct	nce C	Revised
Sub Project Object Item	Fina	Estimate
	Recurrent Expenditure	8,705,890
	Personal Emoluments	4,629,240
1001	Salaries and Wages	2,368,000
1002	Overtime and Holiday Payments	911,240
1003	Other Allowances	1,350,000
	Travelling Expenses	189,050
1101	Domestic	188,550
1102	Foreign	500
	Supplies	3,416,295
1201	Stationery and Office Requisites	23,000
1202	Fuel	427,915
1203	Diets and Uniforms	2,850,000
001	Diets	2,700,000
002	Uniforms	150,000
1204	Medical Supplies	55,380
1205	Other	60,000
	Maintenance Expenditure	113,000
1301	Vehicles	71,760
1302	Plant and Machinery	21,240
1303	Buildings and Structures	20,000
	Services	336,660
1401	Transport	1,970
1402	Postal and Communication	21,925
1403	Electricity and Water	299,765
1404	Rents and Local Taxes	6,000
1409	Other	7,000
	Transfers	21,645
1506	Property Loan Interest to Public	20,945
4=00	Servants	
1508	Other	700
	Capital Expenditure	399,710
	Rehabilitation and Improvement of Capital Assets	67,150
2001	Buildings and Structures	47,000
2002	Plant, Machinery and Equipment	5,700
2003	Vehicles	14,450
	Acquisition of Capital Assets	105,875
2102	Furniture and Office Equipment	44,525
2103	Plant, Machinery and Equipment	4,250
2104	Buildings and Structures	53,300
2104	Software Development	3,800
	Capacity Building	4,955
2401	Staff Training	4,955
001	Construction of Pallekele Prison	120,000
001	Complex	120,000
2104	Buildings and Structures	120,000
004	Relocation of Prisons in Western	39,980
	Province	
2104	Buildings and Structures	39,980

		Rs '000
#.	ਲੂ Category/Object/Item Description	2022
Sub Project Object Item	Category/Object/Item Description	Revised
Sub Pr Object Item	Finar	Estimate
005	Relocation of Prison in Other Districts	40,000
2104	Buildings and Structures	40,000
008	Rehabilitation of Prisoners	1,750
2509	Other	1,750
011	Establish Farms & Drug User's	20,000
	Rehabilitation Centre at Weeravila	
2509	Other	20,000
	Total Expenditure	9,105,600
Total Fina	ncing	9,105,600
Do	mestic	9,105,600
11 Do	mestic Funds	9,105,600

Head 233 - Department of Government Analyst Summary

	Rs '000
Description	2022
	Revised Estimate
Recurrent Expenditure	496,210
Personal Emoluments	216,655
Salaries and Wages	144,985
Overtime and Holiday Payments	6,670
Other Allowances	65,000
Travelling Expenses	910
Domestic	700
Foreign	210
Supplies	185,795
Stationery and Office Requisites	20,000
Fuel	15,000
Diets and Uniforms	795
Other	150,000
Maintenance Expenditure	17,900
Vehicles	5,755
Plant and Machinery	9,960
Buildings and Structures	2,185
Services	73,025
Transport	1,885
Postal and Communication	7,955
Electricity and Water	39,300
Other	23,885
Transfers	1,925
Property Loan Interest to Public Servants	1,925
Capital Expenditure	181,050
Rehabilitation and Improvement of Capital	3,050
Assets Buildings and Structures	1 205
Vehicles	1,285 1,765
Acquisition of Capital Assets	103,000
Furniture and Office Equipment	3,000
Plant, Machinery and Equipment	100,000
Capacity Building	20,000
Staff Training	20,000
Other Capital Expenditure	55,000
Other	55,000
Total Expenditure	677,260
Total Financing	677,260
Domestic	627,260
Foreign	50,000
	20,000

Employment Profile

Category	Approved	Actual
Senior Level	126	108
Tertiary Level	10	1
Secondary Level	127	95
Primary Level	84	65
Other (Casual/Temporary/Contract etc.)	2	-
Total	349	269

Salaries and Allowances for 2022 are based on actual cadre of 2021

HEAD - 233 Department of Government Analyst 1 - Operational Activities

01 - General Administration and Scientific Services

		Rs '000
t	Category/Object/Item Description	2022
Proje ct	nce	Revised
Sub Project Object Item	Category/Object/Item Description	Estimate
0, 0, 1,	Recurrent Expenditure	496,210
	Personal Emoluments	216,655
1001	Salaries and Wages	144,985
1002	Overtime and Holiday Payments	6,670
1003	Other Allowances	65,000
	Travelling Expenses	910
1101	Domestic	700
1102	Foreign	210
	Supplies	185,795
1201	Stationery and Office Requisites	20,000
1202	Fuel	15,000
1203	Diets and Uniforms	795
1205	Other	150,000
	Maintenance Expenditure	17,900
1301	Vehicles	5,755
1302	Plant and Machinery	9,960
1303	Buildings and Structures	2,185
	Services	64,045
1401	Transport	1,885
1402	Postal and Communication	7,955
1403	Electricity and Water	39,300
1409	Other	14,905
	Transfers	1,925
1506	Property Loan Interest to Public	1,925
	Servants	
003	Payments for external analysis	8,980
1409	Other	8,980
	Capital Expenditure	181,050
	Rehabilitation and Improvement of Capital Assets	3,050
2001	Buildings and Structures	1,285
2003	Vehicles	1,765
	Acquisition of Capital Assets	103,000
2102	Furniture and Office Equipment	3,000
2103	Plant, Machinery and Equipment	100,000
	Capacity Building	20,000
2401	Staff Training	20,000
001	Strengthen capacity building for	55,000
	forensic drug analysis in the criminal	
	justice	
2509	Other	55,000
	13	50,000
	17	5,000
T-1-1 F'	Total Expenditure	677,260
Total Fina	-	677,260
	mestic Funds	627,260 622,260
20		5,000
	reign Finance Associated Costs reign	50,000
	reign Grants	50,000
	Cign Orano	50,000

Head 234 - Registrar of the Supreme Court Summary

	Rs '000
Description	2022
	Revised
	Estimate
Recurrent Expenditure	292,850
Personal Emoluments	259,185
Salaries and Wages	152,075
Overtime and Holiday Payments	10,500
Other Allowances	96,610
Travelling Expenses	5,910
Domestic	5,700
Foreign	210
Supplies	11,060
Stationery and Office Requisites	8,000
Fuel	2,460
Diets and Uniforms	600
Maintenance Expenditure	5,275
Vehicles	1,865
Plant and Machinery	3,410
Services	4,315
Postal and Communication	3,280
Other	1,035
Transfers	2,605
Retirement Benefits	955
Property Loan Interest to Public Servants	1,650
Other Recurrent Expenditure	4,500
Implementation of the Official	
Languages Policy	4,500
Capital Expenditure	2,030
Rehabilitation and Improvement of Capital	350
Assets	
Buildings and Structures	100
Plant, Machinery and Equipment	200
Vehicles	50
Acquisition of Capital Assets	1,100
Furniture and Office Equipment	550
Plant, Machinery and Equipment	550
Capacity Building	580
Staff Training	580
Total Expenditure	294,880
Total Financing	294,880
Domestic	294,880

Employment Profile

Category	Approved	Actual
Senior Level	6	10
Tertiary Level	25	32
Secondary Level	128	139
Primary Level	140	183
Other (Casual/Temporary/Contract etc.)	98	64
Total	397	420

Salaries and Allowances for 2022 are based on actual cadre of 2021

HEAD - 234 Registrar of the Supreme Court

1 - Operational Activities

01 - Administration of the Supreme Court

		Rs '000
Ħ	ਰੂ Category/Object/Item Description	2022
Sub Project Object Item	Category/Object/Item Description	Revised
Sub Pr Object Item	inan	Estimate
8 0 =	Recurrent Expenditure	180,090
	Personal Emoluments	161,985
1001	Salaries and Wages	95,785
1002	Overtime and Holiday Payments	6,000
1003	Other Allowances	60,200
	Travelling Expenses	3,080
1101	Domestic	3,000
1102	Foreign	80
	Supplies	6,810
1201	Stationery and Office Requisites	4,000
1202	Fuel	2,460
1203	Diets and Uniforms	350
	Maintenance Expenditure	2,365
1301	Vehicles	1,865
1302	Plant and Machinery	500
	Services	2,490
1402	Postal and Communication	1,800
1409	Other	690
	Transfers	1,175
1502	Retirement Benefits	325
1506	Property Loan Interest to Public Servants	850
001	Copying Fee	2,185
1003	Other Allowances	2,185
	Capital Expenditure	810
	Rehabilitation and Improvement of Capital Assets	230
2001	Buildings and Structures	100
2002	Plant, Machinery and Equipment	80
2003	Vehicles	50
	Acquisition of Capital Assets	100
2102	Furniture and Office Equipment	50
2103	Plant, Machinery and Equipment	50
	Capacity Building	480
2401	Staff Training	480
	Total Expenditure	180,900
Total Finar	-	180,900
	mestic	180,900
11 Dor	mestic Funds	180,900

HEAD - 234 Registrar of the Supreme Court

1 - Operational Activities

02 - Administration of the Appeal Court

		Rs '000
ಕ	ਰੂ Category/Object/Item Description	2022
roje t	<u>ရ</u>	Revised
Sub Project Object Item	Category/Object/Item Description	Estimate
8 0 =	Recurrent Expenditure	112,760
	Personal Emoluments	95,015
1001	Salaries and Wages	56,290
1002	Overtime and Holiday Payments	4,500
1003	Other Allowances	34,225
	Travelling Expenses	2,830
1101	Domestic	2,700
1102	Foreign	130
	Supplies	4,250
1201	Stationery and Office Requisites	4,000
1203	Diets and Uniforms	250
	Maintenance Expenditure	2,910
1302	Plant and Machinery	2,910
	Services	1,825
1402	Postal and Communication	1,480
1409	Other	345
-	Transfers	1,430
1502	Retirement Benefits	630
1506	Property Loan Interest to Public	800
	Servants	
	Other Recurrent Expenditure	4,500
1703	Implementation of the Official	4,500
	Languages Policy	
	Capital Expenditure	1,220
	Rehabilitation and Improvement of	120
2002	Capital Assets Plant, Machinery and Equipment	120
	Acquisition of Capital Assets	1,000
2102	Furniture and Office Equipment	500
2103	Plant, Machinery and Equipment	500
	Capacity Building	100
2401	Staff Training	100
2101	Total Expenditure	113,980
Total Fina		113,980
	mestic	113,980
	mestic Funds	113,980
	areone I silmo	110,000

Head 235 - Department of Law Commission Summary

	Rs '000
Description	2022
	Revised
	Estimate
Recurrent Expenditure	17,780
Personal Emoluments	11,227
Salaries and Wages	6,895
Overtime and Holiday Payments	300
Other Allowances	4,032
Travelling Expenses	240
Domestic	90
Foreign	150
Supplies	1,955
Stationery and Office Requisites	600
Fuel	1,245
Diets and Uniforms	110
Maintenance Expenditure	1,100
Vehicles	700
Plant and Machinery	300
Buildings and Structures	100
Services	3,048
Postal and Communication	358
Electricity and Water	1,865
Other	825
Transfers	210
Retirement Benefits	10
Property Loan Interest to Public Servants	200
Capital Expenditure	600
Rehabilitation and Improvement of Capital	210
Assets	210
Plant, Machinery and Equipment	10
Vehicles	200
Acquisition of Capital Assets	390
Furniture and Office Equipment	390
Total Expenditure	18,380
Total Financing	18,380
Domestic	18,380

Employment Profile

Category	Approved	Actual
Senior Level	6	3
Tertiary Level	1	1
Secondary Level	15	7
Primary Level	7	6
Other (Casual/Temporary/Contract etc.)	-	-
Total	29	17

Salaries and Allowances for 2022 are based on actual cadre of 2021

HEAD - 235 Department of Law Commission

1 - Operational Activities

01 - General Administration and Research Development

	Rs '000
ਦੂ Category/Object/Item Description	2022
Sub Project Item Description Category Object Item Description Category Categ	Revised
Sub Pr-Object Object Financ	Estimate
Recurrent Expenditure	17,780
Personal Emoluments	11,227
1001 Salaries and Wages	6,895
1002 Overtime and Holiday Payments	300
1003 Other Allowances	4,032
Travelling Expenses	240
1101 Domestic	90
1102 Foreign	150
Supplies	1,955
1201 Stationery and Office Requisites	600
1202 Fuel	1,245
1203 Diets and Uniforms	110
Maintenance Expenditure	1,100
1301 Vehicles	700
1302 Plant and Machinery	300
1303 Buildings and Structures	100
Services	3,048
1402 Postal and Communication	358
1403 Electricity and Water	1,865
1409 Other	825
Transfers	210
1502 Retirement Benefits	10
1506 Property Loan Interest to Public	200
Servants	
Capital Expenditure	600
Rehabilitation and Improvement of Capital Assets	210
2002 Plant, Machinery and Equipment	10
2003 Vehicles	200
Acquisition of Capital Assets	390
2102 Furniture and Office Equipment	390
Total Expenditure	18,380
Total Financing	18,380
Domestic	18,380
11 Domestic Funds	18,380

Head 326 - Department of Community Based Corrections Summary

	Rs '000
Description	2022
•	Revised
	Estimate
D 47	
Recurrent Expenditure	519,850
Personal Emoluments	463,645
Salaries and Wages	308,770
Overtime and Holiday Payments	2,950
Other Allowances	151,925
Travelling Expenses	22,030
Domestic	21,885
Foreign	145
Supplies	6,505
Stationery and Office Requisites	3,000
Fuel	3,000
Diets and Uniforms	5
Other	500
Maintenance Expenditure	4,280
Vehicles	1,765
Plant and Machinery	1,965
Buildings and Structures	550
Services	20,190
Transport	90
Postal and Communication	4,895
Electricity and Water	2,145
Rents and Local Taxes	7,060
Other	6,000
Transfers	3,000
Property Loan Interest to Public Servants	3,000
Other Recurrent Expenditure	200
Implementation of the Official	200
Languages Policy	200
Capital Expenditure	9,790
Rehabilitation and Improvement of Capital	2,640
Assets	
Buildings and Structures	2,060
Plant, Machinery and Equipment	400
Vehicles	180
Acquisition of Capital Assets	4,480
Furniture and Office Equipment	3,980
Plant, Machinery and Equipment	500
Capacity Building	1,830
Staff Training	1,830
Other Capital Expenditure	840
Other	840
Total Expenditure	529,640
Total Financing	529,640
Domestic	529,640

Employment Profile

Category	Approved	Actual
Senior Level	6	2
Tertiary Level	137	118
Secondary Level	618	651
Primary Level	12	6
Other (Casual/Temporary/Contract etc.)	-	6
Total	773	783

Salaries and Allowances for 2022 are based on actual cadre of 2021

HEAD - 326 Department of Community Based Corrections

1 - Operational Activities

01 - Administration and Establishment Services

		Rs '000
Ħ	ਉ Category/Object/Item Description	2022
Sub Project Object Item	Category/Object/Item Description	Revised
Sub Pr Object Item	inan	Estimate
8 0 =	Recurrent Expenditure	519,850
	Personal Emoluments	463,645
1001	Salaries and Wages	308,770
1002	Overtime and Holiday Payments	2,950
1003	Other Allowances	151,925
	Travelling Expenses	22,030
1101	Domestic	21,885
1102	Foreign	145
	Supplies	6,505
1201	Stationery and Office Requisites	3,000
1202	Fuel	3,000
1203	Diets and Uniforms	5
1205	Other	500
	Maintenance Expenditure	4,280
1301	Vehicles	1,765
1302	Plant and Machinery	1,965
1303	Buildings and Structures	550
	Services	20,190
1401	Transport	90
1402	Postal and Communication	4,895
1403	Electricity and Water	2,145
1404	Rents and Local Taxes	7,060
1409	Other	6,000
	Transfers	3,000
1506	Property Loan Interest to Public	3,000
	Servants	
	Other Recurrent Expenditure	200
1703	Implementation of the Official	200
	Languages Policy	0.500
	Capital Expenditure	9,790 2,640
	Rehabilitation and Improvement of Capital Assets	2,040
2001	Buildings and Structures	2,060
2002	Plant, Machinery and Equipment	400
2003	Vehicles	180
	Acquisition of Capital Assets	4,480
2102	Furniture and Office Equipment	3,980
2103	Plant, Machinery and Equipment	500
	Capacity Building	1,830
2401	Staff Training	1,830
001	Correction of substance abused	840
	offenders under the community based	
	correction order	
2509	Other	840
	Total Expenditure	529,640
Total Fina	•	529,640
	mestic	529,640
11 Do	mestic Funds	529,640



REVISED ESTIMATES 2022

Ministry of Health

Key Functions

Formulation, implementation, monitoring and evaluation of policies, programmes and projects, in relation to the subject of Health, and those subjects that come under the purview of Departments, Statutory Institutions and Public Corporations listed in below based on the national policies implemented by the government.

Provision of public services under the purview of the Ministry in an efficient and people friendly manner.

Reforming all systems and procedures using modern management techniques and technology, thus ensuring that the functions of the Ministry are fulfilled while eliminating corruption and waste.

Formulation and implementation of policies required for the maintenance of public health services at a high standard and in a people friendly manner

Formulation and implementation of programmes to improve public health and nutrition Adoption of necessary measures for the control, prevention and cure of epidemic, communicable and non-communicable diseases

Implementation of rules and regulations in relation to international quarantine and sanitation

Providing essential physical and human resources to all hospitals

Introducing new strategies for expanding research opportunities in the field of healthcare

Achieving the Sustainable Development Goals relevant to the health service

Formulating a methodology to regulate private hospitals, medical services and laboratory services within the framework of a national policy, and for the delivery of a systematic service.

Upgrading a hospital in each district to the level of a National Hospital, and expanding facilities of other Regional and Primary Hospitals within the district.

Administration and Personnel Management of Sri Lanka Medical Service and other health services

Expansion of training opportunities required for the enhancement of quality and skills of medical and para-medical services

Implementation of school health services and dental medical services for children

General sanitation and railway services sanitation

Matters relating to healthcare in the estate sector

Matters relating to National Blood Transfusion Services

Implementing programmes for the provision and distribution of Thriposha and nutritious food particularly for lactating mothers

Operation of the 1990 Suwaseriya Ambulance Service in an efficient manner.

Production, import and distribution of drugs with a high standard and in an efficient manner

Manufacture and import of quality drugs

Prevention of market monopolies and control of drug prices to protect consumers

Ensuring that drug imports take place within a transparent procurement process

Taking steps to preserve and improve traditional medicine

Development and regulation of Ayurvedic, Siddha, Unani and Homeopathy systems of medicine

Production of Ayruvedic, Siddha, Unani and Homeopathy medicinal drugs
Import, sale and distribution of raw material and manufactured drugs required for
Ayruvedic, Siddha, Unani and Homeopathy systems of medicine
Establishment and management of hospitals, research and training institutes and
pharmaceutical outlets for the improvement of indigenous systems of medicines

Regulation of export of medicinal plants and manufactured Ayurvedic, Siddha and Unani drugs

such as, Ayruveda, Siddha, Unani

Regulation of Ayurvedic drug manufacturers

Launch of projects in coordination with relevant institutions in relation to promotion of medicinal plant cultivation and improvement of local medicinal drugs

Registration of Ayurvedic product manufacturers, Ayurvedic practitioners and Ayurvedic paramedical personnel

Establishment, operation and promotion of Ayurvedic Hospitals, Ayurvedic Research Institutes, Training Institutes and Pharmacies

Implementing a mechanism in coordination with and regulated by the Tourist Board to prioritize indigenous traditional and ayurvedic treatment methods for administering treatment to tourists

Encouraging research regarding drugs and treatment methods in relation to indigenous medicine

Administration and personnel management of Indigenous Medical Service Matters relating to all other subjects assigned to Institutions that come under the purview of Institutions

Supervision of all Institutions coming under the purview of Ministry

Department

Department of Ayurveda

Statutory Boards / State Owned Enterprises

Sri Jayewardenepura General Hospital
Wijaya Kumaratunga Memorial Hospital
National Authority on Tobacco and Alcohol
National Medicines Regulatory Authority
State Pharmaceutical Corporation
State Pharmaceutical Manufacturing Corporation
1990 Suwaseriya Foundation
Sri Lanka Thriposha Co. Ltd
Sri Lanka Ayurvedic Drugs Corporation

Ministry of Health Summary

Rs '000

	KS 000
Description	2022
·	Revised
	Estimate
Recurrent Expenditure	210,993,000
Personal Emoluments	112,399,545
Salaries and Wages	45,369,250
Overtime and Holiday Payments	33,532,290
Other Allowances	33,498,005
Travelling Expenses	269,580
Domestic	262,080
Foreign	7,500
Supplies	79,727,920
Stationery and Office Requisites	306,085
Fuel	1,137,085
Diets and Uniforms	3,071,050
Medical Supplies	74,491,300
Other	722,400
Maintenance Expenditure	971,140
Vehicles	351,495
Plant and Machinery	311,545
Buildings and Structures	308,100
Services	9,710,215
Transport	39,175
Postal and Communication	758,415
Electricity and Water	3,206,895
Rents and Local Taxes	249,500
Lease Rental for Vehicles procured	
Under Operational Leasing	10,000
Other	5,446,230
Transfers	7,914,600
Welfare Programmes	2,000,000
Retirement Benefits	5,000
Public Institutions (Personal Emoluments)	3,726,000
Subscriptions and Contributions Fee	50,000
Property Loan Interest to Public	30,000
Servants	457,700
Other	61,700
Public Institutions (Other Operational Expenditure)	1,614,200
Capital Expenditure	37,077,000
Rehabilitation and Improvement of	2 052 020
Capital Assets	3,052,920
Buildings and Structures	1,625,100
Plant, Machinery and Equipment	1,328,400
Vehicles	99,420
Acquisition of Capital Assets	19,182,155
Furniture and Office Equipment	244,150
Plant, Machinery and Equipment	8,983,505
Buildings and Structures	9,894,000
Land and Land Improvements	500
Software Development	60,000

	165 000
Description	2022
	Revised
	Estimate
Capital Transfers	283,500
Public Institutions	280,000
Development Assistance	3,500
Capacity Building	655,000
Staff Training	655,000
Other Capital Expenditure	13,903,425
Procurement Preparedness	25,000
Infrastructure Development	215,000
Research and Development	20,000
Other	13,643,425
Total Expenditure	248,070,000
Total Financing	248,070,000
Domestic	217,851,625
Foreign	30,218,375

Ministry of Health Programme Summary

	Rs '000
Description	2022
Head No.	Revised Estimate
111 - Minister of Health	
Operational Activities	118,106,000
Recurrent Expenditure	115,098,000
Capital Expenditure	3,008,000
Development Activities	128,007,000
Recurrent Expenditure	93,970,000
Capital Expenditure	34,037,000
Total Expenditure	246,113,000
Recurrent Expenditure	209,068,000
Capital Expenditure	37,045,000
220 - Department of Ayurveda	
Operational Activities	136,000
Recurrent Expenditure	131,500
Capital Expenditure	4,500
Development Activities	1,821,000
Recurrent Expenditure	1,793,500
Capital Expenditure	27,500
Total Expenditure	1,957,000
Recurrent Expenditure	1,925,000
Capital Expenditure	32,000
Grand Total	248,070,000
Total Recurrent	210,993,000
Total Capital	37,077,000

Head 111 - Minister of Health Summary

Rs '000 2022 Description Revised Estimate Recurrent Expenditure 209,068,000 **Personal Emoluments** 110,870,495 Salaries and Wages 44,416,150 Overtime and Holiday Payments 33,474,990 Other Allowances 32,979,355 **Travelling Expenses** 264,880 Domestic 258,380 Foreign 6,500 Supplies 79,539,970 Stationery and Office Requisites 301,085 Fuel 1,123,585 Diets and Uniforms 3,028,000 Medical Supplies 74,376,300 Other 711,000 Maintenance Expenditure 960,340 Vehicles 346,495 Plant and Machinery 306,245 **Buildings and Structures** 307,600 Services 9,532,915 Transport 36,975 Postal and Communication 736,215 Electricity and Water 3,176,195 Rents and Local Taxes 247,300 Lease Rental for Vehicles procured 10,000 **Under Operational Leasing** Other 5,326,230 Transfers 7,899,400 Welfare Programmes 2,000,000 Retirement Benefits 5,000 Public Institutions (Personal 3,720,000 **Emoluments**) Subscriptions and Contributions Fee 50,000 Property Loan Interest to Public Servants 450,700 Other 60,700 Public Institutions (Other Operational 1,613,000 Expenditure) Capital Expenditure 37,045,000 Rehabilitation and Improvement of Capital 3,033,020 Assets **Buildings and Structures** 1,609,100 Plant, Machinery and Equipment 1,327,000 Vehicles 96,920 **Acquisition of Capital Assets** 19,175,555 Furniture and Office Equipment 240,550 Plant, Machinery and Equipment 8,981,005 **Buildings and Structures** 9,894,000 Software Development 60,000 **Capital Transfers** 283,000 **Public Institutions** 280,000 Development Assistance 3,000 **Capacity Building** 653,000 Staff Training 653,000 **Other Capital Expenditure** 13,900,425 Procurement Preparedness 25,000 Infrastructure Development 215,000 Research and Development 20,000 Other 13,640,425 Total Expenditure 246,113,000 **Total Financing** 246,113,000 Domestic 215,894,625 Foreign 30,218,375

332

Employment Profile

Category	Approved	Actual
Senior Level	17,911	16,336
Tertiary Level	38,516	33,172
Secondary Level	6,981	5,856
Primary Level	32,613	27,430
Other (Casual/Temporary/Contract etc.)	04	9,617
Total	96,025	92,411

Salaries and Allowances for Revised Estimates 2022 are based on actual cadre as at 31.05.2022.

1 - Operational Activities

01 - Minister's Office

		Rs '000
t :	Category/Object/Item Description	2022
rojec	<u>8</u>	Revised
Sub Project Object Item	Category/Object/Item Description	Estimate
0 0 1	Recurrent Expenditure	36,300
	Personal Emoluments	16,200
1001	Salaries and Wages	7,600
1002	Overtime and Holiday Payments	4,000
1003	Other Allowances	4,600
	Travelling Expenses	4,000
1101	Domestic	2,500
1102	Foreign	1,500
	Supplies	10,000
1201	Stationery and Office Requisites	500
1202	Fuel	9,500
	Maintenance Expenditure	3,000
1301	Vehicles	2,500
1302	Plant and Machinery	200
1303	Buildings and Structures	300
	Services	3,100
1401	Transport	600
1402	Postal and Communication	600
1403	Electricity and Water	900
1409	Other	1,000
	Capital Expenditure	4,000
	Rehabilitation and Improvement of	3,000
	Capital Assets	
2001	Buildings and Structures	500
2003	Vehicles	2,500
	Acquisition of Capital Assets	1,000
2102	Furniture and Office Equipment	500
2103	Plant, Machinery and Equipment	500
	Total Expenditure	40,300
Total Finan	<u> </u>	40,300
	nestic	40,300
11 Don	nestic Funds	40,300

1 - Operational Activities

02 - Administration and Establishment Services

		Rs '000
Ħ	ਉ Category/Object/Item Description	2022
Projec :t	O O	Revised
Sub Project Object Item	Category/Object/Item Description	Estimate
<u> </u>	Recurrent Expenditure	7,705,000
	Personal Emoluments	1,746,000
1001	Salaries and Wages	900,000
1002	Overtime and Holiday Payments	350,000
1003	Other Allowances	496,000
	Travelling Expenses	47,000
1101	Domestic	45,000
1102	Foreign	2,000
	Supplies	129,200
1201	Stationery and Office Requisites	25,000
1202	Fuel	100,000
1203	Diets and Uniforms	4,200
1301	Maintenance Expenditure	31,800 25,000
1301	Vehicles	25,000 6,000
1302	Plant and Machinery Buildings and Structures	800
	Services	335,000
1401	Transport	5,000
1402	Postal and Communication	35,000
1403	Electricity and Water	40,000
1404	Rents and Local Taxes	100,000
1408	Lease Rental for Vehicles procured	10,000
	Under Operational Leasing	
1409	Other	145,000
	Transfers	65,000
1502	Retirement Benefits	5,000
1505	Subscriptions and Contributions Fee	50,000
1506	Property Loan Interest to Public	10,000
001	Servants	10 000
001	Grants to Institutions Associations for their contribution towards the	18,000
	Development of the Health Sector	
1508	Other	18,000
002	Grants to Institutions/Associations	14,998
003	Medical Council (Medical Ordinance)	2
	21	2
004		3,000
009	Sri Jayawardanapura General Hospital	2,393,000
1503	Public Institutions (Personal	1,718,000
4500	Emoluments)	(HE 222
1509	Public Institutions (Other Operational Expenditure)	675,000
010	Wijaya Kumarathunga Memorial Hospital	418,500
1503	Public Institutions (Personal	293,500
	Emoluments)	
1509	Public Institutions (Other Operational Expenditure)	125,000

1503			Rs '000
National Authority on Tobacco and Alcohol 1503 Public Institutions (Personal Emoluments) 1509 Public Institutions (Other Operational Emoluments) 1509 Public Institutions (Other Operational Emoluments) 1509 Public Institutions (Other Operational Expenditure) 1503 Public Institutions (Personal Emoluments) 1503 Public Institutions (Personal Emoluments) 1503 Public Institutions (Personal Emoluments) 1504 Public Institutions (Personal Emoluments) 1509 Public Institutions (Other Operational Expenditure) 1509	#	e Category/Object/Item Description	2022
National Authority on Tobacco and Alcohol 1503 Public Institutions (Personal Emoluments) 18,500 Public Institutions (Other Operational Emoluments) 13,000 1509 Public Institutions (Other Operational Expenditure) 13,000 1509 Public Institutions (Personal Emoluments) 1503 Public Institutions (Personal Emoluments) 1503 Public Institutions (Personal Emoluments) 1503 Public Institutions (Personal Emoluments) 1509 Public Institutions (Personal Emoluments) 1509 Public Institutions (Personal Expenditure) 1509 Public Institutions (Other Operational Expenditure) 1509 Public Institutions (Personal Expenditure) 1509 Public Institutions (Personal Expenditure) 1500	Sub Projec Object Item	Einance G	
1503	011	National Authority on Tobacco and	31,500
Emoluments 13,000 13,000 13,000 14,000 14,000 15,000 16,000			
1509	1503	· ·	18,500
Expenditure 1503 Public Institutions (Personal Emoluments) 1509 Public Institutions (Personal Emoluments) 1509 Public Institutions (Other Operational Expenditure 385,425 Rehabilitation and Improvement of Capital Expenditure 385,425 Rehabilitation and Improvement of Capital Assets 25,000 2002 Plant, Machinery and Equipment 5,000 2003 Vehicles 35,000 2102 Furniture and Office Equipment 5,000 2103 Plant, Machinery and Equipment 3,000 2103 Plant, Machinery and Equipment 3,000 2401 Staff Training 500 2505 Procurement Preparedness 25,000 2505 Procurement Preparedness 25,000 2505 Procurement Preparedness 25,000 2505 Procurement Preparedness 25,000 2500 Public Institutions 100,000 2001 Public Institutions 25,000 2500 Public Institutions 25,000 2500	1500	· · · · · · · · · · · · · · · · · · ·	12 000
Hospital *1 390,000	1309		13,000
1503	015		390,000
Emoluments Emoluments		-	
Dif	1503		390,000
Ambulance Services in Sri Lanka 1,300,000 Emoluments 1,300,000 Emoluments 1,300,000 Emoluments 1,300,000 Emoluments 1,300,000 Emoluments 1,300,000 1	016	Emergency Pre Hospital Care	2,100,000
Emoluments Emoluments Emoluments Superational Expenditure Saperational Expenditure Saperational Expenditure Saperational Expenditure Saperational		Ambulance Services in Sri Lanka	
1509	1503	Public Institutions (Personal	1,300,000
Expenditure 385,425		,	
Capital Expenditure 385,425 Rehabilitation and Improvement of Capital Assets 65,000 2001 Buildings and Structures 25,000 2002 Plant, Machinery and Equipment 5,000 2003 Vehicles 35,000 Acquisition of Capital Assets 8,000 2102 Furniture and Office Equipment 5,000 2103 Plant, Machinery and Equipment 3,000 2401 Staff Training 500 2401 Staff Training 500 Other Capital Expenditure 25,000 2505 Procurement Preparedness 25,000 009 Sri Jayawardanapura General Hospital 100,000 2201 Public Institutions 100,000 010 Wijaya Kumarathunga Memorial Hospital 25,000 011 National Authority on Tobacco and Alcohol Prevention 5,000 2201 Public Institutions 5,000 2509 Other 6,925 061 Tobacco and Alcohol Prevention Programmes 150,000 13 6,925	1509		800,000
Rehabilitation and Improvement of Capital Assets 65,000 2001 Buildings and Structures 25,000 2002 Plant, Machinery and Equipment 5,000 2003 Vehicles 35,000 Acquisition of Capital Assets 8,000 2102 Furniture and Office Equipment 5,000 2103 Plant, Machinery and Equipment 3,000 Capacity Building 500 2401 Staff Training 500 Other Capital Expenditure 25,000 2505 Procurement Preparedness 25,000 009 Sri Jayawardanapura General 100,000 Hospital 2201 Public Institutions 100,000 010 Wijaya Kumarathunga Memorial 25,000 011 National Authority on Tobacco and Alcohol 11,925 061 Tobacco and Alcohol Prevention 6,925			385 425
Capital Assets 25,000		• •	·
Plant, Machinery and Equipment 5,000			
2003 Vehicles 35,000	2001	Buildings and Structures	25,000
Acquisition of Capital Assets 8,000	2002	Plant, Machinery and Equipment	5,000
2102 Furniture and Office Equipment 3,000	2003	Vehicles	35,000
2103 Plant, Machinery and Equipment 3,000		Acquisition of Capital Assets	8,000
Capacity Building 500	2102	Furniture and Office Equipment	5,000
2401 Staff Training 500 Other Capital Expenditure 25,000 2505 Procurement Preparedness 25,000 009 Sri Jayawardanapura General Hospital 100,000 2201 Public Institutions 100,000 010 Wijaya Kumarathunga Memorial Hospital 25,000 2201 Public Institutions 25,000 011 National Authority on Tobacco and Alcohol 11,925 Alcohol 5,000 2509 Other 6,925 061 Tobacco and Alcohol Prevention Programmes 6,925 13 6,925 016 Emergency Pre Hospital Care Ambulance Services in Sri Lanka 150,000 2201 Public Institutions 150,000 Total Expenditure 8,090,425 Total Financing 8,090,425 Domestic 8,083,500 11 Domestic Funds 8,083,500 21 Special Law 2 Foreign 6,925	2103	Plant, Machinery and Equipment	3,000
Other Capital Expenditure 25,000		Capacity Building	500
2505 Procurement Preparedness 25,000	2401	Staff Training	500
009 Sri Jayawardanapura General Hospital 100,000 2201 Public Institutions 100,000 010 Wijaya Kumarathunga Memorial Hospital 25,000 2201 Public Institutions 25,000 011 National Authority on Tobacco and Alcohol 11,925 2201 Public Institutions 5,000 2509 Other 6,925 061 Tobacco and Alcohol Prevention Programmes 6,925 13 6,925 016 Emergency Pre Hospital Care Ambulance Services in Sri Lanka 150,000 2201 Public Institutions 150,000 Total Expenditure 8,090,425 Total Financing 8,090,425 Domestic 8,083,500 11 Domestic Funds 8,083,498 21 Special Law 2 Foreign 6,925		Other Capital Expenditure	25,000
Hospital 2201 Public Institutions 100,000	2505		
010 Wijaya Kumarathunga Memorial Hospital 25,000 2201 Public Institutions 25,000 011 National Authority on Tobacco and Alcohol 11,925 2201 Public Institutions 5,000 2509 Other 6,925 061 Tobacco and Alcohol Prevention Programmes 6,925 13 6,925 016 Emergency Pre Hospital Care Ambulance Services in Sri Lanka 150,000 2201 Public Institutions 150,000 Total Expenditure 8,090,425 Total Financing 8,090,425 Total Financing 8,083,500 11 Domestic 8,083,500 21 Special Law 2 Foreign 6,925	009	- · ·	100,000
Hospital 2201 Public Institutions 25,000	2201	Public Institutions	100,000
2201 Public Institutions 25,000 011 National Authority on Tobacco and Alcohol 11,925 2201 Public Institutions 5,000 2509 Other 6,925 061 Tobacco and Alcohol Prevention Programmes 6,925 13 6,925 016 Emergency Pre Hospital Care Ambulance Services in Sri Lanka 150,000 2201 Public Institutions 150,000 Total Expenditure 8,090,425 Total Financing 8,090,425 Total Financing 8,083,500 11 Domestic 8,083,498 21 Special Law 2 Foreign 6,925	010		25,000
011 National Authority on Tobacco and Alcohol 11,925 2201 Public Institutions 5,000 2509 Other 6,925 061 Tobacco and Alcohol Prevention Programmes 6,925 13 6,925 016 Emergency Pre Hospital Care Ambulance Services in Sri Lanka 150,000 2201 Public Institutions 150,000 Total Expenditure 8,090,425 Total Financing 8,090,425 Domestic 8,083,500 11 Domestic Funds 8,083,498 21 Special Law 2 Foreign 6,925	2201	-	25,000
Alcohol 2201 Public Institutions 5,000 2509 Other 6,925 061 Tobacco and Alcohol Prevention Programmes 13 6,925 016 Emergency Pre Hospital Care Ambulance Services in Sri Lanka 2201 Public Institutions 150,000 Total Expenditure 8,090,425			
2509 Other		· · · · · · · · · · · · · · · · · · ·	,
061 Tobacco and Alcohol Prevention	2201	Public Institutions	5,000
Programmes 13 6,925	2509	Other	6,925
13 6,925 016 Emergency Pre Hospital Care Ambulance Services in Sri Lanka 150,000 2201 Public Institutions 150,000 Total Expenditure 8,090,425 Domestic 8,083,500 11 Domestic Funds 8,083,498 21 Special Law 2 Foreign 6,925	061		6,925
Emergency Pre Hospital Care Ambulance Services in Sri Lanka 150,000 2201 Public Institutions 150,000 Total Expenditure 8,090,425 Total Financing 8,090,425 Domestic 8,083,500 11 Domestic Funds 8,083,498 21 Special Law 2 Foreign 6,925			
Ambulance Services in Sri Lanka 2201 Public Institutions 150,000 Total Expenditure 8,090,425 Domestic 8,083,500 11 Domestic Funds 8,083,498 21 Special Law 2 Foreign 6,925			
2201 Public Institutions 150,000 Total Expenditure 8,090,425 Total Financing 8,090,425 Domestic 8,083,500 11 Domestic Funds 8,083,498 21 Special Law 2 Foreign 6,925	016		150,000
Total Expenditure 8,090,425 Total Financing 8,090,425 Domestic 8,083,500 11 Domestic Funds 8,083,498 21 Special Law 2 Foreign 6,925	2201		150,000
Total Financing 8,090,425 Domestic 8,083,500 11 Domestic Funds 8,083,498 21 Special Law 2 Foreign 6,925			
Domestic 8,083,500 11 Domestic Funds 8,083,498 21 Special Law 2 Foreign 6,925	Total Finan	-	8,090,425
11 Domestic Funds 8,083,498 21 Special Law 2 Foreign 6,925		•	8,083,500
Foreign 6,925	11 Don	nestic Funds	8,083,498
	21 Spec	tial Law	2
Foreign Grants 6,925	Fore	eign	6,925
	13 Fore	rign Grants	6,925

^{1.} Rs. 390Mn has been allocated as per the Cabinet Decision No: ⊕⊕ 19/2272/112/011-I and dated 10.09.2019 to meet the operational expenditure including medical supplies (based on the provision to be allocated for the 3rd year of 3 year interim period stipulated in the business plan)

1 - Operational Activities

05 - Hospital Operations

		Rs '000
+	ਰੂ Category/Object/Item Description	2022
rojec t	Ö 8	Revised
Sub Project Object Item	Category/Object/Item Description	Estimate
<u>v</u> O ±		106,883,000
	Recurrent Expenditure Personal Emoluments	91,991,000
1001	Salaries and Wages	38,700,000
1002	Overtime and Holiday Payments	30,574,000
1003	Other Allowances	22,717,000
	Travelling Expenses	160,000
1101	Domestic	160,000
	Supplies	4,830,000
1201	Stationery and Office Requisites	250,000
1202	Fuel	880,000
1203	Diets and Uniforms	3,000,000
1205	Other	700,000
	Maintenance Expenditure	850,000
1301	Vehicles	270,000
1302	Plant and Machinery *1	280,000
1303	Buildings and Structures	300,000
	Services	8,640,000
1401	Transport	20,000
1402	Postal and Communication	550,000
1403	Electricity and Water	3,000,000
1404	Rents and Local Taxes	70,000
1409	Other	5,000,000
	Transfers	412,000
1506	Property Loan Interest to Public	400,000
	Servants	
1508	Other	12,000
	Capital Expenditure	2,602,500
	Rehabilitation and Improvement of	2,102,500
	Capital Assets	
2001	Buildings and Structures	750,000
2002	Plant, Machinery and Equipment	1,312,500
2003	Vehicles	40,000
	Acquisition of Capital Assets	500,000
2102	Furniture and Office Equipment	100,000
2103	Plant, Machinery and Equipment	200,000
2104	Buildings and Structures *2	200,000
	Total Expenditure	109,485,500
Total Finar	<u> </u>	109,485,500
	mestic	109,485,500
11 Dor	mestic Funds	109,485,500

^{1.} Provision has been made under this vote for clinical waste management.

^{2.} Provision is made to carry out the activities under the ongoing projects. The treasury approval needs to be obtained for new constructions

1 - Operational Activities

11 - Former State Ministry - 416-1-01

		Rs '000
t ct	Category/Object/Item Description	2022
rojec t		Revised
Sub Project Object Item		Estimate
S O H	Recurrent Expenditure	10,475
	Personal Emoluments	6,005
1001	Salaries and Wages	3,350
1002	Overtime and Holiday Payments	1,230
1003	Other Allowances	1,425
	Travelling Expenses	1,000
1101	Domestic	1,000
	Supplies	2,225
1201	Stationery and Office Requisites	100
1202	Fuel	2,125
-	Maintenance Expenditure	790
1301	Vehicles	745
1302	Plant and Machinery	45
	Services	455
1402	Postal and Communication	215
1409	Other	240
	Capital Expenditure	325
	Rehabilitation and Improvement of	320
2003	Capital Assets Vehicles	320
		5
2103	Acquisition of Capital Assets	5
2103	Plant, Machinery and Equipment	
T . 1 T'	Total Expenditure	10,800
Total Financ		10,800
Dom	estic estic Funds	10,800 10,800
11 Dome	estic Funds	10,800

1 - Operational Activities

21 - Former State Ministry - 416-1-02

		Rs '000
+	ਉ Category/Object/Item Description	2022
rojec t	S .	Revised
Sub Project Object Item	Category/Object/Item Description	Estimate
<u>₩</u> 0 ±	Recurrent Expenditure	355,700
	Personal Emoluments	203,400
1001	Salaries and Wages	140,000
1002	Overtime and Holiday Payments	5,000
1003	Other Allowances	58,400
	Travelling Expenses	3,500
1101	Domestic	3,000
1102	Foreign	500
	Supplies	7,600
1201		2,000
1201	Stationery and Office Requisites Fuel	5,400
1202	Diets and Uniforms	200
1203		
1301	Maintenance Expenditure	3,000 2,000
1301	Vehicles	•
1302	Plant and Machinery	1,000
1.401	Services	8,900
1401	Transport	2,900
1402	Postal and Communication	2,000
1403	Electricity and Water	2,000
1409	Other	2,000
4507	Transfers	500
1506	Property Loan Interest to Public	500
001	Servants	76 200
	Grants to the Provincial Hospitals	76,300
1204	Medical Supplies	76,300
1400	Homeopathy Hospital	22,000
1409	Other	22,000
004	Homeopathy Council	30,500
1508	Other	30,500
	Capital Expenditure	9,500
	Rehabilitation and Improvement of Capital Assets	4,000
2002	Plant, Machinery and Equipment	1,000
2003	Vehicles	3,000
	Acquisition of Capital Assets	1,000
2102	Furniture and Office Equipment	500
2102		500
2103	Plant, Machinery and Equipment Capacity Building	500
2401	- · ·	500
004	Staff Training Homeopathy Council	
	Homeopathy Council	1,000
2509	Other Samuel above Sales	1,000
005	Sanrakshana Saba	3,000
2202	Development Assistance	3,000 365,200
Total Expenditure		
Total Financing Domestic		
	mestic Funds	365,200 365,200
11 DO	mesue l'unus	303,200

1 - Operational Activities

22 - Former State Ministry - 423-1-01

	Rs '000
ਦੂ Category/Object/Item Description	2022
ce C	Revised
Category/Object/Item Description Figure Code Gode G	Estimate
Recurrent Expenditure	11,120
Personal Emoluments	6,900
1001 Salaries and Wages	3,075
1002 Overtime and Holiday Payments	2,625
1003 Other Allowances	1,200
Travelling Expenses	500
1101 Domestic	500
Supplies	2,225
1201 Stationery and Office Requisites	375
1202 Fuel	1,850
Maintenance Expenditure	350
1301 Vehicles	350
Services	1,145
1401 Transport	325
1402 Postal and Communication	300
1403 Electricity and Water	280
1409 Other	240
Capital Expenditure	150
Rehabilitation and Improvement of	100
Capital Assets	
2001 Buildings and Structures	100
Acquisition of Capital Assets	50
2102 Furniture and Office Equipment	50
Total Expenditure	11,270
Total Financing	11,270
Domestic	11,270
11 Domestic Funds	11,270

1 - Operational Activities

23 - Former State Ministry - 441-1-01

		Rs '000
t :	Category/Object/Item Description	2022
roje	<u>, </u>	Revised
Sub Project Object Item	Category/Object/Item Description	Estimate
S O H	Recurrent Expenditure	7,405
	Personal Emoluments	4,490
1001	Salaries and Wages	2,125
1002	Overtime and Holiday Payments	1,135
1003	Other Allowances	1,230
	Travelling Expenses	680
1101	Domestic	680
	Supplies	1,470
1201	Stationery and Office Requisites	110
1202	Fuel	1,360
	Maintenance Expenditure	500
1301	Vehicles	500
	Services	265
1401	Transport	50
1402	Postal and Communication	150
1403	Electricity and Water	15
1409	Other	50
	Capital Expenditure	700
	Rehabilitation and Improvement of	700
	Capital Assets	
2003	Vehicles	700
Total Expenditure		8,105
Total Financing Domestic		8,105
-		8,105
11 Dom	nestic Funds	8,105

1 - Operational Activities

24 - Former State Ministry - 441-1-02

		Rs '000
#	ਲੂੰ Category/Object/Item Description	2022
rojec t	9 8	Revised
Sub Project Object Item	Category/Object/Item Description	Estimate
<u>v</u> O ==	Recurrent Expenditure	89,000
	Personal Emoluments	38,000
1001	Salaries and Wages	25,000
1002	Overtime and Holiday Payments	2,000
1003	Other Allowances	11,000
	Travelling Expenses	1,500
1101	Domestic	1,000
1102	Foreign	500
	Supplies	3,600
1201	Stationery and Office Requisites	1,500
1202	Fuel	2,000
1203	Diets and Uniforms	100
	Maintenance Expenditure	3,000
1301	Vehicles	2,000
1302	Plant and Machinery	500
1303	Buildings and Structures	500
	Services	42,700
1401	Transport	4,300
1402	Postal and Communication	1,200
1403	Electricity and Water	2,000
1404	Rents and Local Taxes	31,000
1409	Other	4,200
	Transfers	200
1506	Property Loan Interest to Public	200
	Servants	
	Capital Expenditure	5,400
	Rehabilitation and Improvement of	3,400
2001	Capital Assets	1,000
2001	Buildings and Structures Plant, Machinery and Equipment	1,000
2002	Vehicles	1,400
	Acquisition of Capital Assets	1,500
2102	Furniture and Office Equipment	500
2102		1,000
	Plant, Machinery and Equipment	500
2401	Capacity Building Staff Training	500
2401	Total Expenditure	94,400
Total Finar	-	94,400
	mestic	94,400
	mestic Funds	94,400
- 1001	neone i unuo	, 1,100

2 - Development Activities

13 - Hospital Development Projects

		Rs '000
t	ဗွီ Category/Object/Item Description	2022
Sub Project Object	eg Category/Object/Item Description	Revised
Sub Pr Object	Finan	Estimate
	Capital Expenditure	31,097,000
003	Primary HealthCare Systems	700,000
	Strengthening Project (PSSP) -	
2001	(GOSL_WB) Buildings and Structures	50,000
2001	12	50,000
2102	Furniture and Office Equipment	100,000
	12	100,000
2103	Plant, Machinery and Equipment	250,000
	12	250,000
2104	Buildings and Structures	50,000
	12	50,000
2106	Software Development	10,000
	12	10,000
2401	Staff Training	5,000
2504	12	5,000
2506	Infrastructure Development	10,000
2507	12	10,000
2507	Research and Development	10,000 10,000
2509	Other	215,000
	38 Component I	114,000
v	12	114,000
0	39 Component II	101,000
	12	101,000
010	Blood Bank Equipments - Non	50,000
2102	Consumable	F0.000
2103	Plant, Machinery and Equipment	50,000
011	Bio Medical Equipments	1,420,000
2103	Plant, Machinery and Equipment	1,420,000
012	Improvement of ETU - Facilities under Line Ministry Hospitals	250,000
2104	Buildings and Structures	250,000
013		400,000
2103	Lab Apparatus Plant, Machinery and Equipment	400,000
025	Development of Ambulatory Care	12,000
020	Centre (OPD)of NHSL (GOSL- China)	12,000
2104	Buildings and Structures	12,000
	13	10,000
	17	2,000
033	Millennium Ward Complex at TH Kalubowila	30,000
2104	Buildings and Structures	30,000
034	Construction of Cardiology Unit,	50,000
	Catheter Lab, Laboratory Complex	
	and Ward Complex at T H Batticaloa	
2104	Buildings and Structures	50,000
038	Construction of Staff Quarters for	36,000
	Medical Officers, Nurses & Others in	
	Identified Hospitals	
2104	Buildings and Structures	36,000
	<u> </u>	

		Rs '000
ject	ত্ত্ব Category/Object/Item Description	2022
Sub Project Object Item	Category/Object/Item Description	Revised Estimate
049	New Medical Ward Complex at DGH	70,000
019	Chilaw	7 0,000
2104	Buildings and Structures	70,000
057	Development of Karapitiya Hospital	50,000
2104	Buildings and Structures	50,000
061	Development of District Hospital Kalutara as a Specialized Maternal and Children's Hospital(GOSL- Netherland)	516,000
2104	Buildings and Structures	516,000
	12	500,000
062	17 Construction of Minister Puilding	16,000
2104	Construction of Ministry Building Buildings and Structures	65,000 65,000
068	Helmut Khol Maternity Hospital	1,100,000
	Karapitiya, Galle (GOSL-Germany- kfw)	, ,
2103	Plant, Machinery and Equipment	1,100,000
	13 17	1,000,000
082	Provision of High Quality	100,000 50,000
002	Radiotherapy for Cancer Patients in	30,000
2101	Sri Lanka with High Energy Radiation	5 0,000
$\frac{2104}{112}$	Buildings and Structures	50,000
112	Construction of Cancer Hospitals at Karapitiya, Kandy, Tellipallai	100,000
2104	Buildings and Structures	100,000
117	Construction of Three Storied Building Consist of X-Ray unit, OPD, Accident & Emergency Unit and Blood Bank at BH - Pimbura	30,000
2104	Buildings and Structures	30,000
118	Matara District Maternal and Newborn Health care Strengthening Project (GOSL-KOICA)	44,000
2104	Buildings and Structures	44,000
	13 17	40,000 4,000
122	Upgrading Health Facilities of	1,701,000
	Selected Hospitals (EXIM Bank of China)	, ,
2104	Buildings and Structures	1,701,000
	12 17	1,695,000 6,000
128	Establishment of Specialized Pediatric	100,000
120	Care complexes in Karapitiya, Ampara and Jaffna Hospitals	,
2104	Buildings and Structures	100,000
130	Establishment of an Oral Health Center in Karapitiya Teaching Hospital	40,000
2104	Buildings and Structures	40,000
131	Establishment of Bone Marrow Transplant Unit at Kandy General Hospital	210,000
2104	Buildings and Structures	210,000
133	Construction of Heart Centre at Lady Ridgeway Hospital	75,000
2104	Buildings and Structures	75,000

		Rs '000
t	ਦੂ Category/Object/Item Description	2022
rojec	O eg	Revised
Sub Project Object Item	Category/Object/Item Description	Estimate
137	Establishment of Highly Specialized	90,000
	Centers in Colombo, Kandy &	
	Anuradhapura to manage serve Obstetric Complications and Medical	
	Diseases Complicating Pregnancies	
2104	Buildings and Structures	90,000
141	Construction of Building for National	5,000
	STD/AIDS Control Programme	
2104	Buildings and Structures	5,000
145	A Neonatal and Obstetrics Reference	300,000
	Center for the De Zoysa Maternity Hospital (UK_Sampath Bank)	
2104	Buildings and Structures	300,000
	17	50,000
	18	250,000
147	Health System Enhancement Project - ADB	2,800,000
2001	Buildings and Structures	590,000
2001	12	450,000
	13	120,000
	17	20,000
2103	Plant, Machinery and Equipment	585,000
	12 13	380,000 105,000
	17	100,000
2104	Buildings and Structures	890,000
	12	680,000
	13	180,000
2509	17 Other	30,000 735,000
2507	12	490,000
	13	195,000
	17	50,000
152	Establish Reproductive Treatment	25,000
2001	Centre at the Castle Street Hospital	25,000
154	Buildings and Structures	100,000
2001	Buildings and Structures	100,000
156	Expand the Beruwala Base Hospital	25,000
2001	Buildings and Structures	25,000
160	Health and Medical Service	300,000
	Improvement Project (GOSL - JICA)	
2104	Buildings and Structures	300,000
	12 17	250,000 50,000
162	Development of Hospitals in	1,328,000
	Northern Province (DRIVE)	
2104	(GOSL_Netherlands)	1 229 000
2104	Buildings and Structures	1,328,000 1,325,000
	17	3,000
166	Construction of Surgical Wards and	50,000
	Operation Theatre Complex - DGH	
2104	Monaragala Buildings and Structures	50,000
167	Buildings and Structures	375,000
10,	Building at the PGH Badulla	070,000
2104	Buildings and Structures	375,000
-		

	Rs '000
Category/Object/Item Description	2022
t tojec	Revised
Category/Object/Item Description Finance Code Finance Code Finance Code Finance Code Finance Code Finance Code	Estimate
168 Sri Lanka COVID 19 Emergency	9,300,000
Response and Health Systems	
Preparedness Project - (WB - GOSL) *1	0.000.000
2509 Other 12	9,300,000
	9,300,000 35,000
172 Establishment of Cardiology Unit with Cath Lab at DGH Ampara	33,000
2104 Buildings and Structures	35,000
173 Development of Teaching Hospital,	75,000
Ratnapura	
2104 Buildings and Structures	75,000
176 Capacity building of Biomedical	65,000
Engineering Service in Sri Lanka	
(KOICA) 2104 Buildings and Structures	65,000
13	60,000
17	5,000
177 Responsive COVID-19 Vaccines for	3,950,000
Recovery (RECOVER) (APVAX) -	
ADB	1 (00 000
2103 Plant, Machinery and Equipment 12	1,600,000 1,400,000
17	200,000
2104 Buildings and Structures	1,500,000
12	1,300,000
17	200,000
2509 Other	850,000
12	750,000
17	100,000
178 Health System Enhancement Project -	4,750,000
Additional Financing (ADB)	2.255.000
2103 Plant, Machinery and Equipment	3,355,000
12 13	3,105,000 45,000
17	205,000
2104 Buildings and Structures	850,000
12	775,000
17	75,000
2401 Staff Training	25,000
13	20,000
17	5,000
2509 Other	520,000
12 13	230,000 250,000
17	40,000
179 Maintain People Centered Healthcare	425,000
Service Service	120,000
2509 Other	425,000
Total Expenditure	31,097,000
Total Financing	31,097,000
Domestic	5,742,000
11 Domestic Funds	4,231,000
17 Foreign Finance Associated Costs	1,261,000
Foreign Financing Related Domestic Co-	250,000
Financing Foreign	25 255 000
Foreign 12 Foreign Loans	25,355,000 23,330,000
Foreign LoansForeign Grants	2,025,000

 $^{{\}bf 1.}\ Provision\ for\ Additional\ financing\ and\ procurement\ of\ Medical\ Supplies\ is\ also\ included$

2 - Development Activities

14 - Health Promotion and Disease Prevention

		Rs '000
#	ਰੋ Category/Object/Item Description	2022
Sub Project Object Item	Category/Object/Item Description	Revised
Sub Pr Object Item	inan	Estimate
S O II	Recurrent Expenditure	1,719,400
	Personal Emoluments	1,547,500
1001	Salaries and Wages	600,000
1002	Overtime and Holiday Payments	340,000
1003	Other Allowances	607,500
	Travelling Expenses	15,000
1101	Domestic	15,000
	Supplies	41,850
1201	Stationery and Office Requisites	5,000
1202	Fuel	23,850
1203	Diets and Uniforms	5,000
1205	Other	8,000
	Maintenance Expenditure	22,000
1301	Vehicles	15,000
1302	Plant and Machinery	6,000
1303	Buildings and Structures	1,000
	Services	87,050
1401	Transport	300
1402	Postal and Communication	15,050
1403	Electricity and Water	33,000
1404	Rents and Local Taxes	1,700
1409	Other	37,000
1506	Transfers	6,000 6,000
1300	Property Loan Interest to Public Servants	0,000
	Capital Expenditure	438,950
	Rehabilitation and Improvement of	10,000
	Capital Assets	
2001	Buildings and Structures	5,000
2002	Plant, Machinery and Equipment	1,000
2003	Vehicles	4,000
21.02	Acquisition of Capital Assets	4,000
2102	Furniture and Office Equipment	3,000
2103	Plant, Machinery and Equipment	1,000
2401	Capacity Building	500 500
	Staff Training Other Capital Expenditure	19,200
2509	Other Capital Expenditure Other	19,200
250)	Other	8,000
	13	11,200
013	Health Education Bureau	20,000
2509	Other	20,000
015	School Health Programme	5,000
2509	Other	5,000
019	Childrens' Action Plan	5,000
2509	Other	5,000
020	Disaster Preparedness & Response	5,000
	Programme	
2509	Other	5,000
	J	5,030

National Cancer Control Centre 10,000				Rs '000
National Cancer Control Centre	+	-	Category/Object/Item Description	2022
National Cancer Control Centre	rojec			Revised
National Cancer Control Centre	ıb P:	bjed em		Estimate
2509 Other			,	10 000
Oral Health Promotion & Flurosis 2,000	021	2509		•
Prevention 2,000	023			
025 Programme for Strengtheninng Primary Level Health Care 25,000 2506 Infrastructure Development 25,000 027 Youth, Elderly, Disable & Displaced Person 5,000 2509 Other 8,000 2509 Other 8,000 2509 Other 35,250 31 Work Plan Activities-UNICEF 35,250 2509 Other 35,250 32 Work Plan Activities-WHO 100,000 2509 Other 100,000 2509 Other 70,000 2509 Other 70,000 35 Prevention of Non Communicable Diseases 40,000 2509 Other 40,000 2509 Other 40,000 2509 Other 40,000 2509 Other 30,000 005 Prevention and Control of Diseases 40,000 2509 Other 30,000 007 Leptospirosis Controlling 2,000 008 Anti-Amalaria Campaign	0_0			_,000
025 Programme for Strengtheninng Primary Level Health Care 25,000 2506 Infrastructure Development 25,000 027 Youth, Elderly, Disable & Displaced Person 5,000 2509 Other 8,000 2509 Other 8,000 2509 Other 35,250 31 Work Plan Activities-UNICEF 35,250 2509 Other 35,250 32 Work Plan Activities-WHO 100,000 2509 Other 100,000 2509 Other 70,000 2509 Other 70,000 35 Prevention of Non Communicable Diseases 40,000 2509 Other 40,000 2509 Other 40,000 2509 Other 40,000 2509 Other 30,000 005 Prevention and Control of Diseases 40,000 2509 Other 30,000 007 Leptospirosis Controlling 2,000 008 Anti-Amalaria Campaign				
Primary Level Health Care 25,000 1nfrastructure Development 25,000 25,000 Person 25,000		2509		
2506	025			25,000
		2506	•	25,000
Person Other	027	2000		
Note	027			3,000
2509 Other 13		2509	Other	5,000
13	030		Work Plan Activities- UNFPA	8,000
031 Work Plan Activities-UNICEF 35,250 2509 Other 35,250 032 Work Plan Activities-WHO 100,000 2509 Other 100,000 035 Prevention of Non Communicable Diseases 70,000 2509 Other 70,000 036 Prevention and Control of Diseases 40,000 2509 Other 40,000 005 Anti-Leprosy Campaign 11,000 006 Anti-Inlariasis Campaign 2,000 007 Leptospirosis Controlling 2,000 008 Anti-Malaria Campaign 25,000 037 Strengthen the Non Communicable Disease Surveillance 3,000 042 Multi Intervention Strategy to Improve Hypertension Prevention and Management 20,000 042 Multi Intervention Strategy to Improve Hypertension Prevention and Management 20,000 043 Capacity Enhancement of Elderly Service Management in the Community (JICA) 20,000 2509 Other 52,000 13 2,000 17 2,000		2509	Other	8,000
2509 Other 35,250 13		1	3	8,000
13 35,250	031			
032 Work Plan Activities-WHO 100,000 2509 Other 100,000 035 Prevention of Non Communicable Diseases 70,000 2509 Other 70,000 036 Prevention and Control of Diseases 40,000 2509 Other 40,000 005 Anti-Leprosy Campaign 11,000 006 Anti-flariasis Campaign 2,000 007 Leptospirosis Controlling 2,000 008 Anti-Malaria Campaign 25,000 037 Strengthen the Non Communicable Disease Surveillance 3,000 2509 Other 3,000 042 Multi Intervention Strategy to Improve Hypertension Prevention and Management 20,000 043 Capacity Enhancement of Elderly Service Management in the Community (JICA) 52,000 2509 Other 52,000 13 2,000 17 Total Expenditure 2,158,350 Total Financing 2,158,350 Total Financies 1,933,900 17 Foreign Finance Associated Costs<				
2509 Other		1		
13	032	2500		
Prevention of Non Communicable Diseases 2509 Other 70,000 Other 70,000 Other 40,000 2509 Other 40,000 005 Anti-Leprosy Campaign 11,000 006 Anti-filariasis Campaign 2,000 007 Leptospirosis Controlling 25,000 008 Anti-Malaria Campaign 25,000 037 Strengthen the Non Communicable Disease Surveillance 3,000 039 Thalassemia 3,000 042 Multi Intervention Strategy to Improve Hypertension Prevention and Management 2509 Other 20,000 13 Capacity Enhancement of Elderly Service Management in the Community (JICA) 2509 Other 52,000 13 50,000 13 50,000 14 Total Expenditure 52,158,350 Total Financing 2,158,350 Total Financing 2,158,350 10 Domestic Funds 1,933,900 17 Foreign Finance Associated Costs 2,000 Foreign Finance 2,24,450 18 Capacity Funds 1,931,900 19 Foreign Finance Associated Costs 2,000 10 Foreign Finance Associated Costs 2,000 10 Foreign Finance Associated Costs 2,000 10 Capacity Funds 2,000 10 Capacity Funds 1,931,900 11 Capacity Funds 1,931,900 12 Capacity Funds 1,931,900 13 Capacity Funds 1,931,900 14 Capacity Funds 1,931,900 15 Capacity Funds 1,931,900 16 Capacity Funds 1,931,900 17 Foreign Finance Associated Costs 2,000 18 Capacity Funds 1,931,900 19 Capacity Funds 1,931,900 10 Capacity Funds 1,931,900 11 Capacity Funds 1,931,900 12 Capacity Funds 1,931,900 17 Capacity Funds 1,931,900 18 Capacity Funds 1,931,900 19 Capacity Funds 1,931,900 10 Capacity Funds 1,931,900 11 Capacity Funds 1,931,900 12 Capacity Funds 1,931,900 12 Capacity Funds 1,931,900 13 Capacity Funds 1,931,900 14 Capacity Funds 1,931,900 15 Capacity Funds 1,931,900 16 Capacity Funds 1,931,900 17 Capacity Funds 1,931,900 18 Capacity Funds 1,931,900 19				
Diseases 70,000	025			
2509 Other 70,000 036 Prevention and Control of Diseases 40,000 2509 Other 40,000 005 Anti-Leprosy Campaign 11,000 006 Anti-filariasis Campaign 2,000 007 Leptospirosis Controlling 2,000 008 Anti- Malaria Campaign 3,000 037 Strengthen the Non Communicable Disease Surveillance 3,000 009 Thalassemia 3,000 042 Multi Intervention Strategy to Improve Hypertension Prevention and Management 20,000 13 20,000 043 Capacity Enhancement of Elderly Service Management in the Community (JICA) 52,000 2509 Other 52,000 13 50,000 17 Total Expenditure 2,158,350 Total Expenditure 2,158,350 Total Expenditure 2,158,350 Total Financing 2,158,350 Domestic 1,933,900 11 Domestic Funds 1,931,900 17 For	033			70,000
Other		2509		70,000
005	036		Prevention and Control of Diseases	40,000
006 Anti-filariasis Campaign 2,000 007 Leptospirosis Controlling 2,000 008 Anti- Malaria Campaign 25,000 037 Strengthen the Non Communicable Disease Surveillance 3,000 05 Thalassemia 3,000 042 Multi Intervention Strategy to Improve Hypertension Prevention and Management 20,000 2509 Other 20,000 13 20,000 043 Capacity Enhancement of Elderly Service Management in the Community (JICA) 52,000 2509 Other 52,000 13 50,000 17 Total Expenditure 2,158,350 Total Financing 2,158,350 Total Financing 2,158,350 Total Foreign Finance Associated Costs 2,000 Foreign 2,000		2509		40,000
007 Leptospirosis Controlling 2,000		005	Anti-Leprosy Campaign	11,000
008 Anti-Malaria Campaign 25,000 037 Strengthen the Non Communicable Disease Surveillance 3,000 2509 Other 3,000 009 Thalassemia 3,000 042 Multi Intervention Strategy to Improve Hypertension Prevention and Management 20,000 2509 Other 20,000 13 20,000 Service Management in the Community (JICA) 52,000 2509 Other 52,000 13 50,000 17 2,000 Total Expenditure 2,158,350 Total Financing 2,158,350 Domestic 1,933,900 11 Domestic Funds 1,931,900 17 Foreign Finance Associated Costs 2,000 Foreign 224,450		006	Anti-filariasis Campaign	2,000
Strengthen the Non Communicable Disease Surveillance 2509 Other 3,000 009 Thalassemia 3,000 009 Thalassemia 3,000 042 Multi Intervention Strategy to Improve Hypertension Prevention and Management 2509 Other 20,000 13 20,000 14 Capacity Enhancement of Elderly 52,000 Service Management in the Community (JICA) 2509 Other 52,000 13 50,000 14 17 2,000 Total Financing 2,158,350 Domestic 1,933,900 11 Domestic Funds 1,931,900 17 Foreign Finance Associated Costs 2,000 Foreign 50,000 10 Foreign Finance Associated Costs 2,000 Foreign 224,450 20,000 20,000 20,		007	Leptospirosis Controlling	2,000
2509 Other 3,000 009 Thalassemia 3,000 042 Multi Intervention Strategy to Improve Hypertension Prevention and Management 20,000 2509 Other 20,000 13 20,000 043 Capacity Enhancement of Elderly Service Management in the Community (JICA) 52,000 2509 Other 52,000 13 50,000 17 2,000 Total Expenditure 2,158,350 Total Financing 2,158,350 Domestic 1,933,900 11 Domestic Funds 1,931,900 17 Foreign Finance Associated Costs 2,000 Foreign 224,450		008	Anti- Malaria Campaign	25,000
009 Thalassemia 3,000 042 Multi Intervention Strategy to Improve Hypertension Prevention and Management 20,000 2509 Other 20,000 043 Capacity Enhancement of Elderly Service Management in the Community (JICA) 52,000 2509 Other 52,000 13 50,000 17 700 Total Expenditure 2,158,350 Total Financing 2,158,350 Domestic 1,933,900 11 Domestic Funds 1,931,900 17 Foreign Finance Associated Costs 2,000 Foreign 224,450	037			3,000
Multi Intervention Strategy to Improve Hypertension Prevention and Management 2509 Other 20,000 13 20,000 13 20,000 14 Capacity Enhancement of Elderly 52,000 Service Management in the Community (JICA) 2509 Other 52,000 13 50,000 17 Total Expenditure 2,158,350 Total Financing 2,158,350		2509	Other	3,000
Improve Hypertension Prevention and Management 2509 Other 20,000 13 20,000 2509 Other 20,000 3		009	Thalassemia	3,000
Management 2509 Other 20,000 13 20,000 Service Management of Elderly Service Management in the Community (JICA) 52,000 2509 Other 52,000 13 50,000 17 2,000 Total Expenditure 2,158,350 Total Financing 2,158,350 Domestic 1,933,900 11 Domestic Funds 1,931,900 17 Foreign Finance Associated Costs 2,000 Foreign 224,450	042		Multi Intervention Strategy to	20,000
2509 Other 20,000 13 20,000 52,000 Service Management in the Community (JICA) 2509 Other 52,000 13 50,000 17 2,000 17 2,000 2,158,350 Domestic 1,933,900 11 Domestic Funds 1,931,900 17 Foreign Finance Associated Costs 2,000 Foreign 224,450 224,450 20,000 20,000 20,000 20,000 20,000 20,000 20,000 20,000 20,000 20,000 20,000 20,000 20,000 20,000 20,000 20,000 20,000 20,000 20,000 20,000 20,000 20,000 20,000 20,000 20,000 20,000 20,000 20,000 20,000 20,000 20,000 20,000 20,000 20,000 20,000 20,000 20,000 2				
13 20,000 043 Capacity Enhancement of Elderly 52,000 Service Management in the Community (JICA) 52,000 13 52,000 13 50,000 17 Total Expenditure 2,158,350 Total Financing 2,158,350 Domestic 1,933,900 11 Domestic Funds 1,931,900 17 Foreign Finance Associated Costs 2,000 Foreign 224,450		2500		20,000
043 Capacity Enhancement of Elderly Service Management in the Community (JICA) 52,000 2509 Other 52,000 13 50,000 17 2,000 Total Expenditure 2,158,350 Total Financing 2,158,350 Domestic 1,933,900 11 Domestic Funds 1,931,900 17 Foreign Finance Associated Costs 2,000 Foreign 224,450				
Service Management in the Community (JICA) 2509 Other 52,000 13 50,000 17 2,000 2,158,350 Total Expenditure 2,158,350 Total Financing 2,158,350 Domestic 1,933,900 11 Domestic Funds 1,931,900 17 Foreign Finance Associated Costs 2,000 Foreign 224,450 1,900	043			· ·
Community (JICA) 2509 Other 52,000 13 50,000 17 2,000 Total Expenditure 2,158,350 Total Financing 2,158,350 Domestic 1,933,900 11 Domestic Funds 1,931,900 17 Foreign Finance Associated Costs 2,000 Foreign 224,450	010			5 2, 555
13 50,000 17 2,000 Total Expenditure 2,158,350 Total Financing 2,158,350 Domestic 1,933,900 11 Domestic Funds 1,931,900 17 Foreign Finance Associated Costs 2,000 Foreign 224,450			Community (JICA)	
17 2,000 Total Expenditure 2,158,350 Domestic 1,933,900 11 Domestic Funds 1,931,900 17 Foreign Finance Associated Costs 2,000 Foreign 224,450				
Total Expenditure 2,158,350 Total Financing 2,158,350 Domestic 1,933,900 11 Domestic Funds 1,931,900 17 Foreign Finance Associated Costs 2,000 Foreign 224,450				
Total Financing 2,158,350 Domestic 1,933,900 11 Domestic Funds 1,931,900 17 Foreign Finance Associated Costs 2,000 Foreign 224,450]		
Domestic 1,933,900 11 Domestic Funds 1,931,900 17 Foreign Finance Associated Costs 2,000 Foreign 224,450	Tat	al Finan	•	
11Domestic Funds1,931,90017Foreign Finance Associated Costs2,000Foreign224,450	100		-	
Foreign Finance Associated Costs Foreign Foreign 2,000 224,450	11			
Foreign 224,450				
	S .			
	13			224,450

2 - Development Activities

15 - Control of Communicable and Non Communicable Diseases

			Rs '000
7.		ਦੂ Category/Object/Item Description	2022
Sub Project	+	Category/Object/Item Description	Revised
ub P	Object Item	inan	Estimate
S	0 =	Capital Expenditure	1,303,050
005		Global Fund to Fight Against Aids,	515,000
		Tuberculosis and Malaria (GFATM)	
	2509	Other	515,000
		13	480,000
		17	35,000
007		Strenthening of Quarantine Unit	500
	2509	Other	500
009		Improvement of Preventive Health	1,000
	2500	Services in the Estate Sector	1 000
	2509	Other	1,000
011		Control of Non Communicable Diseases	310,000
	2509	Other	310,000
	062	Kidney Disease	200,000
	063	Stroke/ Cardiovascular	60,000
	064	Cancer Disease	50,000
013		National STD/AIDS Control	30,000
010		Programme	20,000
	2509	Other	30,000
015		Establishment of Kidney Dialysis	100,000
		Centers in Chronic Kidney Disease	
		prevalent areas *1	
	2104	Buildings and Structures	100,000
025		Control of Communicable Diseases	190,000
	2509	Other	190,000
	065	Dengue	100,000
	066	Rabies	75,000
	067	Tuberculosis and Chest Disease	15,000
026		Health Information and Quality Improvement (Global Fund)	156,550
	2102	Furniture and Office Equipment	22,000
		13	20,000
		17	2,000
	2509	Other	134,550
		13	132,000
		17	2,550
		Total Expenditure	1,303,050
Tota	al Fina	<u> </u>	1,303,050
		mestic	671,050
11		mestic Funds	631,500
17	17 Foreign Finance Associated Costs		39,550
	Foreign		632,000
13	For	eign Grants	632,000

 $^{1. \} The \ provision \ is \ allocated \ only \ for \ 2022. \ Activities \ to \ be \ completed \ within \ 2022.$

2 - Development Activities

16 - National Nutrition Programme

	Rs '000
ਦੂ Category/Object/Item Description	2022
ce C	Revised
Category/Object/Item Description Opict Use of the project of the	Estimate
Recurrent Expenditure	2,000,000
001 Triposha Programme	2,000,000
1501 Welfare Programmes	2,000,000
Capital Expenditure	10,000
National Programme for Improvement of the Nutritional Status of Vulnerable Population	5,000
2507 Research and Development	5,000
004 Nutrition Coordination Division and Nutrition Division	5,000
2509 Other	5,000
Total Expenditure	2,010,000
Total Financing	2,010,000
Domestic	2,010,000
11 Domestic Funds	2,010,000

2 - Development Activities

17 - Medical Research

		Rs '000
# 5	Category/Object/Item Description	2022
rojec		Revised
Sub Project Object Item		Estimate
6 0 1 1	Recurrent Expenditure	476,000
	Personal Emoluments	390,000
1001	Salaries and Wages	185,000
1002	Overtime and Holiday Payments	105,000
1003	Other Allowances	100,000
	Travelling Expenses	2,700
1101	Domestic	2,700
	Supplies	15,500
1201	Stationery and Office Requisites	5,000
1202	Fuel	8,500
1203	Diets and Uniforms	2,000
	Maintenance Expenditure	5,400
1301	Vehicles	1,400
1302	Plant and Machinery	3,000
1303	Buildings and Structures	1,000
	Services	60,200
1402	Postal and Communication	4,200
1403	Electricity and Water	33,000
1404	Rents and Local Taxes	3,000
1409	Other	20,000
	Transfers	2,200
1506	Property Loan Interest to Public	2,000
1508	Servants	200
1306	Other	
	Capital Expenditure Rehabilitation and Improvement of	31,000 10,000
	Capital Assets	10,000
2001	Buildings and Structures	5,000
2002	Plant, Machinery and Equipment	4,000
2003	Vehicles	1,000
	Acquisition of Capital Assets	15,000
2102	Furniture and Office Equipment	5,000
2103	Plant, Machinery and Equipment	10,000
	Capacity Building	1,000
2401	Staff Training	1,000
001	Research Activities	5,000
2507	Research and Development	5,000
	Total Expenditure	507,000
Total Financing		
-	estic	507,000
11 Dom	estic Funds	507,000

2 - Development Activities

19 - Promotion of Indigenous Medicine

			Rs '000
Ħ		ਰੂ Category/Object/Item Description	2022
rojec †	_	8	Revised
Sub Project Object	ltem	Category/Object/Item Description	Estimate
S) <u>=</u>	Capital Expenditure	2,000
001		Establishment of Poshana Mandira	1,000
21	104	Buildings and Structures	1,000
002		Development of Homeopathic System	1,000
25	509	Other	1,000
Total Expenditure			2,000
Total Financing			2,000
	Domestic		
11 Domestic Funds			2,000

2 - Development Activities

20 - Human Resource Development

		Rs '000
#	ਲੂੰ Category/Object/Item Description	2022
rojec t	8	Revised
Sub Project Object Item	Category/Object/Item Description	Estimate
8 0 11	Recurrent Expenditure	14,720,600
001	Health Sector Training	14,720,600
1001	Salaries and Wages	3,600,000
1002	Overtime and Holiday Payments	1,940,000
1003	Other Allowances	8,847,000
1101	Domestic	9,000
1201	Stationery and Office Requisites	3,500
1202	Fuel	34,000
1203	Diets and Uniforms	16,500
1205	Other	2,000
1301	Vehicles	5,000
1302	Plant and Machinery	2,500
1303	Buildings and Structures	1,000
1401	Transport	1,000
1402	Postal and Communication	125,000
1403	Electricity and Water	42,500
1404	Rents and Local Taxes	1,600
1409	Other	60,000
1506	Property Loan Interest to Public	30,000
	Servants	
	Capital Expenditure	937,500
001	Health Sector Training	62,500
2001	Buildings and Structures	30,000
2002	Plant, Machinery and Equipment	500
2003	Vehicles	3,000
2102	Furniture and Office Equipment	2,000
2103	Plant, Machinery and Equipment	1,000
2401	Staff Training	20,000
2506	Infrastructure Development	5,000
2509	Other	1,000
015	Training Programmes - PGIM	600,000
2401	Staff Training	600,000
017	Upgrading of Nurses Training Schools	75,000
2506	Infrastructure Development	75,000
018	Construction of Nursing	200,000
	Faculty/Hostel	
2104	Buildings and Structures	200,000
	Total Expenditure	15,658,100
Total Financing 15,658,		
Do	mestic	15,658,100
11 Do	mestic Funds	15,658,100
-		

2 - Development Activities

25 - Medical Supplies

		Rs '000
t	ਲੂੰ Category/Object/Item Description	2022
rojec t	8	Revised
Sub Project Object Item	Category/Object/Item Description	Estimate
6 0 1	Recurrent Expenditure	75,054,000
	Personal Emoluments	534,000
1001	Salaries and Wages	250,000
1002	Overtime and Holiday Payments	150,000
1003	Other Allowances	134,000
	Travelling Expenses	20,000
1101	Domestic	18,000
1102	Foreign	2,000
	Supplies	4,064,000
1201	Stationery and Office Requisites	8,000
1202	Fuel	55,000
1204	Medical Supplies	4,000,000
	12	4,000,000
1205	Other	1,000
	Maintenance Expenditure	32,000
1301	Vehicles	22,000
1302	Plant and Machinery	7,000
1303	Buildings and Structures	3,000
	Services	102,000
1401	Transport	2,500
1402	Postal and Communication	2,500
1403	Electricity and Water	22,500
1404	Rents and Local Taxes	40,000
1409	Other	34,500
	Transfers	2,000
1506	Property Loan Interest to Public Servants	2,000
001	Medical Supplies Purchased through State Pharmaceutical Corporation	45,000,000
1204	Medical Supplies	45,000,000
002	Medical Supplies Purchased from State Pharmaceutical Manufacturing Corporation	8,500,000
1204	Medical Supplies	8,500,000
003	Purchasing of Oxygen, Reagents, Consumables etc	16,800,000
1204	Medical Supplies	16,800,000
	Capital Expenditure	217,500
	Rehabilitation and Improvement of Capital Assets	10,500
2001	Buildings and Structures	2,500
2002	Plant, Machinery and Equipment	2,000
2003	Vehicles	6,000
	Acquisition of Capital Assets	7,000
2102	Furniture and Office Equipment	2,000
2103	Plant, Machinery and Equipment	4,000
2104	Buildings and Structures	1,000
005	Upgrading of Drug Stores at Hospitals - Medical Supply Division	50,000
2104	Buildings and Structures	50,000
-	0	, , , , ,

		Rs '000
e e Ca	ategory/Object/Item Description	2022
rojec t		Revised
Sub Project Object Item Finance Code		Estimate
	nding the Medical Supplies	50,000
	gement Information	
	ms(MIMIS) up to Divisional	
-	itals -Medical Supplies Division	
2106 Softw	are Development	50,000
007 Infras	structure Development of	100,000
Pharn	naceutical Zone at Arabokka,	
Hamb	pantota	
2506 Infras	structure Development	100,000
To	otal Expenditure	75,271,500
Total Financing		75,271,500
Domestic		71,271,500
11 Domestic Fu	ınds	71,271,500
Foreign		4,000,000
12 Foreign Loan	ns	4,000,000

Note - Provisions for the Medical Supplies is also included under 237-1-01-019-1501-021(12): "Restoring Social Stability" project

Head 220 - Department of Ayurveda Summary

Plant and Machinery 5,300 Buildings and Structures 500 Services 177,300 Transport 2,200 Postal and Communication 22,200 Electricity and Water 30,700 Rents and Local Taxes 2,200 Other 120,000 Transfers 15,200 Public Institutions (Personal 6,000 Emoluments) 7,000 Other 1,000 Public Institutions (Other Operational 1,200 Expenditure) 32,000 Rehabilitation and Improvement of Capital 19,900 Assets 16,000 Plant, Machinery and Equipment 1,400 Vehicles 2,500 Acquisition of Capital Assets 6,600 Furniture and Office Equipment 3,600 Plant, Machinery and Equipment 2,500 Land and Land Improvements 500 Capital Transfers 500 Development Assistance 500 Capacity Building 2,000 Staff Training <t< th=""><th></th><th>Rs '000</th></t<>		Rs '000
Recurrent Expenditure 1,925,000 Personal Emoluments 1,529,050 Salaries and Wages 953,100 Overtime and Holiday Payments 57,300 Other Allowances 518,650 Travelling Expenses 4,700 Domestic 3,700 Foreign 1,000 Supplies 187,950 Stationery and Office Requisites 5,000 Fuel 13,500 Diets and Uniforms 43,050 Medical Supplies 115,000 Other 11,400 Maintenance Expenditure 10,800 Vehicles 5,000 Plant and Machinery 5,300 Buildings and Structures 500 Services 177,300 Transport 2,200 Electricity and Water 30,700 Rents and Local Taxes 2,200 Other 120,000 Transfers 15,200 Poblic Institutions (Personal Emoluments) 6,000 Property Loan Interest to Public Servants 7,000	Description	2022
Recurrent Expenditure 1,925,000 Personal Emoluments 1,529,050 Salaries and Wages 953,100 Overtime and Holiday Payments 57,300 Other Allowances 518,850 Travelling Expenses 4,700 Domestic 3,700 Foreign 10,000 Supplies 187,950 Stationery and Office Requisites 5,000 Fuel 13,500 Diets and Uniforms 43,650 Medical Supplies 115,000 Other 11,400 Maintenance Expenditure 10,800 Vehicles 5,000 Plant and Machinery 5,300 Buildings and Structures 50 Services 177,300 Transport 2,200 Postal and Communication 22,200 Electricity and Water 30,700 Rents and Local Taxes 2,200 Other 12,000 Transfers 15,200 Public Institutions (Personal Emoluments) 6,000 Proper	•	Revised
Personal Emoluments 1,529,050 Salaries and Wages 955,100 Overtime and Holiday Payments 57,300 Other Allowances 518,650 Travelling Expenses 4,700 Domestic 3,700 Foreign 1,000 Supplies 187,950 Stationery and Office Requisites 5,000 Fuel 13,500 Diets and Uniforms 43,050 Medical Supplies 15,000 Other 11,400 Maintenance Expenditure 10,800 Vehicles 5,000 Plant and Machinery 5,300 Buildings and Structures 500 Services 177,300 Transport 2,200 Postal and Communication 22,200 Electricity and Water 3,000 Rents and Local Taxes 2,200 Other 120,000 Transfers 15,200 Public Institutions (Personal Emoluments) 7,000 Property Loan Interest to Public Servants 7,000		Estimate
Personal Emoluments 1,529,050 Salaries and Wages 955,100 Overtime and Holiday Payments 57,300 Other Allowances 518,650 Travelling Expenses 4,700 Domestic 3,700 Foreign 1,000 Supplies 187,950 Stationery and Office Requisites 5,000 Fuel 13,500 Diets and Uniforms 43,050 Medical Supplies 15,000 Other 11,400 Maintenance Expenditure 10,800 Vehicles 5,000 Plant and Machinery 5,300 Buildings and Structures 500 Services 177,300 Transport 2,200 Postal and Communication 22,200 Electricity and Water 3,000 Rents and Local Taxes 2,200 Other 120,000 Transfers 15,200 Public Institutions (Personal Emoluments) 7,000 Property Loan Interest to Public Servants 7,000		
Salaries and Wages 953,100 Overtime and Holiday Payments 57,200 Other Allowances 1518,650 Travelling Expenses 4,700 Domestic 3,700 Foreign 10,000 Supplies 187,950 Stationery and Office Requisites 5,000 Fuel 13,500 Diets and Uniforms 43,050 Medical Supplies 115,000 Other 11,400 Maintenance Expenditure 10,800 Vehicles 5,000 Plant and Machinery 5,300 Buildings and Structures 500 Services 17,300 Transport 2,200 Postal and Communication 22,200 Retrictity and Water 30,700 Rents and Local Taxes 2,200 Other 120,000 Transfers 15,200 Public Institutions (Personal Emoluments) 6,000 Property Loan Interest to Public Servants 7,000 Other 1,000 Public		
Overtime and Holiday Payments 57,300 Other Allowances 518,650 Travelling Expenses 4,700 Domestic 3,700 Foreign 1,000 Supplies 187,950 Stationery and Office Requisites 5,000 Fuel 13,500 Diets and Uniforms 43,050 Medical Supplies 115,000 Other 11,400 Maintenance Expenditure 10,800 Vehicles 5,000 Plant and Machinery 5,300 Buildings and Structures 500 Services 177,300 Transport 2,200 Postal and Communication 22,200 Electricity and Water 30,700 Rents and Local Taxes 2,200 Other 120,000 Transfers 15,200 Tyroperty Loan Interest to Public Servants 7,000 Other 1,000 Public Institutions (Other Operational Expenditure) 32,000 Rehabilitation and Improvement of Capital Assets 6,600 <td></td> <td></td>		
Other Allowances 518,650 Travelling Expenses 4,700 Domestic 3,700 Foreign 1,000 Supplies 187,950 Stationery and Office Requisites 5,000 Fuel 13,500 Diets and Uniforms 43,050 Medical Supplies 115,000 Other 11,400 Maintenance Expenditure 10,800 Vehicles 5,000 Plant and Machinery 5,300 Buildings and Structures 5,000 Services 177,300 Tarnsport 2,200 Postal and Communication 22,200 Electricity and Water 30,700 Rents and Local Taxes 2,200 Other 120,000 Transfers 15,000 Public Institutions (Personal 6,000 Emoluments) 7,000 Other 1,000 Public Institutions (Other Operational 1,200 Expenditure) 32,000 Capital Expenditure 3,600 <td>_</td> <td></td>	_	
Travelling Expenses	• •	
Domestic Foreign		
Foreign 1,000 Supplies 187,950 Stationery and Office Requisites 5,000 Fuel 13,500 Diets and Uniforms 43,050 Medical Supplies 115,000 Other 11,400 Maintenance Expenditure 10,800 Vehicles 5,000 Plant and Machinery 5,300 Buildings and Structures 500 Services 177,300 Transport 2,200 Postal and Communication 22,200 Electricity and Water 30,700 Rents and Local Taxes 2,200 Other 120,000 Transfers 15,200 Public Institutions (Personal 6,000 Emoluments) 7,000 Other 1,000 Public Institutions (Other Operational 1,200 Expenditure 32,000 Rehabilitation and Improvement of Capital 1,200 Capital Expenditure 3,000 Plant, Machinery and Equipment 1,400 Vehi		
Supplies 187,950 Stationery and Office Requisites 5,000 Fuel 13,500 Diets and Uniforms 43,050 Medical Supplies 115,000 Other 11,400 Maintenance Expenditure 10,800 Vehicles 5,000 Plant and Machinery 5,300 Buildings and Structures 500 Services 177,300 Transport 2,200 Postal and Communication 22,200 Electricity and Water 30,700 Rents and Local Taxes 2,200 Other 120,000 Public Institutions (Personal 6,000 Emoluments) 7,000 Other 1,000 Public Institutions (Other Operational 1,200 Expenditure) 32,000 Rehabilitation and Improvement of Capital 19,900 Rehabilitation and Improvement of Capital 19,900 Acquisition of Capital Assets 6,600 Furniture and Office Equipment 2,500 Vehicles 2		
Stationery and Office Requisites 5,000 Fuel 13,500 Diets and Uniforms 43,050 Medical Supplies 115,000 Other 11,400 Maintenance Expenditure 10,800 Vehicles 5,000 Plant and Machinery 5,300 Buildings and Structures 500 Services 177,300 Transport 2,200 Postal and Communication 22,200 Electricity and Water 30,700 Rents and Local Taxes 2,200 Other 120,000 Transfers 15,200 Public Institutions (Personal 6,000 Emoluments) 7,000 Other 1,000 Public Institutions (Other Operational 1,200 Expenditure 32,000 Rehabilitation and Improvement of Capital 19,900 Rehabilitation and Improvement of Capital Assets 16,000 Plant, Machinery and Equipment 1,400 Vehicles 2,500 Acquisition of Capital Assets		
Fuel 13,500 Diets and Uniforms 43,050 Medical Supplies 115,000 Other 11,400 Maintenance Expenditure 10,800 Vehicles 5,000 Plant and Machinery 5,300 Buildings and Structures 500 Services 177,300 Transport 2,200 Postal and Communication 22,200 Electricity and Water 30,700 Rents and Local Taxes 2,200 Other 120,000 Transfers 15,200 Public Institutions (Personal 6,000 Emoluments) 7,000 Property Loan Interest to Public Servants 7,000 Other 1,000 Public Institutions (Other Operational 1,200 Expenditure 32,000 Rehabilitation and Improvement of Capital 19,900 Assets 16,000 Plant, Machinery and Equipment 1,400 Vehicles 2,500 Acquisition of Capital Assets 6,600 <tr< td=""><td></td><td></td></tr<>		
Diets and Uniforms 43,050 Medical Supplies 115,000 Other 11,400 Maintenance Expenditure 10,800 Vehicles 5,000 Plant and Machinery 5,300 Buildings and Structures 500 Services 177,300 Transport 2,200 Postal and Communication 22,200 Electricity and Water 30,700 Rents and Local Taxes 2,200 Other 120,000 Transfers 15,200 Public Institutions (Personal 6,000 Emoluments) 7,000 Property Loan Interest to Public Servants 7,000 Other 1,000 Public Institutions (Other Operational 2,200 Expenditure) 32,000 Rehabilitation and Improvement of Capital 19,900 Assets 16,000 Buildings and Structures 16,000 Plant, Machinery and Equipment 1,400 Vehicles 2,500 Acquisition of Capital Assets 6,600 </td <td></td> <td></td>		
Medical Supplies 115,000 Other 11,400 Maintenance Expenditure 10,800 Vehicles 5,000 Plant and Machinery 5,300 Buildings and Structures 500 Services 177,300 Transport 2,200 Postal and Communication 22,200 Electricity and Water 30,700 Rents and Local Taxes 2,200 Other 120,000 Transfers 15,200 Public Institutions (Personal Emoluments) 6,000 Property Loan Interest to Public Servants 7,000 Other 1,000 Public Institutions (Other Operational Expenditure) 32,000 Rehabilitation and Improvement of Capital 19,900 Rehabilitation and Improvement of Capital 19,900 Assets 16,000 Plant, Machinery and Equipment 3,600 Vehicles 2,500 Acquisition of Capital Assets 6,600 Furniture and Office Equipment 3,600 Plant, Machinery and Equipment 2,500 </td <td></td> <td></td>		
Other 11,400 Maintenance Expenditure 10,800 Vehicles 5,000 Plant and Machinery 5,300 Buildings and Structures 500 Services 177,300 Transport 2,200 Postal and Communication 22,200 Electricity and Water 30,700 Rents and Local Taxes 2,200 Other 120,000 Transfers 15,200 Public Institutions (Personal 6,000 Emoluments) 7,000 Other 1,000 Public Institutions (Other Operational 1,200 Expenditure) 32,000 Rehabilitation and Improvement of Capital 19,900 Assets 16,000 Buildings and Structures 16,000 Plant, Machinery and Equipment 1,400 Vehicles 2,500 Acquisition of Capital Assets 6,600 Furniture and Office Equipment 3,600 Plant, Machinery and Equipment 2,500 Plant, Machinery and Equipment		
Maintenance Expenditure 10,800 Vehicles 5,000 Plant and Machinery 5,300 Buildings and Structures 500 Services 177,300 Transport 2,200 Postal and Communication 22,200 Electricity and Water 30,700 Rents and Local Taxes 2,200 Other 120,000 Transfers 15,200 Public Institutions (Personal 6,000 Emoluments) 7,000 Property Loan Interest to Public Servants 7,000 Other 1,000 Public Institutions (Other Operational 1,200 Expenditure 32,000 Rehabilitation and Improvement of Capital 19,900 Assets 16,000 Plant, Machinery and Equipment 1,400 Vehicles 2,500 Acquisition of Capital Assets 6,600 Furniture and Office Equipment 3,600 Plant, Machinery and Equipment 2,500 Land and Land Improvements 50 Capital Tra	**	
Vehicles 5,000 Plant and Machinery 5,300 Buildings and Structures 500 Services 177,300 Transport 2,200 Postal and Communication 22,200 Electricity and Water 30,700 Rents and Local Taxes 2,200 Other 120,000 Transfers 15,200 Public Institutions (Personal 6,000 Emoluments) 7,000 Other 1,000 Other 1,000 Public Institutions (Other Operational 1,200 Expenditure) 32,000 Rehabilitation and Improvement of Capital 19,900 Rehabilitation and Improvement of Capital 19,900 Assets 16,000 Plant, Machinery and Equipment 1,400 Vehicles 2,500 Acquisition of Capital Assets 6,600 Furniture and Office Equipment 2,500 Land and Land Improvements 500 Capital Transfers 500 Development Assistance 50		
Plant and Machinery 5,300 Buildings and Structures 500 Services 177,300 Transport 2,200 Postal and Communication 22,200 Electricity and Water 30,700 Rents and Local Taxes 2,200 Other 120,000 Transfers 15,200 Public Institutions (Personal 6,000 Emoluments) 7,000 Other 1,000 Public Institutions (Other Operational 1,200 Expenditure) 32,000 Capital Expenditure 32,000 Rehabilitation and Improvement of Capital 19,900 Assets 16,000 Plant, Machinery and Equipment 1,400 Vehicles 2,500 Acquisition of Capital Assets 6,600 Furniture and Office Equipment 3,600 Plant, Machinery and Equipment 2,500 Acquisition of Capital Assets 500 Furniture and Office Equipment 2,500 Land and Land Improvements 500 Capac	_	
Buildings and Structures 500 Services 177,300 Transport 2,200 Postal and Communication 22,200 Electricity and Water 30,700 Rents and Local Taxes 2,200 Other 120,000 Transfers 15,200 Public Institutions (Personal Emoluments) 6,000 Property Loan Interest to Public Servants 7,000 Other 1,000 Public Institutions (Other Operational Expenditure) 32,000 Rehabilitation and Improvement of Capital 19,000 Rehabilitation and Improvement of Capital 19,000 Rehabilitation and Equipment 1,400 Vehicles 2,500 Acquisition of Capital Assets 6,600 Furniture and Office Equipment 3,600 Plant, Machinery and Equipment 2,500 Acquisition of Capital Assets 500 Furniture and Office Equipment 2,500 Land and Land Improvements 500 Capacity Building 2,000 Staff Training 2,000 <		5,000
Services 177,300 Transport 2,200 Postal and Communication 22,200 Electricity and Water 30,700 Rents and Local Taxes 2,200 Other 120,000 Transfers 15,200 Public Institutions (Personal Emoluments) 6,000 Property Loan Interest to Public Servants 7,000 Other 1,000 Public Institutions (Other Operational Expenditure) 1,200 Rehabilitation and Improvement of Capital 19,900 Rehabilitation and Improvement of Capital Assets 16,000 Buildings and Structures 16,000 Plant, Machinery and Equipment 3,600 Vehicles 2,500 Acquisition of Capital Assets 6,600 Furniture and Office Equipment 3,600 Plant, Machinery and Equipment 2,500 Land and Land Improvements 500 Capital Transfers 500 Development Assistance 500 Capacity Building 2,000 Staff Training 2,000 Other Ca		5,300
Transport 2,200 Postal and Communication 22,200 Electricity and Water 30,700 Rents and Local Taxes 2,200 Other 120,000 Transfers 15,200 Public Institutions (Personal 6,000 Emoluments) 7,000 Property Loan Interest to Public Servants 7,000 Other 1,000 Public Institutions (Other Operational Expenditure) 1,200 Rehabilitation and Improvement of Capital Assets 16,000 Buildings and Structures 16,000 Plant, Machinery and Equipment 1,400 Vehicles 2,500 Acquisition of Capital Assets 6,600 Furniture and Office Equipment 3,600 Plant, Machinery and Equipment 2,500 Land and Land Improvements 500 Capital Transfers 500 Development Assistance 500 Capacity Building 2,000 Staff Training 2,000 Other 3,000 Other Capital Expenditure 1,957,000 <td></td> <td></td>		
Postal and Communication 22,200 Electricity and Water 30,700 Rents and Local Taxes 2,200 Other 120,000 Transfers 15,200 Public Institutions (Personal Emoluments) 6,000 Property Loan Interest to Public Servants 7,000 Other 1,000 Public Institutions (Other Operational Expenditure) 32,000 Rehabilitation and Improvement of Capital Assets 16,000 Buildings and Structures 16,000 Plant, Machinery and Equipment 1,400 Vehicles 2,500 Acquisition of Capital Assets 6,600 Furniture and Office Equipment 3,600 Plant, Machinery and Equipment 2,500 Land and Land Improvements 500 Capital Transfers 500 Development Assistance 500 Capacity Building 2,000 Staff Training 2,000 Other Capital Expenditure 3,000 Other Capital Expenditure 1,957,000 Total Financing 1,957,000		
Electricity and Water 30,700 Rents and Local Taxes 2,200 Other 120,000 Transfers 15,200 Public Institutions (Personal 6,000 Emoluments) 7,000 Other 1,000 Property Loan Interest to Public Servants 7,000 Other 1,000 Public Institutions (Other Operational 2,200 Expenditure 32,000 Rehabilitation and Improvement of Capital 19,900 Rehabilitation and Improvement of Capital 19,900 Rehabilitation and Equipment 1,400 Vehicles 2,500 Acquisition of Capital Assets 6,600 Furniture and Office Equipment 2,500 Land and Land Improvements 500 Capital Transfers 500 Capacity Building 2,000 Staff Training 2,000 Other Capital Expenditure 3,000 Other Capital Expenditure 3,000 Other Capital Expenditure 1,957,000 Total Expenditure 1,957,000 Total Financing 1,957,000 Total Financing	-	2,200
Rents and Local Taxes 2,200 Other 120,000 Transfers 15,200 Public Institutions (Personal Emoluments) 6,000 Property Loan Interest to Public Servants 7,000 Other 1,000 Public Institutions (Other Operational Expenditure) 1,200 Capital Expenditure 32,000 Rehabilitation and Improvement of Capital Assets 16,000 Buildings and Structures 16,000 Plant, Machinery and Equipment 1,400 Vehicles 2,500 Acquisition of Capital Assets 6,600 Furniture and Office Equipment 3,600 Plant, Machinery and Equipment 2,500 Land and Land Improvements 500 Capital Transfers 500 Development Assistance 500 Capacity Building 2,000 Staff Training 2,000 Other Capital Expenditure 3,000 Other Capital Expenditure 3,000 Total Expenditure 1,957,000		22,200
Other 120,000 Transfers 15,200 Public Institutions (Personal Emoluments) 6,000 Property Loan Interest to Public Servants 7,000 Other 1,000 Public Institutions (Other Operational Expenditure) 1,200 Capital Expenditure 32,000 Rehabilitation and Improvement of Capital Assets 16,000 Buildings and Structures 16,000 Plant, Machinery and Equipment 1,400 Vehicles 2,500 Acquisition of Capital Assets 6,600 Furniture and Office Equipment 3,600 Plant, Machinery and Equipment 2,500 Land and Land Improvements 500 Capital Transfers 500 Development Assistance 500 Capacity Building 2,000 Staff Training 2,000 Other Capital Expenditure 3,000 Other Capital Expenditure 3,000 Total Expenditure 1,957,000		30,700
Transfers 15,200 Public Institutions (Personal Emoluments) 6,000 Property Loan Interest to Public Servants 7,000 Other 1,000 Public Institutions (Other Operational Expenditure) 1,200 Capital Expenditure 32,000 Rehabilitation and Improvement of Capital Assets 16,000 Buildings and Structures 16,000 Plant, Machinery and Equipment 1,400 Vehicles 2,500 Acquisition of Capital Assets 6,600 Furniture and Office Equipment 3,600 Plant, Machinery and Equipment 2,500 Land and Land Improvements 500 Capital Transfers 500 Development Assistance 500 Capacity Building 2,000 Staff Training 2,000 Other Capital Expenditure 3,000 Other Capital Expenditure 1,957,000 Total Financing 1,957,000		2,200
Public Institutions (Personal Emoluments) Property Loan Interest to Public Servants Other 1,000 Public Institutions (Other Operational Expenditure) Capital Expenditure 32,000 Rehabilitation and Improvement of Capital Assets Buildings and Structures Buildings and Structures Plant, Machinery and Equipment Vehicles Acquisition of Capital Assets 6,600 Furniture and Office Equipment Plant, Machinery and Equipment 2,500 Acquisition of Capital Assets 6,600 Furniture and Office Equipment Plant, Machinery and Equipment 2,500 Capital Transfers 500 Capital Transfers 500 Capacity Building Staff Training 0,000 Other Capital Expenditure 3,000 Other Capital Expenditure 1,957,000 Total Expenditure 1,957,000 Total Financing 1,957,000		120,000
Emoluments) 6,000 Property Loan Interest to Public Servants 7,000 Other 1,000 Public Institutions (Other Operational Expenditure) 1,200 Capital Expenditure 32,000 Rehabilitation and Improvement of Capital Assets 16,000 Buildings and Structures 16,000 Plant, Machinery and Equipment 1,400 Vehicles 2,500 Acquisition of Capital Assets 6,600 Furniture and Office Equipment 3,600 Plant, Machinery and Equipment 2,500 Land and Land Improvements 500 Capital Transfers 500 Development Assistance 500 Capacity Building 2,000 Staff Training 2,000 Other Capital Expenditure 3,000 Other 3,000 Total Expenditure 1,957,000 Total Financing 1,957,000		15,200
Property Loan Interest to Public Servants 7,000 Other 1,000 Public Institutions (Other Operational Expenditure) 1,200 Capital Expenditure 32,000 Rehabilitation and Improvement of Capital Assets 19,900 Buildings and Structures 16,000 Plant, Machinery and Equipment 1,400 Vehicles 2,500 Acquisition of Capital Assets 6,600 Furniture and Office Equipment 3,600 Plant, Machinery and Equipment 2,500 Land and Land Improvements 500 Capital Transfers 500 Development Assistance 500 Capacity Building 2,000 Staff Training 2,000 Other Capital Expenditure 3,000 Other 3,000 Total Expenditure 1,957,000 Total Financing 1,957,000		6,000
Other 1,000 Public Institutions (Other Operational Expenditure) 1,200 Capital Expenditure 32,000 Rehabilitation and Improvement of Capital Assets 19,900 Buildings and Structures 16,000 Plant, Machinery and Equipment 1,400 Vehicles 2,500 Acquisition of Capital Assets 6,600 Furniture and Office Equipment 3,600 Plant, Machinery and Equipment 2,500 Land and Land Improvements 500 Capital Transfers 500 Development Assistance 500 Capacity Building 2,000 Staff Training 2,000 Other Capital Expenditure 3,000 Other 3,000 Total Expenditure 1,957,000 Total Financing 1,957,000	,	7,000
Public Institutions (Other Operational Expenditure) 1,200 Capital Expenditure 32,000 Rehabilitation and Improvement of Capital Assets 19,900 Buildings and Structures 16,000 Plant, Machinery and Equipment 1,400 Vehicles 2,500 Acquisition of Capital Assets 6,600 Furniture and Office Equipment 3,600 Plant, Machinery and Equipment 2,500 Land and Land Improvements 500 Capital Transfers 500 Development Assistance 500 Capacity Building 2,000 Staff Training 2,000 Other Capital Expenditure 3,000 Other Capital Expenditure 1,957,000 Total Expenditure 1,957,000		
Expenditure) 32,000 Rehabilitation and Improvement of Capital 19,900 Assets 16,000 Buildings and Structures 16,000 Plant, Machinery and Equipment 1,400 Vehicles 2,500 Acquisition of Capital Assets 6,600 Furniture and Office Equipment 3,600 Plant, Machinery and Equipment 2,500 Land and Land Improvements 500 Capital Transfers 500 Development Assistance 500 Capacity Building 2,000 Staff Training 2,000 Other Capital Expenditure 3,000 Other Total Expenditure 1,957,000 Total Financing 1,957,000		1,000
Capital Expenditure 32,000 Rehabilitation and Improvement of Capital 19,900 Assets 16,000 Plant, Machinery and Equipment 1,400 Vehicles 2,500 Acquisition of Capital Assets 6,600 Furniture and Office Equipment 3,600 Plant, Machinery and Equipment 2,500 Land and Land Improvements 500 Capital Transfers 500 Development Assistance 500 Capacity Building 2,000 Staff Training 2,000 Other Capital Expenditure 3,000 Other 3,000 Total Expenditure 1,957,000 Total Financing 1,957,000		1,200
Rehabilitation and Improvement of Capital 19,900 Assets 16,000 Plant, Machinery and Equipment 1,400 Vehicles 2,500 Acquisition of Capital Assets 6,600 Furniture and Office Equipment 3,600 Plant, Machinery and Equipment 2,500 Land and Land Improvements 500 Capital Transfers 500 Development Assistance 500 Capacity Building 2,000 Staff Training 2,000 Other Capital Expenditure 3,000 Other 3,000 Total Expenditure 1,957,000 Total Financing 1,957,000		32.000
Assets 19,900 Buildings and Structures 16,000 Plant, Machinery and Equipment 1,400 Vehicles 2,500 Acquisition of Capital Assets 6,600 Furniture and Office Equipment 3,600 Plant, Machinery and Equipment 2,500 Land and Land Improvements 500 Capital Transfers 500 Development Assistance 500 Capacity Building 2,000 Staff Training 2,000 Other Capital Expenditure 3,000 Other 3,000 Total Expenditure 1,957,000 Total Financing 1,957,000		
Plant, Machinery and Equipment 1,400 Vehicles 2,500 Acquisition of Capital Assets 6,600 Furniture and Office Equipment 3,600 Plant, Machinery and Equipment 2,500 Land and Land Improvements 500 Capital Transfers 500 Development Assistance 500 Capacity Building 2,000 Staff Training 2,000 Other Capital Expenditure 3,000 Other 3,000 Total Expenditure 1,957,000 Total Financing 1,957,000		19,900
Vehicles 2,500 Acquisition of Capital Assets 6,600 Furniture and Office Equipment 3,600 Plant, Machinery and Equipment 2,500 Land and Land Improvements 500 Capital Transfers 500 Development Assistance 500 Capacity Building 2,000 Staff Training 2,000 Other Capital Expenditure 3,000 Other 3,000 Total Expenditure 1,957,000 Total Financing 1,957,000	Buildings and Structures	16,000
Acquisition of Capital Assets 6,600 Furniture and Office Equipment 3,600 Plant, Machinery and Equipment 2,500 Land and Land Improvements 500 Capital Transfers 500 Development Assistance 500 Capacity Building 2,000 Staff Training 2,000 Other Capital Expenditure 3,000 Other 3,000 Total Expenditure 1,957,000 Total Financing 1,957,000	Plant, Machinery and Equipment	1,400
Furniture and Office Equipment 3,600 Plant, Machinery and Equipment 2,500 Land and Land Improvements 500 Capital Transfers 500 Development Assistance 500 Capacity Building 2,000 Staff Training 2,000 Other Capital Expenditure 3,000 Other 3,000 Total Expenditure 1,957,000 Total Financing 1,957,000	Vehicles	2,500
Plant, Machinery and Equipment 2,500 Land and Land Improvements 500 Capital Transfers 500 Development Assistance 500 Capacity Building 2,000 Staff Training 2,000 Other Capital Expenditure 3,000 Other 3,000 Total Expenditure 1,957,000 Total Financing 1,957,000	Acquisition of Capital Assets	6,600
Land and Land Improvements 500 Capital Transfers 500 Development Assistance 500 Capacity Building 2,000 Staff Training 2,000 Other Capital Expenditure 3,000 Other 3,000 Total Expenditure 1,957,000 Total Financing 1,957,000	Furniture and Office Equipment	3,600
Capital Transfers 500 Development Assistance 500 Capacity Building 2,000 Staff Training 2,000 Other Capital Expenditure 3,000 Other 3,000 Total Expenditure 1,957,000 Total Financing 1,957,000	Plant, Machinery and Equipment	2,500
Development Assistance 500 Capacity Building 2,000 Staff Training 2,000 Other Capital Expenditure 3,000 Other 3,000 Total Expenditure 1,957,000 Total Financing 1,957,000	Land and Land Improvements	500
Capacity Building 2,000 Staff Training 2,000 Other Capital Expenditure 3,000 Other 3,000 Total Expenditure 1,957,000 Total Financing 1,957,000	Capital Transfers	500
Staff Training 2,000 Other Capital Expenditure 3,000 Other 3,000 Total Expenditure 1,957,000 Total Financing 1,957,000	Development Assistance	500
Other Capital Expenditure 3,000 Other 3,000 Total Expenditure 1,957,000 Total Financing 1,957,000	Capacity Building	2,000
Other 3,000 Total Expenditure 1,957,000 Total Financing 1,957,000	Staff Training	2,000
Total Expenditure 1,957,000 Total Financing 1,957,000	Other Capital Expenditure	3,000
Total Financing 1,957,000	Other	3,000
Total Financing 1,957,000	Total Expenditure	1,957,000
		1,957,000

Employment Profile

Category	Approved	Actual
Senior Level	776	627
Tertiary Level	41	3
Secondary Level	542	421
Primary Level	1,259	528
Other (Casual/Temporary/Contract etc.)	38	317
Total	2,656	1,896

Salaries and Allowances for Revised Estimates 2022 are based on actual cadre as at 31.05.2022.

HEAD - 220 Department of Ayurveda

1 - Operational Activities

01 - Administration and Establishment Services

	Rs '000	
Category/Object/Item Description Code Co	2022	
Proje	Revised	
Sub Project Object Finance Co	Estimate	
Recurrent Expenditure	131,500	
Personal Emoluments	74,500	
1001 Salaries and Wages	47,000	
1002 Overtime and Holiday Payments	4,500	
1003 Other Allowances	23,000	
Travelling Expenses	3,000	
1101 Domestic	2,000	
1102 Foreign	1,000	
Supplies	14,750	
1201 Stationery and Office Requisites	5,000	
1202 Fuel	8,500	
1203 Diets and Uniforms	250	
1205 Other	1,000	
Maintenance Expenditure	5,600	
1301 Vehicles	4,000	
1302 Plant and Machinery	1,500	
1303 Buildings and Structures	100	
Services	25,200	
1401 Transport	1,000	
1402 Postal and Communication	2,500	
1403 Electricity and Water	4,500	
1404 Rents and Local Taxes	2,200	
1409 Other	15,000	
Transfers	8,450	
1503 Public Institutions (Personal Emoluments)	6,000	
1506 Property Loan Interest to Public	1,250	
Servants	1 200	
1509 Public Institutions (Other Operational Expenditure)	1,200	
Capital Expenditure	4,500	
Rehabilitation and Improvement of Capital Assets	2,500	
2001 Buildings and Structures	1,000	
2002 Plant, Machinery and Equipment	200	
2003 Vehicles	1,300	
Acquisition of Capital Assets	1,000	
2102 Furniture and Office Equipment	500	
2103 Plant, Machinery and Equipment	500	
Capacity Building	1,000	
2401 Staff Training	1,000	
Total Expenditure	136,000	
Total Financing		
Domestic	136,000	
11 Domestic Funds	136,000	

HEAD - 220 Department of Ayurveda

2 - Development Activities

02 - Curative Services

		Rs '000	
ಕ	हैं Category/Object/Item Description	2022	
Sub Project Object Item	Category/Object/Item Description	Revised	
Sub Pr Object Item	inar	Estimate	
- 0, O I	Recurrent Expenditure	1,387,000	
	Personal Emoluments	1,160,000	
1001	Salaries and Wages	713,000	
1002	Overtime and Holiday Payments	35,000	
1003	Other Allowances	412,000	
•	Travelling Expenses	1,000	
1101	Domestic	1,000	
	Supplies	114,400	
1202	Fuel	3,000	
1203	Diets and Uniforms	34,000	
1204	Medical Supplies	70,000	
1205	Other	7,400	
•	Maintenance Expenditure	3,200	
1301	Vehicles	500	
1302	Plant and Machinery	2,500	
1303	Buildings and Structures	200	
	Services	104,200	
1401	Transport	1,200	
1402	Postal and Communication	16,000	
1403	Electricity and Water	17,000	
1409	Other	70,000	
	Transfers	4,200	
1506	Property Loan Interest to Public	4,200	
	Servants		
	Capital Expenditure	15,900	
	Rehabilitation and Improvement of	12,900	
2001	Capital Assets	10,900	
2001	Buildings and Structures	1,000	
2002	Plant, Machinery and Equipment Vehicles	1,000	
2003		3,000	
2102	Acquisition of Capital Assets	2,000	
2102	Furniture and Office Equipment	1,000	
2103	Plant, Machinery and Equipment Total Expenditure	1,402,900	
Total Eige			
	mestic	1,402,900 1,402,900	
	mestic Funds	1,402,900	
DO	mesue rulius	1,102,900	

HEAD - 220 Department of Ayurveda 2 - Development Activities 03 - Research

		Rs '000
#	ਲੋ Category/Object/Item Description	2022
rojec t	O 9	Revised
Sub Project Object Item	Category/Object/Item Description	Estimate
S	Recurrent Expenditure	294,000
	Personal Emoluments	202,000
1001	Salaries and Wages	134,000
1002	Overtime and Holiday Payments	15,000
1003	Other Allowances	53,000
	Travelling Expenses	300
1101	Domestic	300
	Supplies	57,250
1202	Fuel	1,000
1203	Diets and Uniforms	8,750
1204	Medical Supplies	45,000
1205	Other	2,500
	Maintenance Expenditure	1,450
1301	Vehicles	350
1302	Plant and Machinery	1,000
1303	Buildings and Structures	100
	Services	32,000
1402	Postal and Communication	3,000
1403	Electricity and Water	7,000
1409	Other	22,000
	Transfers	1,000
1506	Property Loan Interest to Public	1,000
	Servants	
	Capital Expenditure	4,600
	Rehabilitation and Improvement of Capital Assets	2,000
2001	Buildings and Structures	1,600
2002	Plant, Machinery and Equipment	200
2003	Vehicles	200
	Acquisition of Capital Assets	1,100
2102	Furniture and Office Equipment	600
2103	Plant, Machinery and Equipment	500
008	Promotion and Conservation of	1,500
	Traditional Indigenous Medical	
	System	
2509	Other	1,500
	Total Expenditure	298,600
Total Finan		298,600
	mestic	298,600
11 Dor	mestic Funds	298,600

HEAD - 220 Department of Ayurveda

2 - Development Activities

04 - Education and Training

		Rs '000
#:	ਰੈ Category/Object/Item Description	2022
rojec t	8	Revised
Sub Project Object Item	Category/Object/Item Description	Estimate
S	Recurrent Expenditure	31,550
	Personal Emoluments	23,300
1001	Salaries and Wages	16,100
1002	Overtime and Holiday Payments	800
1003	Other Allowances	6,400
	Travelling Expenses	200
1101	Domestic	200
	Supplies	750
1202	Fuel	500
1203	Diets and Uniforms	50
1205	Other	200
	Maintenance Expenditure	200
1301	Vehicles	100
1302	Plant and Machinery	100
	Services	5,700
1402	Postal and Communication	500
1403	Electricity and Water	1,200
1409	Other	4,000
	Transfers	400
1506	Property Loan Interest to Public Servants	400
001	Grants to Medical Colleges	1,000
1508	Other	1,000
	Capital Expenditure	2,500
	Rehabilitation and Improvement of Capital Assets	500
2001	Buildings and Structures	500
	Acquisition of Capital Assets	1,000
2102	Furniture and Office Equipment	500
2103	Plant, Machinery and Equipment	500
	Capacity Building	1,000
2401	Staff Training	1,000
	Total Expenditure	34,050
Total Finar	<u>U</u>	34,050
	mestic	34,050
11 Doi	mestic Funds	34,050

HEAD - 220 Department of Ayurveda

2 - Development Activities

05 - Medicinal Plant Conservation

1001 Salaries and Wages 43,000 1002 Overtime and Holiday Payments 2,000 1003 Other Allowances 24,250 Travelling Expenses 200 1101 Domestic 200 Supplies 800 1202 Fuel 500 1205 Other 300 Maintenance Expenditure 350 1301 Vehicles 5 1302 Plant and Machinery 200 1303 Buildings and Structures 10,000 Services 10,200 1402 Postal and Communication 200 1403 Electricity and Water 1,000 1409 Other 9,000 Transfers 150 150 Property Loan Interest to Public 250 Servants 200 2,000 Rehabilitation and Improvement of Capital Assets 2,000 2001 Buildings and Structures 2,000 Acquisition			Rs '000
Recurrent Expenditure 80,950 Personal Emoluments 69,250 1001 Salaries and Wages 43,000 1002 Overtime and Holiday Payments 2,000 1003 Other Allowances 24,250 Travelling Expenses 200 1101 Domestic 200 Supplies 800 1202 Fuel 500 1205 Other 300 Maintenance Expenditure 350 1301 Vehicles 50 1302 Plant and Machinery 200 1303 Buildings and Structures 100 Services 10,200 1402 Postal and Communication 200 1403 Electricity and Water 1,000 1409 Other 9,000 Transfers 150 1506 Property Loan Interest to Public 150 Servants 200 2,000 Rehabilitation and Improvement of 2,000	ಕ	ਰੂੰ Category/Object/Item Description	2022
Recurrent Expenditure 80,950 Personal Emoluments 69,250 1001 Salaries and Wages 43,000 1002 Overtime and Holiday Payments 2,000 1003 Other Allowances 24,250 Travelling Expenses 200 1101 Domestic 200 Supplies 800 1202 Fuel 500 1205 Other 300 Maintenance Expenditure 350 1301 Vehicles 50 1302 Plant and Machinery 200 1303 Buildings and Structures 100 Services 10,200 1402 Postal and Communication 200 1403 Electricity and Water 1,000 1409 Other 9,000 Transfers 150 1506 Property Loan Interest to Public 150 Servants 200 2,000 Rehabilitation and Improvement of 2,000	rojec :t	O 93	Revised
Recurrent Expenditure 80,950 Personal Emoluments 69,250 1001 Salaries and Wages 43,000 1002 Overtime and Holiday Payments 2,000 1003 Other Allowances 24,250 Travelling Expenses 200 1101 Domestic 200 Supplies 800 1202 Fuel 500 1205 Other 300 Maintenance Expenditure 350 1301 Vehicles 50 1302 Plant and Machinery 200 1303 Buildings and Structures 100 Services 10,200 1402 Postal and Communication 200 1403 Electricity and Water 1,000 1409 Other 9,000 Transfers 150 1506 Property Loan Interest to Public 150 Servants 200 2,000 Rehabilitation and Improvement of 2,000	ub F Objec tem	inan	Estimate
Personal Emoluments 69,250 1001 Salaries and Wages 43,000 1002 Overtime and Holiday Payments 2,000 1003 Other Allowances 24,250 Travelling Expenses 200 1101 Domestic 200 Supplies 800 1202 Fuel 500 1205 Other 300 Maintenance Expenditure 330 1301 Vehicles 50 1302 Plant and Machinery 200 1303 Buildings and Structures 100 Services 10,200 1402 Postal and Communication 200 1403 Electricity and Water 1,000 1409 Other 9,000 Transfers 150 1506 Property Loan Interest to Public 150 Servants 2,000 Capital Expenditure 4,500 Rehabilitation and Improvement of 2,000 Capital	8 0 1		80,950
1001 Salaries and Wages 43,000 1002 Overtime and Holiday Payments 2,000 1003 Other Allowances 24,250 Travelling Expenses 200 1101 Domestic 200 Supplies 800 1202 Fuel 500 1205 Other 300 Maintenance Expenditure 350 1301 Vehicles 50 1302 Plant and Machinery 200 1303 Buildings and Structures 10,200 Services 10,200 1402 Postal and Communication 200 1403 Electricity and Water 1,000 1409 Other 9,000 Transfers 150 150 Property Loan Interest to Public 250 2001 Buildings and Structures 4,500 Rehabilitation and Improvement of Capital Assets 2,000 2001 Buildings and Structures 2,000 2105		_	69,250
1002	1001	Salaries and Wages	43,000
1003 Other Allowances 24,250 Travelling Expenses 200 1101 Domestic 200 Supplies 800 1202 Fuel 500 1205 Other 300 Maintenance Expenditure 350 1301 Vehicles 50 1302 Plant and Machinery 200 1303 Buildings and Structures 100 Services 10,200 1402 Postal and Communication 200 1403 Electricity and Water 1,000 1409 Other 9,000 Transfers 150 1506 Property Loan Interest to Public 150 Servants 2,000 Rehabilitation and Improvement of 2,000 Capital Expenditure 4,500 Rehabilitation and Improvements 500 2105 Land and Land Improvements 500 001 Promotion of Medicinal Plant 1,500	1002	9	2,000
1101 Domestic 200 Supplies 800 1202 Fuel 500 1205 Other 300 Maintenance Expenditure 350 1301 Vehicles 50 1302 Plant and Machinery 200 1303 Buildings and Structures 100 Services 10,200 1402 Postal and Communication 200 1403 Electricity and Water 1,000 1409 Other 9,000 Transfers 150 1506 Property Loan Interest to Public Servants 150 Capital Expenditure 4,500 Rehabilitation and Improvement of Capital Assets 2,000 Acquisition of Capital Assets 500 2105 Land and Land Improvements 500 001 Promotion of Medicinal Plant 1,500 002 New Village Level Osu Govi Programme /for youth 500 Total Expenditure 85,450	1003	2 2	24,250
1101 Domestic 200 Supplies 800 1202 Fuel 500 1205 Other 300 Maintenance Expenditure 350 1301 Vehicles 50 1302 Plant and Machinery 200 1303 Buildings and Structures 100 Services 10,200 1402 Postal and Communication 200 1403 Electricity and Water 1,000 1409 Other 9,000 Transfers 150 1506 Property Loan Interest to Public Servants 150 Capital Expenditure 4,500 Rehabilitation and Improvement of Capital Assets 2,000 Acquisition of Capital Assets 500 2105 Land and Land Improvements 500 001 Promotion of Medicinal Plant 1,500 002 New Village Level Osu Govi Programme /for youth 500 Total Expenditure 85,450		Travelling Expenses	200
1202 Fuel 500 1205 Other 300 Maintenance Expenditure 350 1301 Vehicles 50 1302 Plant and Machinery 200 1303 Buildings and Structures 100 Services 10,200 1402 Postal and Communication 200 1403 Electricity and Water 1,000 1409 Other 9,000 Transfers 150 1506 Property Loan Interest to Public 150 Servants 150 Capital Expenditure 4,500 Rehabilitation and Improvement of 2,000 Capital Assets 2,000 Acquisition of Capital Assets 500 2105 Land and Land Improvements 500 001 Promotion of Medicinal Plant 1,500 2509 Other 1,500 002 New Village Level Osu Govi Programme /for youth 500 Total Expenditure 85,450	1101	Domestic	200
1202 Fuel 500 1205 Other 300 Maintenance Expenditure 350 1301 Vehicles 50 1302 Plant and Machinery 200 1303 Buildings and Structures 100 Services 10,200 1402 Postal and Communication 200 1403 Electricity and Water 1,000 1409 Other 9,000 Transfers 150 1506 Property Loan Interest to Public 150 Servants 150 Capital Expenditure 4,500 Rehabilitation and Improvement of 2,000 Capital Assets 2,000 Acquisition of Capital Assets 500 2105 Land and Land Improvements 500 001 Promotion of Medicinal Plant 1,500 2509 Other 1,500 002 New Village Level Osu Govi Programme /for youth 500 Total Expenditure 85,450		Supplies	800
Maintenance Expenditure 350 1301 Vehicles 50 1302 Plant and Machinery 200 1303 Buildings and Structures 100 Services 10,200 1402 Postal and Communication 200 1403 Electricity and Water 1,000 1409 Other 9,000 Transfers 150 1506 Property Loan Interest to Public 150 Servants 150 Rehabilitation and Improvement of Capital Assets 2,000 Capital Expenditure 4,500 Rehabilitation and Improvement of Capital Assets 2,000 2001 Buildings and Structures 2,000 Acquisition of Capital Assets 500 2105 Land and Land Improvements 500 001 Promotion of Medicinal Plant 1,500 2509 Other 1,500 002 New Village Level Osu Govi Programme /for youth 500 2020 Development Assistance 500	1202		500
1301 Vehicles 50 1302 Plant and Machinery 200 1303 Buildings and Structures 100 Services 10,200 1402 Postal and Communication 200 1403 Electricity and Water 1,000 1409 Other 9,000 Transfers 150 1506 Property Loan Interest to Public Servants 150 Rehabilitation and Improvement of Capital Assets 2,000 Rehabilitation and Improvement of Capital Assets 2,000 Acquisition of Capital Assets 500 2105 Land and Land Improvements 500 001 Promotion of Medicinal Plant 1,500 2509 Other 1,500 002 New Village Level Osu Govi Programme /for youth 500 Total Expenditure 85,450 Total Expenditure 85,450 Total Expenditure 85,450	1205	Other	300
1301 Vehicles 50 1302 Plant and Machinery 200 1303 Buildings and Structures 100 Services 10,200 1402 Postal and Communication 200 1403 Electricity and Water 1,000 1409 Other 9,000 Transfers 150 1506 Property Loan Interest to Public Servants 150 Rehabilitation and Improvement of Capital Assets 2,000 Rehabilitation and Improvement of Capital Assets 2,000 Acquisition of Capital Assets 500 2105 Land and Land Improvements 500 001 Promotion of Medicinal Plant 1,500 2509 Other 1,500 002 New Village Level Osu Govi Programme /for youth 500 Total Expenditure 85,450 Total Expenditure 85,450 Total Expenditure 85,450		Maintenance Expenditure	350
1303 Buildings and Structures 100 Services 10,200 1402 Postal and Communication 200 1403 Electricity and Water 1,000 1409 Other 9,000 Transfers 150 Property Loan Interest to Public Servants 150 Capital Expenditure 4,500 Rehabilitation and Improvement of Capital Assets 2,000 Acquisition of Capital Assets 500 2105 Land and Land Improvements 500 001 Promotion of Medicinal Plant 1,500 002 New Village Level Osu Govi Programme /for youth 500 202 Development Assistance 500 Total Expenditure 85,450 Total Financing 85,450 Domestic 85,450	1301		50
Services 10,200 1402 Postal and Communication 200 1403 Electricity and Water 1,000 1409 Other 9,000 Transfers 150 1506 Property Loan Interest to Public Servants 150 Capital Expenditure 4,500 Rehabilitation and Improvement of Capital Assets 2,000 Capital Assets 500 2001 Buildings and Structures 2,000 Acquisition of Capital Assets 500 2105 Land and Land Improvements 500 001 Promotion of Medicinal Plant 1,500 2509 Other 1,500 002 New Village Level Osu Govi Programme /for youth 500 2202 Development Assistance 500 Total Expenditure 85,450 Total Financing 85,450 Domestic 85,450	1302	Plant and Machinery	200
1402 Postal and Communication 200 1403 Electricity and Water 1,000 1409 Other 9,000 Transfers 150 1506 Property Loan Interest to Public Servants 150 Capital Expenditure 4,500 Rehabilitation and Improvement of Capital Assets 2,000 Acquisition of Capital Assets 500 2001 Buildings and Structures 2,000 Acquisition of Capital Assets 500 2105 Land and Land Improvements 500 001 Promotion of Medicinal Plant 1,500 2509 Other 1,500 002 New Village Level Osu Govi Programme /for youth 500 2202 Development Assistance 500 Total Expenditure 85,450 Total Financing 85,450 Domestic	1303	Buildings and Structures	100
1403 Electricity and Water 1,000 1409 Other 9,000 Transfers 150 1506 Property Loan Interest to Public Servants 150 Capital Expenditure 4,500 Rehabilitation and Improvement of Capital Assets 2,000 Acquisition of Capital Assets 500 2105 Land and Land Improvements 500 001 Promotion of Medicinal Plant 1,500 2509 Other 1,500 002 New Village Level Osu Govi Programme /for youth 500 Total Expenditure 85,450 Total Expenditure 85,450 Total Financing 85,450 Domestic		Services	10,200
1409 Other 9,000 Transfers 150 Property Loan Interest to Public Servants 150 Capital Expenditure 4,500 Rehabilitation and Improvement of Capital Assets 2,000 Acquisition of Capital Assets 500 2105 Land and Land Improvements 500 001 Promotion of Medicinal Plant 1,500 2509 Other 1,500 002 New Village Level Osu Govi Programme /for youth 500 2202 Development Assistance 500 Total Expenditure 85,450 Total Financing 85,450 Domestic 85,450	1402	Postal and Communication	200
Transfers 150 Property Loan Interest to Public Servants 150 Capital Expenditure 4,500 Rehabilitation and Improvement of Capital Assets 2,000 Acquisition of Capital Assets 500 2105 Land and Land Improvements 500 001 Promotion of Medicinal Plant 1,500 2509 Other 1,500 002 New Village Level Osu Govi Programme /for youth 500 2202 Development Assistance 500 Total Expenditure 85,450 Total Financing 85,450 Domestic 85,450	1403	Electricity and Water	1,000
1506 Property Loan Interest to Public Servants 150	1409	Other	9,000
Servants Servants		Transfers	150
Capital Expenditure 4,500 Rehabilitation and Improvement of Capital Assets 2,000 2001 Buildings and Structures 2,000 Acquisition of Capital Assets 500 2105 Land and Land Improvements 500 001 Promotion of Medicinal Plant 1,500 2509 Other 1,500 002 New Village Level Osu Govi Programme /for youth 500 2202 Development Assistance 500 Total Expenditure 85,450 Total Financing 85,450 Domestic 85,450	1506	Property Loan Interest to Public	150
Rehabilitation and Improvement of Capital Assets 2,000 2001 Buildings and Structures 2,000 Acquisition of Capital Assets 500 2105 Land and Land Improvements 500 001 Promotion of Medicinal Plant 1,500 2509 Other 1,500 002 New Village Level Osu Govi Programme /for youth 500 2202 Development Assistance 500 Total Expenditure 85,450 Total Financing 85,450 Domestic 85,450		Servants	
Capital Assets 2001 Buildings and Structures 2,000 Acquisition of Capital Assets 500 2105 Land and Land Improvements 500 001 Promotion of Medicinal Plant 1,500 2509 Other 1,500 002 New Village Level Osu Govi Programme /for youth 500 2202 Development Assistance 500 Total Expenditure 85,450 Total Financing 85,450 Domestic 85,450			
Acquisition of Capital Assets 500 2105 Land and Land Improvements 500 001 Promotion of Medicinal Plant 1,500 2509 Other 1,500 002 New Village Level Osu Govi Programme /for youth 500 2202 Development Assistance 500 Total Expenditure 85,450 Total Financing 85,450 Domestic 85,450			2,000
2105 Land and Land Improvements 500 001 Promotion of Medicinal Plant 1,500 2509 Other 1,500 002 New Village Level Osu Govi Programme /for youth 500 2202 Development Assistance 500 Total Expenditure 85,450 Total Financing 85,450 Domestic 85,450	2001	Buildings and Structures	2,000
001 Promotion of Medicinal Plant 1,500 2509 Other 1,500 002 New Village Level Osu Govi Programme /for youth 500 2202 Development Assistance 500 Total Expenditure 85,450 Total Financing 85,450 Domestic 85,450		Acquisition of Capital Assets	500
2509 Other 1,500 002 New Village Level Osu Govi Programme /for youth 500 2202 Development Assistance 500 Total Expenditure 85,450 Total Financing Domestic 85,450	2105	Land and Land Improvements	500
002New Village Level Osu Govi Programme /for youth5002202Development Assistance500Total Expenditure85,450Total Financing85,450Domestic85,450	001	Promotion of Medicinal Plant	1,500
Programme / for youth 2202 Development Assistance 500 Total Expenditure 85,450 Total Financing 85,450 Domestic 85,450	2509	Other	1,500
Total Expenditure 85,450 Total Financing 85,450 Domestic 85,450	002		500
Total Financing 85,450 Domestic 85,450	2202	-	500
Domestic 85,450		Total Expenditure	85,450
	Total Fina	ncing	85,450
11 Domestic Funds 85,450	Do	mestic	85,450
	11 Do	mestic Funds	85,450



REVISED ESTIMATES 2022

Ministry of Foreign Affairs

Key Functions

Formulation, implementation, monitoring and evaluation of policies, programmes and projects, in relation to the subject of Foreign Affairs, and those subjects that come under the purview of Departments, Statutory Institutions and Public Corporations under the purview of the Ministry.

Provision of public services under the purview of the Ministry in an efficient and people friendly manner

Reforming all systems and procedures using modern management techniques and technology, thus ensuring that the functions of the Ministry are fulfilled while eliminating corruption and waste.

Maintenance of diplomatic relations with foreign countries broadening the cooperation of Sri Lanka as an active member internationally thereby stabilizing the good image of Sri Lanka abroad.

Adoption of necessary measures to widen international cooperation in accordance with national policies, coordination and provision of necessary advice to the government.

Responding appropriately to counteract adverse propaganda affecting the good image of Sri Lanka and stabilize the image of Sri Lanka.

Active engagement with international and regional associations of political, economic, environmental, social and cultural cooperation.

Maintenance of diplomatic relations with foreign countries, and conduct negotiations in relation to treaties, agreements and conventions

Provision of diplomatic immunities and privileges.

Provision of necessary assistance to relevant Ministries and Institutions for the promotion of external trade, investment, tourism, employment and external financial relations.

Consolidating foreign relations required for the protection of territorial integrity and maritime rights of Sri Lanka.

Adoption of necessary measures related to the welfare of Sri Lankan residents in foreign countries.

Coordinating the affairs of non-governmental organizations within the national policy framework thereby providing opportunities to contribute to the country's development process.

Statutory Boards / State Owned Enterprises

Diplomatic Missions in abroad

National Oceanic Affairs Committee Secretariat

Lakshman Kadirgamar Institute for International Relations and Strategic Studies

Ministry of Foreign Affairs Summary

Rs '000

Description 2022 Revised Estimate Recurrent Expenditure 17,393,010 Personal Emoluments 10,893,790 Salaries and Wages 3,098,300 Other Allowances 7,630,620 Travelling Expenses 785,310 Domestic 65,790 Foreign 719,520 Supplies 313,760 Stationery and Office Requisites 85,710 Fuel 207,850 Diets and Uniforms 6,750 Other 13,450 Maintenance Expenditure 322,640 Vehicles 185,900 Plant and Machinery 64,240 Buildings and Structures 72,500 Services 4,224,920 Transport 127,050 Postal and Communication 443,730 Electricity and Water 333,630 Rents and Local Taxes 2,795,000 Interest Payment for Leased 15,000 Vehicles 56,800 Other 453,710 Transfers 807,470<		16 000
Recurrent Expenditure 17,393,010 Personal Emoluments 10,983,790 Salaries and Wages 3,098,300 Overtime and Holiday Payments 164,870 Other Allowances 7,630,620 Travelling Expenses 785,310 Domestic 65,790 Foreign 719,520 Supplies 313,760 Stationery and Office Requisites 85,710 Fuel 207,850 Diets and Uniforms 6,750 Other 13,450 Maintenance Expenditure 322,60 Vehicles 185,900 Plant and Machinery 64,240 Buildings and Structures 72,500 Services 4,224,920 Transport 127,050 Postal and Communication 443,730 Electricity and Water 333,630 Rents and Local Taxes 2,795,000 Interest Payment for Leased 15,000 Vehicles 56,800 Lease Rental for Vehicles procured 20,400 Under Operational Leasing <	Description	
Recurrent Expenditure 17,393,010 Personal Emoluments 10,893,790 Salaries and Wages 3,098,300 Overtime and Holiday Payments 7,630,620 Travelling Expenses 78,310 Domestic 65,790 Foreign 719,520 Supplies 313,760 Stationery and Office Requisites 85,710 Fuel 207,850 Diets and Uniforms 6,750 Other 13,1450 Maintenance Expenditure 322,640 Vehicles 185,900 Plant and Machinery 64,240 Buildings and Structures 27,2500 Services 4,224,920 Transport 127,050 Postal and Communication 443,730 Electricity and Water 333,630 Rents and Local Taxes 2,795,000 Interest Payment for Leased 15,000 Vehicles 15,000 Lease Rental for Vehicles procured 56,800 Under Operational Leasing 6,600 Other 453,710<		
Personal Emoluments 10,893,790 Salaries and Wages 3,098,300 Overtime and Holiday Payments 16,4870 Other Allowances 76,500,620 Travelling Expenses 785,310 Domestic 65,790 Foreign 719,520 Supplies 313,760 Stationery and Office Requisites 85,710 Fuel 207,850 Diets and Uniforms 6,750 Other 13,450 Maintenance Expenditure 322,640 Vehicles 185,900 Plant and Machinery 46,240 Buildings and Structures 72,500 Services 4,224,920 Transport 127,050 Postal and Communication 443,730 Electricity and Water 333,630 Rents and Local Taxes 2,795,000 Interest Payment for Leased 15,000 Vehicles 15,000 Lease Rental for Vehicles procured 56,800 Other 433,710 Transfers 807,470 <tr< td=""><td></td><td>Estimate</td></tr<>		Estimate
Personal Emoluments 10,893,790 Salaries and Wages 3,098,300 Overtime and Holiday Payments 16,4870 Other Allowances 76,500,620 Travelling Expenses 785,310 Domestic 65,790 Foreign 719,520 Supplies 313,760 Stationery and Office Requisites 85,710 Fuel 207,850 Diets and Uniforms 6,750 Other 13,450 Maintenance Expenditure 322,640 Vehicles 185,900 Plant and Machinery 46,240 Buildings and Structures 72,500 Services 4,224,920 Transport 127,050 Postal and Communication 443,730 Electricity and Water 333,630 Rents and Local Taxes 2,795,000 Interest Payment for Leased 15,000 Vehicles 15,000 Lease Rental for Vehicles procured 56,800 Other 433,710 Transfers 807,470 <tr< td=""><td>Recurrent Expenditure</td><td>17 393 010</td></tr<>	Recurrent Expenditure	17 393 010
Salaries and Wages 3,098,300 Overtime and Holiday Payments 164,870 Other Allowances 7,630,620 Travelling Expenses 785,310 Domestic 65,790 Foreign 719,520 Supplies 313,760 Stationery and Office Requisites 85,711 Fuel 207,850 Diets and Uniforms 6,750 Other 13,450 Maintenance Expenditure 322,640 Vehicles 185,900 Plant and Machinery 64,240 Buildings and Structures 72,500 Services 4,224,920 Transport 127,050 Postal and Communication 443,730 Electricity and Water 333,630 Rents and Local Taxes 2,795,000 Interest Payment for Leased 15,000 Vehicles 15,000 Lease Rental for Vehicles procured 45,871 Under Operational Leasing 56,800 Other 453,710 Transfers 80,7470 <t< td=""><td></td><td></td></t<>		
Overtime and Holiday Payments Other Allowances 7,630,620 Travelling Expenses 785,310 Domestic 6,7590 Foreign 719,520 Supplies 313,760 Stationery and Office Requisites 85,710 Fuel 207,850 Diets and Uniforms 6,750 Other 13,450 Maintenance Expenditure 322,640 Vehicles 15,900 Plant and Machinery 64,240 Buildings and Structures 72,500 Services 4,224,920 Transport 127,500 Postal and Communication 443,730 Electricity and Water 333,630 Rents and Local Taxes 2,795,000 Interest Payment for Leased 15,000 Vehicles 15,000 Lease Rental for Vehicles procured 6,800 Under Operational Leasing 6,680 Other 453,710 Transfers 80,747 Retirement Benefits 6,500 Public Institutions (Personal 8,300<	Salaries and Wages	
Other Allowances 7,630,620 Travelling Expenses 785,310 Domestic 65,790 Foreign 719,520 Supplies 313,760 Stationery and Office Requisites 85,710 Fuel 207,850 Diets and Uniforms 6,750 Other 13,450 Maintenance Expenditure 322,640 Vehicles 185,900 Plant and Machinery 64,240 Buildings and Structures 72,500 Services 4,224,920 Transport 127,050 Postal and Communication 443,730 Electricity and Water 333,630 Rents and Local Taxes 2,795,000 Interest Payment for Leased 15,000 Vehicles 15,000 Lease Rental for Vehicles procured 15,000 Under Operational Leasing 66,800 Other 433,710 Transfers 807,470 Retirement Benefits 63,000 Public Institutions (Personal Emoluments) 8,300 <td></td> <td></td>		
Travelling Expenses 785,310 Domestic 65,790 Foreign 719,520 Supplies 313,760 Stationery and Office Requisites 85,710 Fuel 207,850 Diets and Uniforms 6,750 Other 13,450 Maintenance Expenditure 322,640 Vehicles 185,900 Plant and Machinery 64,240 Buildings and Structures 72,500 Services 4,224,920 Transport 127,050 Postal and Communication 443,730 Electricity and Water 333,630 Rents and Local Taxes 2,795,000 Interest Payment for Leased 15,000 Vehicles 15,000 Lease Rental for Vehicles procured 56,800 Other 453,710 Transfers 807,470 Retirement Benefits 63,600 Public Institutions (Personal 32,100 Emoluments 32,00 Subscriptions and Contributions Fee 650,100	• •	
Domestic Foreign 719,520	Travelling Expenses	
Foreign 719,520 Supplies 313,60 Stationery and Office Requisites 85,710 Fuel 207,850 Diets and Uniforms 6,750 Other 13,450 Maintenance Expenditure 322,640 Vehicles 185,900 Plant and Machinery 64,240 Buildings and Structures 72,500 Services 4,224,920 Transport 127,050 Postal and Communication 443,730 Electricity and Water 333,630 Rents and Local Taxes 2,795,000 Interest Payment for Leased 15,000 Vehicles 15,000 Lease Rental for Vehicles procured 56,800 Under Operational Leasing 56,800 Other 453,710 Transfers 807,470 Retirement Benefits 63,600 Public Institutions (Personal 32,100 Emoluments) 32,100 Subscriptions and Contributions Fee 650,100 Property Loan Interest to Public	0 1	
Supplies 313,760 Stationery and Office Requisites 85,710 Fuel 207,850 Diets and Uniforms 6,750 Other 13,450 Maintenance Expenditure 322,640 Vehicles 185,900 Plant and Machinery 64,240 Buildings and Structures 72,500 Services 4,224,920 Transport 127,050 Postal and Communication 443,730 Electricity and Water 33,630 Rents and Local Taxes 2,795,000 Interest Payment for Leased 15,000 Vehicles 15,000 Lease Rental for Vehicles procured 56,800 Under Operational Leasing 56,800 Other 453,710 Transfers 807,470 Retirement Benefits 63,600 Public Institutions (Personal 32,100 Emoluments) 32,100 Subscriptions and Contributions Fee 650,100 Property Loan Interest to Public 8,300 Servants 9	Foreign	
Stationery and Office Requisites 85,710 Fuel 207,850 Diets and Uniforms 6,750 Other 13,450 Maintenance Expenditure 322,640 Vehicles 185,900 Plant and Machinery 64,240 Buildings and Structures 72,500 Services 4,224,220 Transport 127,050 Postal and Communication 443,730 Electricity and Water 333,630 Rents and Local Taxes 2,795,000 Interest Payment for Leased 15,000 Vehicles 2,795,000 Interest Payment for Leased 15,000 Vehicles 2,795,000 Interest Payment for Leased 56,800 Other 453,710 Transfers 807,470 Retirement Benefits 63,600 Public Institutions (Personal 32,100 Emoluments) 8,300 Subscriptions and Contributions Fee 650,100 Property Loan Interest to Public 8,300 Servants 9		
Fuel 207,850 Diets and Uniforms 6,750 Other 13,450 Maintenance Expenditure 322,640 Vehicles 185,900 Plant and Machinery 64,240 Buildings and Structures 72,500 Services 4,224,920 Transport 127,050 Postal and Communication 443,730 Electricity and Water 333,630 Rents and Local Taxes 2,795,000 Interest Payment for Leased 15,000 Vehicles 15,000 Lease Rental for Vehicles procured 56,800 Under Operational Leasing 453,710 Other 453,710 Transfers 807,470 Retirement Benefits 63,600 Public Institutions (Personal Emoluments) 32,100 Subscriptions and Contributions Fee 650,100 Property Loan Interest to Public Servants 8,300 Other 43,920 Public Institutions (Other Operational Expenditure) 9,450 Other Recurrent Expenditure 45,120 <		
Diets and Uniforms 6,750 Other 13,450 Maintenance Expenditure 322,640 Vehicles 185,900 Plant and Machinery 64,249 Buildings and Structures 72,500 Services 4,224,920 Transport 127,050 Postal and Communication 443,730 Electricity and Water 333,630 Rents and Local Taxes 2,795,000 Interest Payment for Leased 15,000 Vehicles 15,000 Lease Rental for Vehicles procured 56,800 Under Operational Leasing 453,710 Other 453,710 Transfers 807,470 Retirement Benefits 63,600 Public Institutions (Personal Emoluments) 32,100 Subscriptions and Contributions Fee 650,100 Property Loan Interest to Public Servants 8,300 Other 43,920 Public Institutions (Other 9,450 Operational Expenditure 45,120 Other Recurrent Expenditure 45,120	· · · · · · · · · · · · · · · · · · ·	
Other 13,450 Maintenance Expenditure 322,640 Vehicles 185,900 Plant and Machinery 64,240 Buildings and Structures 72,500 Services 4,224,920 Transport 127,050 Postal and Communication 443,730 Electricity and Water 333,630 Rents and Local Taxes 2,795,000 Interest Payment for Leased 15,000 Vehicles 15,000 Lease Rental for Vehicles procured 15,000 Under Operational Leasing 56,800 Other 453,710 Transfers 807,470 Retirement Benefits 63,600 Public Institutions (Personal 32,100 Emoluments) 32,100 Subscriptions and Contributions Fee 650,100 Property Loan Interest to Public 8,300 Other 43,920 Public Institutions (Other 9,450 Other 45,120 Losses and Write Off 44,420 Implementation of the Official <td>Diets and Uniforms</td> <td></td>	Diets and Uniforms	
Maintenance Expenditure 322,640 Vehicles 185,900 Plant and Machinery 64,240 Buildings and Structures 72,500 Services 4,222,920 Transport 127,050 Postal and Communication 443,730 Electricity and Water 333,630 Rents and Local Taxes 2,795,000 Interest Payment for Leased 15,000 Vehicles 56,800 Lease Rental for Vehicles procured 15,000 Under Operational Leasing 56,800 Other 453,710 Transfers 807,470 Retirement Benefits 63,600 Public Institutions (Personal 32,100 Emoluments) 32,100 Subscriptions and Contributions Fee 650,100 Property Loan Interest to Public 8,300 Servants 0ther Other 43,920 Public Institutions (Other 9,450 Operational Expenditure 45,120 Losses and Write Off 44,420 Implementation	Other	
Vehicles 185,900 Plant and Machinery 64,240 Buildings and Structures 72,500 Services 4,224,920 Transport 127,050 Postal and Communication 443,730 Electricity and Water 333,630 Rents and Local Taxes 2,795,000 Interest Payment for Leased 15,000 Vehicles 15,000 Lease Rental for Vehicles procured 56,800 Under Operational Leasing 56,800 Other 453,710 Transfers 807,470 Retirement Benefits 63,600 Public Institutions (Personal 32,100 Emoluments) 32,100 Subscriptions and Contributions Fee 650,100 Property Loan Interest to Public 8,300 Servants 8,300 Other 43,920 Public Institutions (Other 9,450 Other Recurrent Expenditure 45,120 Losses and Write Off 44,420 Implementation of the Official 700 Languag	Maintenance Expenditure	
Plant and Machinery 64,240 Buildings and Structures 72,500 Services 4,224,920 Transport 127,050 Postal and Communication 443,730 Electricity and Water 333,630 Rents and Local Taxes 2,795,000 Interest Payment for Leased 15,000 Vehicles 15,000 Lease Rental for Vehicles procured 453,710 Under Operational Leasing 56,800 Other 453,710 Transfers 807,470 Retirement Benefits 63,600 Public Institutions (Personal 32,100 Emoluments) 32,100 Subscriptions and Contributions Fee 650,100 Property Loan Interest to Public 8,300 Servants 8,300 Other 43,920 Public Institutions (Other 9,450 Other Recurrent Expenditure 45,120 Losses and Write Off 44,420 Implementation of the Official 700 Languages Policy 467,000 <t< td=""><td>-</td><td></td></t<>	-	
Buildings and Structures 72,500 Services 4,224,920 Transport 127,050 Postal and Communication 443,730 Electricity and Water 333,630 Rents and Local Taxes 2,795,000 Interest Payment for Leased Vehicles 15,000 Vehicles 453,710 Lease Rental for Vehicles procured Under Operational Leasing 56,800 Other 453,710 Transfers 807,470 Retirement Benefits 63,600 Public Institutions (Personal Emoluments) 32,100 Subscriptions and Contributions Fee 650,100 Property Loan Interest to Public Servants 8,300 Other 43,920 Public Institutions (Other Operational Expenditure) 9,450 Other Recurrent Expenditure 45,120 Losses and Write Off 44,420 Implementation of the Official Languages Policy 700 Capital Expenditure 467,000 Rehabilitation and Improvement of Capital Assets 353,900 Buildings and Structures 297,200 Plant,	Plant and Machinery	
Services 4,224,920 Transport 127,050 Postal and Communication 443,730 Electricity and Water 333,630 Rents and Local Taxes 2,795,000 Interest Payment for Leased Vehicles 15,000 Vehicles 56,800 Lease Rental for Vehicles procured Under Operational Leasing Other 453,710 Transfers 807,470 Retirement Benefits 63,600 Public Institutions (Personal Emoluments) 32,100 Subscriptions and Contributions Fee 650,100 Property Loan Interest to Public Servants 8,300 Other 43,920 Public Institutions (Other Operational Expenditure) 9,450 Other Recurrent Expenditure 45,120 Losses and Write Off 44,420 Implementation of the Official Languages Policy 700 Capital Expenditure 467,000 Rehabilitation and Improvement of Capital Assets 353,900 Buildings and Structures 297,200 Plant, Machinery and Equipment 22,900	•	
Transport 127,050 Postal and Communication 443,730 Electricity and Water 333,630 Rents and Local Taxes 2,795,000 Interest Payment for Leased Vehicles 15,000 Lease Rental for Vehicles procured Under Operational Leasing Other 453,710 Transfers 807,470 Retirement Benefits 63,600 Public Institutions (Personal Emoluments) 32,100 Enoluments) 32,100 Property Loan Interest to Public Servants Other 43,920 Public Institutions (Other Operational Expenditure) 9,450 Other Recurrent Expenditure 45,120 Implementation of the Official Languages Policy 700 Capital Expenditure 467,000 Rehabilitation and Improvement of Capital Assets 9,300 Plant, Machinery and Equipment 22,900		
Postal and Communication 443,730 Electricity and Water 333,630 Rents and Local Taxes 2,795,000 Interest Payment for Leased Vehicles Lease Rental for Vehicles procured Under Operational Leasing Other 453,710 Transfers 807,470 Retirement Benefits 63,600 Public Institutions (Personal Emoluments) Subscriptions and Contributions Fee 650,100 Property Loan Interest to Public Servants Other 43,920 Public Institutions (Other Operational Expenditure) Other Recurrent Expenditure Losses and Write Off 44,420 Implementation of the Official Languages Policy Capital Expenditure 467,000 Rehabilitation and Improvement of Capital Assets 297,200 Plant, Machinery and Equipment 22,900	Transport	
Electricity and Water 333,630 Rents and Local Taxes 2,795,000 Interest Payment for Leased Vehicles 15,000 Lease Rental for Vehicles procured Under Operational Leasing Other 453,710 Transfers 807,470 Retirement Benefits 63,600 Public Institutions (Personal Emoluments) 32,100 Subscriptions and Contributions Fee 650,100 Property Loan Interest to Public 8,300 Servants 0ther 43,920 Public Institutions (Other Operational Expenditure) 9,450 Other Recurrent Expenditure 45,120 Losses and Write Off 44,420 Implementation of the Official Languages Policy Capital Expenditure 467,000 Rehabilitation and Improvement of Capital Assets 297,200 Plant, Machinery and Equipment 22,900	-	
Rents and Local Taxes Interest Payment for Leased Vehicles Lease Rental for Vehicles procured Under Operational Leasing Other Transfers Retirement Benefits Public Institutions (Personal Emoluments) Subscriptions and Contributions Fee Property Loan Interest to Public Servants Other Other Other Other Other Assayo Other Capital Expenditure Rehabilitation and Improvement of Capital Assets Bushow Bushow Assayo Capital Assets Bushow Bushow Assayo Assay	Electricity and Water	
Interest Payment for Leased Vehicles Lease Rental for Vehicles procured Under Operational Leasing Other Transfers Retirement Benefits 63,600 Public Institutions (Personal Emoluments) Subscriptions and Contributions Fee Property Loan Interest to Public Servants Other Other Public Institutions (Other Operational Expenditure) Other Recurrent Expenditure Losses and Write Off Implementation of the Official Languages Policy Capital Expenditure Rehabilitation and Improvement of Capital Assets Buildings and Structures Plant, Machinery and Equipment 56,800 56,8	•	
Vehicles Lease Rental for Vehicles procured Under Operational Leasing Other Transfers Retirement Benefits Public Institutions (Personal Emoluments) Subscriptions and Contributions Fee Property Loan Interest to Public Servants Other Operational Expenditure Other Recurrent Expenditure Losses and Write Off Implementation of the Official Languages Policy Capital Expenditure Redirement Benefits 63,600 807,470 80	Interest Payment for Leased	
Under Operational Leasing Other Other 453,710 Transfers Retirement Benefits 63,600 Public Institutions (Personal Emoluments) Subscriptions and Contributions Fee Property Loan Interest to Public Servants Other Public Institutions (Other Operational Expenditure) Other Recurrent Expenditure Losses and Write Off Languages Policy Capital Expenditure Capital Assets Buildings and Structures Buildings and Structures Plant, Machinery and Equipment 22,900		15,000
Other 453,710 Transfers 807,470 Retirement Benefits 63,600 Public Institutions (Personal Emoluments) Subscriptions and Contributions Fee 650,100 Property Loan Interest to Public 8,300 Servants Other 43,920 Public Institutions (Other 9,450 Operational Expenditure) Other Recurrent Expenditure Losses and Write Off 44,420 Implementation of the Official Languages Policy Capital Expenditure 467,000 Rehabilitation and Improvement of Capital Assets Buildings and Structures 297,200 Plant, Machinery and Equipment 22,900	Lease Rental for Vehicles procured	54 800
Transfers 807,470 Retirement Benefits 63,600 Public Institutions (Personal 32,100 Emoluments) 32,100 Subscriptions and Contributions Fee 650,100 Property Loan Interest to Public 8,300 Other 43,920 Public Institutions (Other 9,450 Operational Expenditure) 9,450 Other Recurrent Expenditure 45,120 Losses and Write Off 44,420 Implementation of the Official Languages Policy 700 Capital Expenditure 467,000 Rehabilitation and Improvement of Capital Assets 912,900 Plant, Machinery and Equipment 22,900	Under Operational Leasing	30,800
Retirement Benefits 63,600 Public Institutions (Personal 32,100 Emoluments) 32,100 Subscriptions and Contributions Fee 650,100 Property Loan Interest to Public 8,300 Other 43,920 Public Institutions (Other 9,450 Operational Expenditure) 9,450 Other Recurrent Expenditure 45,120 Losses and Write Off 44,420 Implementation of the Official 21 Anguages Policy 700 Capital Expenditure 467,000 Rehabilitation and Improvement of Capital Assets Buildings and Structures 297,200 Plant, Machinery and Equipment 22,900		453,710
Public Institutions (Personal Emoluments) Subscriptions and Contributions Fee 650,100 Property Loan Interest to Public 8,300 Other 43,920 Public Institutions (Other 9,450 Operational Expenditure) Other Recurrent Expenditure 45,120 Losses and Write Off 44,420 Implementation of the Official 21 anguages Policy Capital Expenditure 467,000 Rehabilitation and Improvement of Capital Assets Buildings and Structures 297,200 Plant, Machinery and Equipment 22,900		807,470
Emoluments) Subscriptions and Contributions Fee 650,100 Property Loan Interest to Public 8,300 Servants Other 43,920 Public Institutions (Other 9,450 Operational Expenditure) Other Recurrent Expenditure Losses and Write Off 44,420 Implementation of the Official Languages Policy Capital Expenditure 467,000 Rehabilitation and Improvement of Capital Assets Buildings and Structures 297,200 Plant, Machinery and Equipment 22,900		63,600
Subscriptions and Contributions Fee 650,100 Property Loan Interest to Public 8,300 Other 43,920 Public Institutions (Other 9,450 Operational Expenditure) Other Recurrent Expenditure 45,120 Losses and Write Off 44,420 Implementation of the Official 700 Languages Policy Capital Expenditure 467,000 Rehabilitation and Improvement of Capital Assets Buildings and Structures 297,200 Plant, Machinery and Equipment 22,900		32.100
Property Loan Interest to Public Servants Other Other Public Institutions (Other Operational Expenditure) Other Recurrent Expenditure Losses and Write Off Implementation of the Official Languages Policy Capital Expenditure Rehabilitation and Improvement of Capital Assets Buildings and Structures Plant, Machinery and Equipment 8,300 43,920 9,450 7,450 45,120 44,420 700 24,700 700 700 700 700 700 700 700	·	
Servants Other Other A3,920 Public Institutions (Other Operational Expenditure) Other Recurrent Expenditure Losses and Write Off Implementation of the Official Languages Policy Capital Expenditure Rehabilitation and Improvement of Capital Assets Buildings and Structures Plant, Machinery and Equipment 43,920 9,450 9,450 45,120 44,420 444,420 700 2353,900 2467,000 Rehabilitation and Improvement of Capital Assets Buildings and Structures Plant, Machinery and Equipment 22,900	-	650,100
Other Public Institutions (Other Operational Expenditure) Other Recurrent Expenditure Losses and Write Off Implementation of the Official Languages Policy Capital Expenditure Rehabilitation and Improvement of Capital Assets Buildings and Structures Plant, Machinery and Equipment 43,920 9,450 9,450 9,450 45,120 44,420 1700 1700 1700 1700 1700 1700 1700 17	- 1	8,300
Public Institutions (Other Operational Expenditure) Other Recurrent Expenditure Losses and Write Off 44,420 Implementation of the Official Languages Policy Capital Expenditure 467,000 Rehabilitation and Improvement of Capital Assets Buildings and Structures 297,200 Plant, Machinery and Equipment 22,900		42 020
Operational Expenditure) Other Recurrent Expenditure Losses and Write Off Implementation of the Official Languages Policy Capital Expenditure Rehabilitation and Improvement of Capital Assets Buildings and Structures Plant, Machinery and Equipment 9,450 45,120 700 44,420 700 353,900 2297,200 Plant, Machinery and Equipment		43,920
Other Recurrent Expenditure45,120Losses and Write Off44,420Implementation of the Official Languages Policy700Capital Expenditure467,000Rehabilitation and Improvement of Capital Assets353,900Buildings and Structures297,200Plant, Machinery and Equipment22,900		9,450
Losses and Write Off 44,420 Implementation of the Official 700 Languages Policy 467,000 Capital Expenditure 467,000 Rehabilitation and Improvement of Capital Assets Buildings and Structures 297,200 Plant, Machinery and Equipment 22,900		45.120
Implementation of the Official Languages Policy Capital Expenditure Rehabilitation and Improvement of Capital Assets Buildings and Structures Plant, Machinery and Equipment 700 367,000 297,200 22,900	<u>-</u>	
Languages Policy Capital Expenditure Rehabilitation and Improvement of Capital Assets Buildings and Structures Plant, Machinery and Equipment 22,900	Implementation of the Official	
Capital Expenditure467,000Rehabilitation and Improvement of Capital Assets353,900Buildings and Structures297,200Plant, Machinery and Equipment22,900	-	700
Capital Assets Buildings and Structures Plant, Machinery and Equipment 22,900	Capital Expenditure	467,000
Buildings and Structures 297,200 Plant, Machinery and Equipment 22,900	Rehabilitation and Improvement of	353 900
Plant, Machinery and Equipment 22,900		333,900
	•	297,200
Vehicles 33,800		22,900
	Vehicles	33,800

Description	2022
	Estimate
Acquisition of Capital Assets	98,800
Vehicles	-
Furniture and Office Equipment	69,000
Plant, Machinery and Equipment	27,300
Land and Land Improvements	-
Software Development	2,500
Capital Transfers	2,000
Public Institutions	2,000
Capacity Building	2,300
Staff Training	2,300
Other Capital Expenditure	10,000
Other	10,000
Total Expenditure	17,860,010
Total Financing	17,860,010
Domestic	17,860,010

Ministry of Foreign Affairs Programme Summary

	Rs '000
Description	2022
No.	Revised
	Estimates
112 - Minister of Foreign Affairs	
On and the mall And addition	101 ((0
Operational Activities	121,660
Recurrent Expenditure	117,610
Capital Expenditure	4,050
Development Activities	17,738,350
Recurrent Expenditure	17,275,400
Capital Expenditure	462,950
Total Expenditure	17,860,010
Recurrent Expenditure	17,393,010
Capital Expenditure	467,000
Grand Total	17,860,010
Total Recurrent	17,393,010
Total Capital	467,000

Head 112 - Minister of Foreign Affairs Summary

•	Rs '000
Description	2022
·	Revised
	Estimate
Recurrent Expenditure	17,393,010
Personal Emoluments	10,893,790
Salaries and Wages	3,098,300
Overtime and Holiday Payments	164,870
Other Allowances	7,630,620
Travelling Expenses	785,310
Domestic	65,790
Foreign	719,520
Supplies	313,760
Stationery and Office Requisites	85,710
Fuel	207,850
Diets and Uniforms	6,750
Other	13,450
Maintenance Expenditure	322,640
Vehicles	185,900
Plant and Machinery	64,240
Buildings and Structures	72,500
Services	4,224,920
Transport	
Postal and Communication	127,050
	443,730
Electricity and Water Rents and Local Taxes	333,630
	2,795,000
Interest Payment for Leased Vehicles	15,000
Lease Rental for Vehicles procured Under Operational Leasing	56,800
Other	453,710
Transfers	807,470
Retirement Benefits	63,600
Public Institutions (Personal Emoluments)	32,100
Subscriptions and Contributions Fee	650,100
Property Loan Interest to Public Servants	8,300
Other	43,920
Public Institutions (Other Operational Expenditure)	9,450
Other Recurrent Expenditure	45,120
Losses and Write Off	44,420
Implementation of the Official	700
Languages Policy	467 000
Capital Expenditure	467,000
Rehabilitation and Improvement of Capital Assets	353,900
Buildings and Structures	297,200
Plant, Machinery and Equipment	22,900
Vehicles	33,800
Acquisition of Capital Assets Vehicles	98,800
	- CO 000
Furniture and Office Equipment	69,000
Plant, Machinery and Equipment	27,300
Land and Land Improvements	-
Software Development	2,500
Capital Transfers	2,000
Public Institutions	2,000
Capacity Building	2,300
Staff Training	2,300

	Rs '000
Description	2022
	Revised
	Estimate
Other Capital Expenditure	10,000
Other	10,000
Total Expenditure	17,860,010
Total Financing	17,860,010
Domestic	17,860,010

Employment Profile

Category	Approved	Actual
Senior Level	388	281
Tertiary Level	11	1
Secondary Level	926	753
Primary Level	479	403
Other (Casual/Temporary/Contract etc.)	47	31
Total	1,851	1,469

Salaries and Allowances for Revised Estimates 2022 are based on actual cadre as at 31.05.2022.

HEAD - 112 Minister of Foreign Affairs 1 - Operational Activities

01 - Minister's Office

		Rs '000
t code	Category/Object/Item Description	2022
rojec t) }	Revised
Sub Project Object Item		Estimate
S O H	Recurrent Expenditure	77,960
	Personal Emoluments	12,500
1001	Salaries and Wages	7,500
1002	Overtime and Holiday Payments	2,200
1003	Other Allowances	2,800
-	Travelling Expenses	26,000
1101	Domestic	1,800
1102	Foreign	24,200
-	Supplies	16,100
1201	Stationery and Office Requisites	600
1202	Fuel	15,500
	Maintenance Expenditure	1,310
1301	Vehicles	1,100
1302	Plant and Machinery	80
1303	Buildings and Structures	130
	Services	22,050
1401	Transport	1,860
1402	Postal and Communication	1,190
1403	Electricity and Water	400
1408	Lease Rental for Vehicles procured Under Operational Leasing	13,600
1409	Other	5,000
	Capital Expenditure	2,450
	Rehabilitation and Improvement of	1,650
	Capital Assets	
2001	Buildings and Structures	750
2002	Plant, Machinery and Equipment	100
2003	Vehicles	800
	Acquisition of Capital Assets	800
2102	Furniture and Office Equipment	500
2103	Plant, Machinery and Equipment	300
	Total Expenditure	80,410
Total Financ	ring	80,410
Dom	estic	80,410
11 Dom	estic Funds	80,410

1 - Operational Activities

04 - Former State Ministry - 419-1-01

		Rs '000
+	है Category/Object/Item Description	2022
rojec	<u> </u> გ	Revised
Sub Project Object Item	Category/Object/Item Description	Estimate
S O ±	Recurrent Expenditure	39,650
	Personal Emoluments	12,500
1001	Salaries and Wages	7,500
1002	Overtime and Holiday Payments	2,000
1003	Other Allowances	3,000
	Travelling Expenses	11,000
1101	Domestic	1,000
1102	Foreign	10,000
	Supplies	5,250
1201	Stationery and Office Requisites	750
1202	Fuel	4,500
_	Maintenance Expenditure	1,350
1301	Vehicles	1,000
1302	Plant and Machinery	250
1303	Buildings and Structures	100
	Services	9,550
1401	Transport	1,500
1402	Postal and Communication	1,000
1403	Electricity and Water	300
1408	Lease Rental for Vehicles procured	1,750
	Under Operational Leasing	
1409	Other	5,000
	Capital Expenditure	1,600
	Rehabilitation and Improvement of	900
2001	Capital Assets	250
2001	Buildings and Structures	150
	Plant, Machinery and Equipment Vehicles	
2003		500
2102	Acquisition of Capital Assets	700
2102 2103	Furniture and Office Equipment	500
2103	Plant, Machinery and Equipment	200 41,250
1		
Total Finar	nestic	41,250 41,250
	nestic Funds	41,250
	icoue i unus	11/200

2 - Development Activities

02 - Administration & Establishment Services

-		Rs '000
ಕ	© Category/Object/Item Description	2022
rojec t	9 9	Revised
Sub Project Object Item	Category/Object/Item Description	Estimate
0, 0 1	Recurrent Expenditure	1,744,630
	Personal Emoluments	430,940
1001	Salaries and Wages	289,700
1002	Overtime and Holiday Payments	19,420
1003	Other Allowances	121,820
	Travelling Expenses	106,200
1101	Domestic	7,000
1102	Foreign	99,200
	Supplies	96,450
1201	Stationery and Office Requisites	24,700
1202	Fuel	71,150
1203	Diets and Uniforms	600
	Maintenance Expenditure	42,900
1301	Vehicles	29,980
1302	Plant and Machinery	7,950
1303	Buildings and Structures	4,970
	Services	363,140
1401	Transport	8,990
1402	Postal and Communication	60,040
1403	Electricity and Water	34,980
1404	Rents and Local Taxes	147,200
1408	Lease Rental for Vehicles procured	26,050
	Under Operational Leasing	
1409	Other	85,880
058	G - 15 Consultative meeting	1,000
059	SAARC Activities	3,000
060	Other International Events/Meetings	26,190
061	Entertainment Expenses	20,940
062	Miscellaneous Items	30,000
063	Centre of Excellence on Ocean Science and	4,750
	Environment	
	Transfers	657,750
1505	Subscriptions and Contributions Fee	650,100
1506	Property Loan Interest to Public	4,650
1508	Servants Other	3,000
1506		
1701	Other Recurrent Expenditure	5,700
1701 1703	Losses and Write Off	5,000 700
	Implementation of the Official Languages Policy	
004	National Oceanic Affairs Committee Secretariat	11,550
1503	Public Institutions (Personal Emoluments)	7,100
1509	Public Institutions (Other Operational Expenditure)	4,450

+	ਰੋ Category/Object/Item Description	2022
rojec	2	Estimate
Sub Project Object Item	Category/Object/Item Description	
006	Lakshman Kadirgamar Institute for	30,000
	International Relations and Strategic	
	Studies	
1503	Public Institutions (Personal	25,000
4500	Emoluments)	5 000
1509	Public Institutions (Other Operational	5,000
	Expenditure)	F0 000
	Capital Expenditure Rehabilitation and Improvement of	58,000 22,500
	Capital Assets	22,300
2001	Buildings and Structures	15,000
2002	Plant, Machinery and Equipment	2,000
2003	Vehicles	5,500
	Acquisition of Capital Assets	21,500
2102	Furniture and Office Equipment	15,000
2103	Plant, Machinery and Equipment	4,000
2106	Software Development	2,500
	Capacity Building	2,000
2401	Staff Training	2,000
001	Implementation of Economic	10,000
	Diplomacy Initiatives	
2509	Other	10,000
004	National Oceanic Affairs Committee	1,000
	Secretariat	
2201	Public Institutions	1,000
006	Lakshman Kadirgamar Institute for	1,000
	International Relations and Strategic	
2201	Studies	1.000
2201	Public Institutions	1,000 1,802,630
Total Fina	ncing mestic	1,802,630
	mestic mestic Funds	1,802,630 1,802,630
DO	mesuc runus	1,002,030

2 - Development Activities

03 - Overseas Missions

		Rs '000
ъ :	Category/Object/Item Description	2022
rojec t	8	Revised
Sub Project Object Item	Category/Object/Item Description	Estimate
SOH	Recurrent Expenditure	15,487,220
	Personal Emoluments	10,421,350
1001	Salaries and Wages	2,783,100
039	Home Based Staff	786,600
040	Locally Recruited Staff	1,996,500
1002	Overtime and Holiday Payments	139,250
1003	Other Allowances	7,499,000
006	Overseas Service Allowance	3,662,300
007	Representational Allowance	421,100
008	House Rent Allowance	2,241,300
099	Other Allowance	1,174,300
	Travelling Expenses	636,310
1101	Domestic	55,190
1102	Foreign	581,120
	Supplies	193,210
1201	Stationery and Office Requisites	58,460
1202	Fuel	115,200
1203	Diets and Uniforms	6,100
1205	Other	13,450
	Maintenance Expenditure	274,580
1301	Vehicles	152,320
1302	Plant and Machinery	55,460
1303	Buildings and Structures	66,800
	Services	3,815,880
1401	Transport	113,500
1402	Postal and Communication	380,000
1403	Electricity and Water	297,450
1404	Rents and Local Taxes	2,647,800
1406	Interest Payment for Leased Vehicles	15,000
1408	Lease Rental for Vehicles procured	12,300
	Under Operational Leasing	
1409	Other	349,830
064	Utilization of Sponsorships	35,000
099	Other	314,830
45	Transfers	106,470
1502	Retirement Benefits	63,600
1506	Property Loan Interest to Public Servants	3,450
1508	Other	39,420
006	Summits and Conferences	39,420
	Other Recurrent Expenditure	39,420
1701	Losses and Write Off	39,420
002	Parity Variation Losses	39,420

		Rs '000
#	ଟି Category/Object/Item Description	2022
rojec t	o 8	Revised
Sub Project Object Item	Finance	Estimate
	Capital Expenditure	400,550
	Rehabilitation and Improvement of	326,550
	Capital Assets	
2001	Buildings and Structures	280,000
2002	Plant, Machinery and Equipment	20,050
2003	Vehicles	26,500
	Acquisition of Capital Assets	74,000
2102	Furniture and Office Equipment	52,000
2103	Plant, Machinery and Equipment	22,000
	Total Expenditure	15,887,770
Total Finan	ncing	15,887,770
Domestic		15,887,770
11 Don	mestic Funds	15,887,770

2 - Development Activities

05 - Former State Ministry - 419-1-02

		Rs '000	
+	ट्रे Category/Object/Item Description	2022	
rojec		Revised	
Sub Project Object Item		Estimate	
S C E	Recurrent Expenditure	43,550	
	Personal Emoluments	16,500	
1001	Salaries and Wages	10,500	
1002	Overtime and Holiday Payments	2,000	
1003	Other Allowances	4,000	
	Travelling Expenses	5,800	
1101	Domestic	800	
1102	Foreign	5,000	
	Supplies	2,750	
1201	Stationery and Office Requisites	1,200	
1202	Fuel	1,500	
1203	Diets and Uniforms	50	
	Maintenance Expenditure	2,500	
1301	Vehicles	1,500	
1302	Plant and Machinery	500	
1303	Buildings and Structures	500	
	Services	14,300	
1401	Transport	1,200	
1402	Postal and Communication	1,500	
1403	Electricity and Water	500	
1408	Lease Rental for Vehicles procured Under Operational Leasing	3,100	
1409	Other	8,000	
061	Entertainment Expenses	4,000	
062	Miscellaneous Items	4,000	
	Transfers	1,700	
1506	Property Loan Interest to Public Servants	200	
1508	Other	1,500	
	Capital Expenditure	4,400	
	Rehabilitation and Improvement of Capital Assets	2,300	
2001	Buildings and Structures	1,200	
2002	Plant, Machinery and Equipment	600	
2003	Vehicles	500	
	Acquisition of Capital Assets	1,800	
2102	Furniture and Office Equipment	1,000	
2103	Plant, Machinery and Equipment	800	
	Capacity Building	300	
2401	Staff Training	300	
	Total Expenditure	47,950	
Total Financing			
	estic	47,950 47,950	
-	estic Funds	47,950	
		7.00	



REVISED ESTIMATES 2022

Ministry of Trade, Commerce and Food Security

Key Functions

Formulation, implementation, monitoring and evaluation of policies, programmes and projects, in relation to the subjects of Trade, Commerce and Food Security based on the policies implemented by the Government.

Ensuring the continuous supply of consumer goods in high quality at fair price without scarcity in the local market.

Formulation and Implementation of National Pricing Policies with related to consumer goods

Expanding the supply of quality goods in the market through imports and local products

Taking measures to ensure market competitiveness thereby minimizing the market
imperfection / informal shortage of goods in the market and encouraging self-regulation

Taking measures to protect the consumers by supplying quality products at minimum
competitive prices continuously and preventing speculative behavior of the suppliers

Promoting international trade relations by organizing participation in trade fairs and exhibitions

Copyright matters relating to the administration of the International Convention on Intellectual Property and the World Intellectual Property Office

Making the process for patent granting efficient

Expanding cooperative sales outlet network and people-centric miscellaneous goods and services distribution centers

Departments

Department of Commerce
Department of Measurement Units, Standards and Services
Food Commissioner's Department
National Intellectual Property Office of Sri Lanka
Department of Co-operative Development (Registrar of Co-operative Societies)
Co-operative Employees Commission

Statutory Boards / State Owned Enterprises

Sri Lanka Accreditation Board for Conformity Assessment Consumer Affairs Authority National Institute of Co-operative Development

Lanka Sathosa Ltd
Co-operative Wholesale Establishment
Lanka General Trading Company Ltd (State Trading Cooperation Ltd)
Mahapola Trust Fund
Reginal Economics Centers

Ministry of Trade, Commerce and Food Security Summary

Rs '000

Description 2022 Revisede Estimate Revisede Estimate Revised Estimate Personal Emoluments 564,800 Salaries and Wages 377,500 Overtime and Holiday Payments 16,200 Other Allowances 172,100 Travelling Expenses 172,500 Domestic 3,650 Foreign 13,600 Supplies 48,070 Stationery and Office Requisites 11,300 Fuel 22,150 Diets and Uniforms 21,220 Other 25,000 Webticles 20,000 Vebicles 22,000 Maintenance Expenditure 26,000 Vebicles 22,000 Maintenance Expenditure 25,000 Vebicles 22,000 Maintenance Expenditure 26,000 Vebicles 22,000 Transfer 3,700 Euricutures 17,000 Foreit 3,000 Obertice	· · · · · · · · · · · · · · · · · · ·	18 000
Recurrent Expenditure 4,607,650 Personal Emoluments 564,800 Salaries and Wages 377,500 Overtime and Holiday Payments 16,200 Other Allowances 171,100 Travelling Expenses 12,225 Domestic 3,650 Foreign 13,600 Supplies 48,907 Stationery and Office Requisites 11,300 Fuel 22,150 Diets and Uniforms 2,212 Other 2,500 Maintenance Expenditure 26,000 Vehicles 20,400 Plant and Machinery 1,900 Buildings and Structures 3,700 Services 177,868 Transport 9,300 Postal and Communication 10,150 Electricity and Water 26,480 Rents and Local Taxes 113,200 Other 18,550 Transfers 3,773,850 Retirement Benefits 50,500 Public Institutions (Personal 579,000 Emolumen	Description	2022
Recurrent Expenditure 4,607,650 Personal Emoluments 564,800 Salaries and Wages 377,500 Overtime and Holiday Payments 16,200 Other Allowances 171,100 Travelling Expenses 17,250 Domestic 3,650 Foreign 13,600 Supplies 48,070 Stationery and Office Requisites 11,300 Fuel 22,150 Diets and Uniforms 2,120 Other 2,500 Maintenance Expenditure 26,000 Vehicles 20,400 Plant and Machinery 1,900 Buildings and Structures 3,700 Services 177,680 Transport 9,300 Postal and Communication 10,135 Electricity and Water 26,480 Rents and Local Taxes 113,200 Other 18,555 Transfers 3,773,80 Retirement Benefits 5,050 Public Institutions (Personal 59,900 Emoluments)		Revised
Personal Emoluments 564,800 Salaries and Wages 377,500 Overtime and Holiday Payments 16,200 Other Allowances 171,100 Travelling Expenses 17,250 Domestic 3,650 Foreign 13,600 Supplies 48,070 Stationery and Office Requisites 11,300 Fuel 32,150 Dites and Uniforms 2,120 Other 2,500 Maintenance Expenditure 26,000 Vehicles 20,400 Plant and Machinery 1,900 Buildings and Structures 3,700 Services 177,680 Transport 9,300 Postal and Communication 10,150 Electricity and Water 26,480 Rents and Local Taxes 113,200 Other 18,550 Found 5,500 Public Institutions (Personal 50,500 Emoluments 57,000 Subscriptions and Contributions Fee 91,850 Property Loan I		Estimate
Personal Emoluments 564,800 Salaries and Wages 377,500 Overtime and Holiday Payments 16,200 Other Allowances 171,100 Travelling Expenses 17,250 Domestic 3,650 Foreign 13,600 Supplies 48,070 Stationery and Office Requisites 11,300 Fuel 32,150 Dites and Uniforms 2,120 Other 2,500 Maintenance Expenditure 26,000 Vehicles 20,400 Plant and Machinery 1,900 Buildings and Structures 3,700 Services 177,680 Transport 9,300 Postal and Communication 10,150 Electricity and Water 26,480 Rents and Local Taxes 113,200 Other 18,550 Found 5,500 Public Institutions (Personal 50,500 Emoluments 57,000 Subscriptions and Contributions Fee 91,850 Property Loan I		
Salaries and Wages 377,500 Overtime and Holiday Payments 16,200 Other Allowances 171,1200 Travelling Expenses 17,250 Domestic 3,650 Foreign 13,600 Supplies 48,070 Stationery and Office Requisites 11,300 Fuel 22,150 Diets and Uniforms 2,120 Other 2,500 Maintenance Expenditure 26,000 Vehicles 20,400 Plant and Machinery 1,900 Buildings and Structures 3,700 Services 177,680 Transport 9,300 Postal and Communication 10,150 Electricity and Water 26,480 Rents and Local Taxes 115,200 Other 18,550 Transfers 3,773,80 Retirement Benefits 50,500 Public Institutions (Personal Emoluments) 579,000 Subscriptions and Contributions Fee Property Loan Interest to Public Servants 4,500 Other 3,		
Overtime and Holiday Payments 16,200 Other Allowances 171,100 Travelling Expenses 17,250 Domestic 3,650 Foreign 13,600 Supplies 48,070 Stationery and Office Requisites 11,300 Fuel 32,150 Diets and Uniforms 2,120 Other 2,500 Maintenance Expenditure 26,000 Vehicles 20,400 Plant and Machinery 1,900 Buildings and Structures 3,700 Services 177,880 Transport 9,300 Postal and Communication 10,150 Electricity and Water 26,480 Rents and Local Taxes 113,200 Other 18,550 Transfers 3,778,850 Retirement Benefits 50,500 Public Institutions (Personal 579,000 Emoluments) 379,800 Subscriptions and Contributions Fee 91,850 Property Loan Interest to Public 4,500		
Other Allowances 171,100 Travelling Expenses 17,230 Domestic 3,650 Foreign 13,600 Supplies 48,070 Stationery and Office Requisites 11,300 Fuel 32,150 Other 2,500 Maintenance Expenditure 26,000 Vehicles 20,400 Plant and Machinery 1,900 Buildings and Structures 3,700 Services 177,680 Transport 9,300 Postal and Communication 10,150 Electricity and Water 26,480 Rents and Local Taxes 113,200 Other 18,550 Transfers 3,773,850 Retirement Benefits 50,500 Public Institutions (Personal 59,000 Emoluments) 579,000 Subscriptions and Contributions Fee 91,850 Property Loan Interest to Public 4,500 Servants 4,500 Other 0perational Expenditure 4,604,800 <	· ·	
Travelling Expenses 17,250 Domestic 3,650 Foreign 13,600 Supplies 48,070 Stationery and Office Requisites 11,300 Fuel 32,150 Diets and Uniforms 2,212 Other 2,500 Maintenance Expenditure 26,000 Vehicles 20,400 Plant and Machinery 1,900 Buildings and Structures 3,700 Services 177,680 Transport 9,300 Postal and Communication 10,150 Electricity and Water 26,480 Rents and Local Taxes 113,200 Other 18,550 Transfers 3,773,850 Rettrement Benefits 50,500 Public Institutions (Personal 59,050 Emoluments) 59,050 Subscriptions and Contributions Fee 91,850 Property Loan Interest to Public 4,500 Servants 0,000 Other 4,500 Public Institutions (Other <td>• •</td> <td>16,200</td>	• •	16,200
Domestic 3,650 Foreign 13,600 Supplies 48,070 Stationery and Office Requisites 11,300 Fuel 32,150 Diets and Uniforms 2,120 Other 2,500 Maintenance Expenditure 26,000 Vehicles 20,400 Plant and Machinery 1,900 Buildings and Structures 3,700 Services 177,680 Transport 9,300 Postal and Communication 10,150 Electricity and Water 26,480 Rents and Local Taxes 113,200 Other 18,550 Transfers 3,73,850 Retirement Benefits 9,500 Public Institutions (Personal 59,000 Emoluments) 59,000 Subscriptions and Contributions Fee 91,850 Property Loan Interest to Public 4,500 Servants 0 Other 3,000,000 Public Institutions (Other 0 Operational Expenditure		171,100
Foreign	0 1	17,250
Supplies 48,070 Stationery and Office Requisites 11,300 Fuel 32,150 Diets and Uniforms 2,120 Other 2,500 Maintenance Expenditure 26,000 Vehicles 20,400 Plant and Machinery 1,900 Buildings and Structures 3,700 Services 177,680 Transport 9,300 Postal and Communication 10,150 Electricity and Water 26,480 Rents and Local Taxes 113,200 Other 18,550 Retirement Benefits 50,500 Retirement Benefits 50,500 Public Institutions (Personal Emoluments) 579,000 Subscriptions and Contributions Fee 91,850 Property Loan Interest to Public Servants 4,500 Servants 4,500 Other 3,000,000 Public Institutions (Other Operational Expenditure) 45,000 Rehabilitation and Improvement of Capital Assets 62,150 Buildings and Structures 62,150		3,650
Stationery and Office Requisites 11,300 Fuel 32,150 Diets and Uniforms 2,120 Other 2,500 Maintenance Expenditure 26,000 Vehicles 20,400 Plant and Machinery 1,900 Buildings and Structures 3,700 Services 177,680 Transport 9,300 Postal and Communication 10,150 Electricity and Water 26,480 Rents and Local Taxes 113,200 Other 18,550 Transfers 3,773,890 Retirement Benefits 50,500 Public Institutions (Personal 50,500 Emoluments) 59,000 Subscriptions and Contributions Fee 91,850 Property Loan Interest to Public 4,500 Servants 4,500 Other 3,000,000 Public Institutions (Other 48,000 Operational Expenditure 4,764,450 Rehabilitation and Improvement of 2,150 Capital Expenditure 5,250 </td <td>Foreign</td> <td>13,600</td>	Foreign	13,600
Fuel 32,150 Diets and Uniforms 2,220 Other 2,500 Maintenance Expenditure 26,000 Vehicles 20,400 Plant and Machinery 1,900 Buildings and Structures 3,700 Services 177,680 Transport 9,300 Postal and Communication 10,150 Electricity and Water 26,480 Rents and Local Taxes 113,200 Other 18,550 Transfers 3,773,850 Retirement Benefits 50,500 Public Institutions (Personal 579,000 Emoluments) 4,500 Subscriptions and Contributions Fee 91,850 Property Loan Interest to Public 4,500 Servants 4,500 Other 3,000,000 Public Institutions (Other 0perational Expenditure 48,000 Capital Expenditure 4,764,430 Rehabilitation and Improvement of 71,050 Capital Expenditure 2,150 Plant, Machinery and	Supplies	48,070
Diets and Uniforms 2,250 Other 2,500 Maintenance Expenditure 26,000 Vehicles 20,400 Plant and Machinery 1,900 Buildings and Structures 3,700 Services 177,680 Transport 9,300 Postal and Communication 10,150 Electricity and Water 26,480 Rents and Local Taxes 113,200 Other 18,550 Transfers 3,773,850 Retirement Benefits 50,500 Public Institutions (Personal 579,000 Emoluments) 579,000 Subscriptions and Contributions Fee 91,850 Property Loan Interest to Public 4,500 Servants 3,000,000 Other 3,000,000 Public Institutions (Other 48,000 Other 4,764,450 Rehabilitation and Improvement of 2,750 Capital Expenditure 4,764,450 Rehabilitation and Improvement of Capital Assets 22,550 Furniture and Office E	Stationery and Office Requisites	11,300
Other 2,500 Maintenance Expenditure 26,000 Vehicles 20,400 Plant and Machinery 1,900 Buildings and Structures 3,700 Services 177,680 Transport 9,300 Postal and Communication 10,150 Electricity and Water 26,488 Rents and Local Taxes 113,200 Other 18,550 Transfers 3,73,850 Retirement Benefits 55,050 Public Institutions (Personal Emoluments) 579,000 Subscriptions and Contributions Fee 91,880 Property Loan Interest to Public Servants 4,500 Other 3,000,000 Public Institutions (Other 48,000 Operational Expenditure 47,64,430 Rehabilitation and Improvement of Capital Expenditure 2,750 Capital Expenditure 4,764,430 Rehabilitation and Improvement of Capital Assets 25,000 Furniture and Office Equipment 5,000 Vehicles 62,150 Furniture and Office Equipme	Fuel	32,150
Maintenance Expenditure 26,000 Vehicles 20,400 Plant and Machinery 1,900 Buildings and Structures 3,700 Services 177,680 Transport 9,300 Postal and Communication 10,150 Electricity and Water 26,480 Rents and Local Taxes 113,200 Other 18,550 Transfers 3,773,880 Retirement Benefits 50,500 Public Institutions (Personal 59,000 Emoluments) 579,000 Subscriptions and Contributions Fee 91,850 Property Loan Interest to Public 4,500 Servants 4,500 Other 3,000,000 Public Institutions (Other 3,000,000 Public Institutions (Other 4,764,450 Rehabilitation and Improvement of 2,150 Capital Expenditure 4,764,450 Rehabilitation and Structures 62,150 Plant, Machinery and Equipment 5,000 Pullic Institutions 5,500	Diets and Uniforms	2,120
Vehicles 20,400 Plant and Machinery 1,900 Buildings and Structures 3,700 Services 177,680 Transport 9,300 Postal and Communication 10,150 Electricity and Water 26,480 Rents and Local Taxes 113,200 Other 18,550 Transfers 3,773,850 Retirement Benefits 50,500 Public Institutions (Personal 579,000 Emoluments) 579,000 Subscriptions and Contributions Fee 91,850 Property Loan Interest to Public 4,500 Servants 4,500 Other 3,000,000 Public Institutions (Other 0perational Expenditure Operational Expenditure 4,764,450 Rehabilitation and Improvement of 71,050 Capital Expenditure 4,764,450 Rehabilitation and Improvement of 71,050 Capital Assets 225,000 Furniture and Office Equipment 5,000 Vehicles 6,150 <t< td=""><td>Other</td><td>2,500</td></t<>	Other	2,500
Plant and Machinery 1,900 Buildings and Structures 3,700 Services 177,680 Transport 9,300 Postal and Communication 10,150 Electricity and Water 26,480 Rents and Local Taxes 113,200 Other 18,550 Transfers 3,773,850 Retirement Benefits 50,500 Public Institutions (Personal Emoluments) 579,000 Subscriptions and Contributions Fee 91,850 Property Loan Interest to Public 4,500 Servants 4,500 Other 3,000,000 Public Institutions (Other Operational Expenditure) 48,000 Rehabilitation and Improvement of Capital Expenditure 4,764,450 Rehabilitation and Improvement of Capital Assets 62,150 Buildings and Structures 62,150 Plant, Machinery and Equipment 2,750 Vehicles 6,150 Acquisition of Capital Assets 255,000 Furniture and Office Equipment 5,000 Plant, Machinery and Equipment 5,000	Maintenance Expenditure	26,000
Buildings and Structures 3,700 Services 177,680 Transport 9,300 Postal and Communication 10,150 Electricity and Water 26,480 Rents and Local Taxes 113,200 Other 18,550 Transfers 3,773,850 Retirement Benefits 50,500 Public Institutions (Personal Emoluments) 579,000 Subscriptions and Contributions Fee Property Loan Interest to Public Servants 4,500 Other 3,000,000 Public Institutions (Other Operational Expenditure) 48,000 Capital Expenditure 4,764,450 Rehabilitation and Improvement of Capital Assets 71,050 Rehabilitation and Improvement of Capital Assets 62,150 Plant, Machinery and Equipment Devinces 6,150 Acquisition of Capital Assets 255,000 Furniture and Office Equipment Suldings and Structures 246,000 Public Institutions Development Assistance 62,000 Capacity Building Sulfir Training Sulfing Sulfir Training Sulfir Training Sulfing Sulfir Training Sulfir	Vehicles	20,400
Buildings and Structures 3,700 Services 177,680 Transport 9,300 Postal and Communication 10,150 Electricity and Water 26,480 Rents and Local Taxes 113,200 Other 18,550 Transfers 3,773,850 Retirement Benefits 50,500 Public Institutions (Personal Emoluments) 579,000 Subscriptions and Contributions Fee Property Loan Interest to Public Servants 4,500 Other 3,000,000 Public Institutions (Other Operational Expenditure) 48,000 Capital Expenditure 4,764,450 Rehabilitation and Improvement of Capital Assets 71,050 Rehabilitation and Improvement of Capital Assets 62,150 Plant, Machinery and Equipment Devinces 6,150 Acquisition of Capital Assets 255,000 Furniture and Office Equipment Suldings and Structures 246,000 Public Institutions Development Assistance 62,000 Capacity Building Sulfir Training Sulfing Sulfir Training Sulfir Training Sulfing Sulfir Training Sulfir	Plant and Machinery	1,900
Services 177,680 Transport 9,300 Postal and Communication 10,150 Electricity and Water 26,480 Rents and Local Taxes 113,200 Other 18,550 Transfers 3,773,850 Retirement Benefits 50,500 Public Institutions (Personal Emoluments) 579,000 Subscriptions and Contributions Fee 91,850 Property Loan Interest to Public 4,500 Servants 4,500 Other 3,000,000 Public Institutions (Other 48,000 Operational Expenditure 4764,450 Rehabilitation and Improvement of 71,050 Capital Expenditure 4,764,450 Rehabilitation and Improvement of 2,150 Capital Assets 5,000 Plant, Machinery and Equipment 2,750 Vehicles 6,150 Acquisition of Capital Assets 255,000 Furniture and Office Equipment 5,000 Public Institutions 35,000 Development Assistance 62,000		3,700
Transport 9,300 Postal and Communication 10,150 Electricity and Water 26,480 Rents and Local Taxes 113,200 Other 18,550 Transfers 3,773,850 Retirement Benefits 50,500 Public Institutions (Personal Emoluments) 579,000 Subscriptions and Contributions Fee 91,850 Property Loan Interest to Public Servants 4,500 Other 3,000,000 Public Institutions (Other Operational Expenditure) 48,000 Capital Expenditure 4,764,450 Rehabilitation and Improvement of 71,050 Capital Assets 62,150 Buildings and Structures 62,150 Plant, Machinery and Equipment 2,750 Vehicles 6,150 Acquisition of Capital Assets 255,000 Furniture and Office Equipment 5,000 Plant, Machinery and Equipment 4,000 Buildings and Structures 246,000 Capital Transfers 97,000 Public Institutions 35,000		<u> </u>
Postal and Communication 10,150 Electricity and Water 26,480 Rents and Local Taxes 113,200 Other 18,550 Transfers 3,773,850 Retirement Benefits 50,500 Public Institutions (Personal Emoluments) 579,000 Subscriptions and Contributions Fee 91,850 Property Loan Interest to Public Servants 4,500 Other 3,000,000 Public Institutions (Other Operational Expenditure) 48,000 Capital Expenditure 4,764,450 Rehabilitation and Improvement of Capital Assets 71,050 Rehabilitation and Improvement of Capital Assets 62,150 Plant, Machinery and Equipment 2,750 Vehicles 6,150 Acquisition of Capital Assets 255,000 Furniture and Office Equipment 5,000 Plant, Machinery and Equipment 5,000 Public Institutions 35,000 Development Assistance 62,000 Capital Transfers 97,000 Public Institutions 35,000 Development Assistance		
Electricity and Water 26,480 Rents and Local Taxes 113,200 Other 18,550 Transfers 3,773,850 Retirement Benefits 50,500 Public Institutions (Personal Emoluments) 579,000 Subscriptions and Contributions Fee Property Loan Interest to Public Servants 4,500 Other 3,000,000 Public Institutions (Other Operational Expenditure) 48,000 Capital Expenditure 4,764,450 Rehabilitation and Improvement of Capital Assets 5,105 Buildings and Structures 62,150 Plant, Machinery and Equipment 2,750 Vehicles 6,150 Acquisition of Capital Assets 255,000 Furniture and Office Equipment 5,000 Plant, Machinery and Equipment 4,000 Buildings and Structures 246,000 Capital Transfers 97,000 Public Institutions 35,000 Development Assistance 62,000 Capacity Building 3,400 Other Capital Expenditure 4,338,000 Infrastructure Devel	•	
Rents and Local Taxes 113,200 Other 18,550 Transfers 3,773,850 Retirement Benefits 50,500 Public Institutions (Personal Emoluments) 579,000 Subscriptions and Contributions Fee 91,850 Property Loan Interest to Public Servants 4,500 Other 3,000,000 Public Institutions (Other Operational Expenditure) 48,000 Capital Expenditure 4,764,450 Rehabilitation and Improvement of Capital Assets 71,050 Buildings and Structures 62,150 Plant, Machinery and Equipment 2,750 Vehicles 6,150 Acquisition of Capital Assets 255,000 Furniture and Office Equipment 5,000 Plant, Machinery and Equipment 4,000 Buildings and Structures 246,000 Capital Transfers 97,000 Public Institutions 35,000 Development Assistance 62,000 Capacity Building 3,400 Staff Training 3,400 Other Capital Expenditure 4,385,000 <td></td> <td></td>		
Other 18,550 Transfers 3,773,880 Retirement Benefits 50,500 Public Institutions (Personal Emoluments) 579,000 Subscriptions and Contributions Fee 91,850 Property Loan Interest to Public Servants 4,500 Other 3,000,000 Public Institutions (Other Operational Expenditure) 48,000 Capital Expenditure 4,764,450 Rehabilitation and Improvement of Capital Assets 71,050 Buildings and Structures 62,150 Plant, Machinery and Equipment 2,750 Vehicles 6,150 Acquisition of Capital Assets 255,000 Furniture and Office Equipment 5,000 Plant, Machinery and Equipment 4,000 Buildings and Structures 246,000 Capital Transfers 97,000 Public Institutions 35,000 Development Assistance 62,000 Capacity Building 3,400 Other Capital Expenditure 4,338,000 Infrastructure Development 23,000 Other 23,000	•	
Transfers 3,773,850 Retirement Benefits 50,500 Public Institutions (Personal Emoluments) 579,000 Subscriptions and Contributions Fee 91,850 Property Loan Interest to Public Servants 4,500 Other 3,000,000 Public Institutions (Other Operational Expenditure) 48,000 Capital Expenditure 4,764,450 Rehabilitation and Improvement of Capital Assets 71,050 Buildings and Structures 62,150 Plant, Machinery and Equipment 2,750 Vehicles 6,150 Furniture and Office Equipment 5,000 Furniture and Office Equipment 4,000 Buildings and Structures 246,000 Capital Transfers 97,000 Public Institutions 35,000 Development Assistance 62,000 Capacity Building 3,400 Staff Training 3,400 Other Capital Expenditure 4,338,000 Infrastructure Development 4,315,000 Other 23,000 Total Expenditure 9,372,100		
Retirement Benefits 50,500 Public Institutions (Personal Emoluments) 579,000 Subscriptions and Contributions Fee 91,850 Property Loan Interest to Public Servants 4,500 Other 3,000,000 Public Institutions (Other Operational Expenditure) 48,000 Capital Expenditure 4,764,450 Rehabilitation and Improvement of Capital Assets 71,050 Buildings and Structures 62,150 Plant, Machinery and Equipment 2,750 Vehicles 6,150 Furniture and Office Equipment 5,000 Plant, Machinery and Equipment 4,000 Buildings and Structures 246,000 Capital Transfers 97,000 Public Institutions 35,000 Development Assistance 62,000 Capacity Building 3,400 Staff Training 3,400 Other Capital Expenditure 4,338,000 Infrastructure Development 4,315,000 Other 23,000 Total Expenditure 9,372,100 Total Financing 9,372,100<		
Public Institutions (Personal Emoluments) Subscriptions and Contributions Fee 91,850 Property Loan Interest to Public 4,500 Servants 3,000,000 Public Institutions (Other Operational Expenditure) 48,000 Capital Expenditure 4,764,450 Rehabilitation and Improvement of Capital Assets 62,150 Plant, Machinery and Equipment 2,750 Vehicles 6,150 Acquisition of Capital Assets 2255,000 Furniture and Office Equipment 5,000 Plant, Machinery and Equipment 4,000 Buildings and Structures 246,000 Capital Transfers 97,000 Public Institutions 35,000 Development Assistance 62,000 Capacity Building 3,400 Other Capital Expenditure 4,338,000 Infrastructure Development 4,315,000 Other 23,000 Total Expenditure 9,372,100 Total Expenditure 9,372,100 Total Financing 9,372,100 Total Financing 9,372,100		
Emoluments) 579,000 Subscriptions and Contributions Fee 91,850 Property Loan Interest to Public 4,500 Servants 3,000,000 Other 3,000,000 Public Institutions (Other 48,000 Operational Expenditure 4,764,450 Rehabilitation and Improvement of 71,050 Capital Assets 71,050 Buildings and Structures 62,150 Plant, Machinery and Equipment 2,750 Vehicles 6,150 Acquisition of Capital Assets 255,000 Furniture and Office Equipment 5,000 Plant, Machinery and Equipment 4,000 Buildings and Structures 246,000 Capital Transfers 97,000 Public Institutions 35,000 Development Assistance 62,000 Capacity Building 3,400 Staff Training 3,400 Other Capital Expenditure 4,338,000 Infrastructure Development 4,338,000 Other 23,000 Total Expenditure 9,372,		30,300
Subscriptions and Contributions Fee 91,850 Property Loan Interest to Public 4,500 Servants 3,000,000 Other 3,000,000 Public Institutions (Other 48,000 Capital Expenditure 4,764,450 Rehabilitation and Improvement of 71,050 Capital Assets 62,150 Buildings and Structures 62,150 Plant, Machinery and Equipment 2,750 Vehicles 255,000 Furniture and Office Equipment 5,000 Plant, Machinery and Equipment 4,000 Buildings and Structures 246,000 Capital Transfers 97,000 Public Institutions 35,000 Development Assistance 62,000 Capacity Building 3,400 Staff Training 3,400 Other Capital Expenditure 4,338,000 Infrastructure Development 4,315,000 Other 23,000 Total Expenditure 9,372,100 Total Financing 9,372,100		579,000
Property Loan Interest to Public Servants 4,500 Other 3,000,000 Public Institutions (Other Operational Expenditure) 48,000 Capital Expenditure 4,764,450 Rehabilitation and Improvement of Capital Assets 71,050 Buildings and Structures 62,150 Plant, Machinery and Equipment 2,750 Vehicles 6,150 Acquisition of Capital Assets 255,000 Furniture and Office Equipment 5,000 Plant, Machinery and Equipment 4,000 Buildings and Structures 246,000 Capital Transfers 97,000 Public Institutions 35,000 Development Assistance 62,000 Capacity Building 3,400 Staff Training 3,400 Other Capital Expenditure 4,338,000 Infrastructure Development 4,315,000 Other 23,000 Total Expenditure 9,372,100 Total Financing 9,372,100	,	01.850
Servants 4,500 Other 3,000,000 Public Institutions (Other 48,000 Capital Expenditure 4,764,450 Rehabilitation and Improvement of 71,050 Capital Assets 62,150 Buildings and Structures 62,150 Plant, Machinery and Equipment 2,750 Vehicles 6,150 Acquisition of Capital Assets 255,000 Furniture and Office Equipment 5,000 Plant, Machinery and Equipment 4,000 Buildings and Structures 246,000 Capital Transfers 97,000 Public Institutions 35,000 Development Assistance 62,000 Capacity Building 3,400 Staff Training 3,400 Other Capital Expenditure 4,338,000 Infrastructure Development 4,315,000 Other 23,000 Total Expenditure 9,372,100 Total Financing 9,372,100 Domestic 9,315,600	-	91,050
Other 3,000,000 Public Institutions (Other 48,000 Operational Expenditure 4,764,450 Rehabilitation and Improvement of Capital Assets 71,050 Buildings and Structures 62,150 Plant, Machinery and Equipment 2,750 Vehicles 6,150 Acquisition of Capital Assets 255,000 Furniture and Office Equipment 5,000 Plant, Machinery and Equipment 4,000 Buildings and Structures 246,000 Capital Transfers 97,000 Public Institutions 35,000 Development Assistance 62,000 Capacity Building 3,400 Staff Training 3,400 Other Capital Expenditure 4,338,000 Infrastructure Development 4,315,000 Other 23,000 Total Expenditure 9,372,100 Total Financing 9,372,100 Domestic 9,315,600	- ·	4,500
Public Institutions (Other Operational Expenditure) 48,000 Capital Expenditure 4,764,450 Rehabilitation and Improvement of Capital Assets 71,050 Buildings and Structures 62,150 Plant, Machinery and Equipment 2,750 Vehicles 6,150 Acquisition of Capital Assets 255,000 Furniture and Office Equipment 5,000 Plant, Machinery and Equipment 4,000 Buildings and Structures 246,000 Capital Transfers 97,000 Public Institutions 35,000 Development Assistance 62,000 Capacity Building 3,400 Staff Training 3,400 Other Capital Expenditure 4,338,000 Infrastructure Development 4,315,000 Other 23,000 Total Expenditure 9,372,100 Total Financing 9,372,100 Domestic 9,315,600		3,000,000
Operational Expenditure 4,764,450 Rehabilitation and Improvement of Capital Assets 71,050 Buildings and Structures 62,150 Plant, Machinery and Equipment 2,750 Vehicles 6,150 Acquisition of Capital Assets 255,000 Furniture and Office Equipment 5,000 Plant, Machinery and Equipment 4,000 Buildings and Structures 246,000 Capital Transfers 97,000 Public Institutions 35,000 Development Assistance 62,000 Capacity Building 3,400 Staff Training 3,400 Other Capital Expenditure 4,338,000 Infrastructure Development 4,315,000 Other 23,000 Total Expenditure 9,372,100 Total Financing 9,372,100 Domestic 9,315,600		2,000,000
Capital Expenditure 4,764,450 Rehabilitation and Improvement of Capital Assets 71,050 Buildings and Structures 62,150 Plant, Machinery and Equipment 2,750 Vehicles 6,150 Acquisition of Capital Assets 255,000 Furniture and Office Equipment 5,000 Plant, Machinery and Equipment 4,000 Buildings and Structures 246,000 Capital Transfers 97,000 Public Institutions 35,000 Development Assistance 62,000 Capacity Building 3,400 Staff Training 3,400 Other Capital Expenditure 4,338,000 Infrastructure Development 4,315,000 Other 23,000 Total Expenditure 9,372,100 Total Financing 9,372,100 Domestic 9,315,600		48,000
Rehabilitation and Improvement of Capital Assets 71,050 Buildings and Structures 62,150 Plant, Machinery and Equipment 2,750 Vehicles 6,150 Acquisition of Capital Assets 255,000 Furniture and Office Equipment 5,000 Plant, Machinery and Equipment 4,000 Buildings and Structures 246,000 Capital Transfers 97,000 Public Institutions 35,000 Development Assistance 62,000 Capacity Building 3,400 Staff Training 3,400 Other Capital Expenditure 4,338,000 Infrastructure Development 4,315,000 Other 23,000 Total Expenditure 9,372,100 Total Financing 9,372,100 Domestic 9,315,600		4 5 (4 4 5 0
Capital Assets 71,050 Buildings and Structures 62,150 Plant, Machinery and Equipment 2,750 Vehicles 6,150 Acquisition of Capital Assets 255,000 Furniture and Office Equipment 5,000 Plant, Machinery and Equipment 4,000 Buildings and Structures 246,000 Capital Transfers 97,000 Public Institutions 35,000 Development Assistance 62,000 Capacity Building 3,400 Staff Training 3,400 Other Capital Expenditure 4,338,000 Infrastructure Development 4,315,000 Other 23,000 Total Expenditure 9,372,100 Total Financing 9,372,100 Domestic 9,315,600		4,764,450
Buildings and Structures 62,150 Plant, Machinery and Equipment 2,750 Vehicles 6,150 Acquisition of Capital Assets 255,000 Furniture and Office Equipment 5,000 Plant, Machinery and Equipment 4,000 Buildings and Structures 246,000 Capital Transfers 97,000 Public Institutions 35,000 Development Assistance 62,000 Capacity Building 3,400 Staff Training 3,400 Other Capital Expenditure 4,338,000 Infrastructure Development 4,315,000 Other 23,000 Total Expenditure 9,372,100 Total Financing 9,372,100 Domestic 9,315,600		71,050
Plant, Machinery and Equipment 2,750 Vehicles 6,150 Acquisition of Capital Assets 255,000 Furniture and Office Equipment 5,000 Plant, Machinery and Equipment 4,000 Buildings and Structures 246,000 Capital Transfers 97,000 Public Institutions 35,000 Development Assistance 62,000 Capacity Building 3,400 Staff Training 3,400 Other Capital Expenditure 4,338,000 Infrastructure Development 4,315,000 Other 23,000 Total Expenditure 9,372,100 Total Financing 9,372,100 Domestic 9,315,600	-	62 150
Vehicles 6,150 Acquisition of Capital Assets 255,000 Furniture and Office Equipment 5,000 Plant, Machinery and Equipment 4,000 Buildings and Structures 246,000 Capital Transfers 97,000 Public Institutions 35,000 Development Assistance 62,000 Capacity Building 3,400 Staff Training 3,400 Other Capital Expenditure 4,338,000 Infrastructure Development 4,315,000 Other 23,000 Total Expenditure 9,372,100 Total Financing 9,372,100 Domestic 9,315,600	9	
Acquisition of Capital Assets 255,000 Furniture and Office Equipment 5,000 Plant, Machinery and Equipment 4,000 Buildings and Structures 246,000 Capital Transfers 97,000 Public Institutions 35,000 Development Assistance 62,000 Capacity Building 3,400 Staff Training 3,400 Other Capital Expenditure 4,338,000 Infrastructure Development 4,315,000 Other 23,000 Total Expenditure 9,372,100 Total Financing 9,372,100 Domestic 9,315,600		
Furniture and Office Equipment 5,000 Plant, Machinery and Equipment 4,000 Buildings and Structures 246,000 Capital Transfers 97,000 Public Institutions 35,000 Development Assistance 62,000 Capacity Building 3,400 Staff Training 3,400 Other Capital Expenditure 4,338,000 Infrastructure Development 4,315,000 Other 23,000 Total Expenditure 9,372,100 Total Financing 9,372,100 Domestic 9,315,600		
Plant, Machinery and Equipment 4,000 Buildings and Structures 246,000 Capital Transfers 97,000 Public Institutions 35,000 Development Assistance 62,000 Capacity Building 3,400 Staff Training 3,400 Other Capital Expenditure 4,338,000 Infrastructure Development 4,315,000 Other 23,000 Total Expenditure 9,372,100 Total Financing 9,372,100 Domestic 9,315,600		
Buildings and Structures 246,000 Capital Transfers 97,000 Public Institutions 35,000 Development Assistance 62,000 Capacity Building 3,400 Staff Training 3,400 Other Capital Expenditure 4,338,000 Infrastructure Development 4,315,000 Other 23,000 Total Expenditure 9,372,100 Total Financing 9,372,100 Domestic 9,315,600		
Capital Transfers 97,000 Public Institutions 35,000 Development Assistance 62,000 Capacity Building 3,400 Staff Training 3,400 Other Capital Expenditure 4,338,000 Infrastructure Development 4,315,000 Other 23,000 Total Expenditure 9,372,100 Total Financing 9,372,100 Domestic 9,315,600		
Public Institutions 35,000 Development Assistance 62,000 Capacity Building 3,400 Staff Training 3,400 Other Capital Expenditure 4,338,000 Infrastructure Development 4,315,000 Other 23,000 Total Expenditure 9,372,100 Total Financing 9,372,100 Domestic 9,315,600		
Development Assistance 62,000 Capacity Building 3,400 Staff Training 3,400 Other Capital Expenditure 4,338,000 Infrastructure Development 4,315,000 Other 23,000 Total Expenditure 9,372,100 Total Financing 9,372,100 Domestic 9,315,600	-	
Capacity Building 3,400 Staff Training 3,400 Other Capital Expenditure 4,338,000 Infrastructure Development 4,315,000 Other 23,000 Total Expenditure 9,372,100 Total Financing 9,372,100 Domestic 9,315,600		
Staff Training 3,400 Other Capital Expenditure 4,338,000 Infrastructure Development 4,315,000 Other 23,000 Total Expenditure 9,372,100 Total Financing 9,372,100 Domestic 9,315,600		
Other Capital Expenditure 4,338,000 Infrastructure Development 4,315,000 Other 23,000 Total Expenditure 9,372,100 Total Financing 9,372,100 Domestic 9,315,600	- •	
Infrastructure Development 4,315,000 Other 23,000 Total Expenditure 9,372,100 Total Financing 9,372,100 Domestic 9,315,600		
Other 23,000 Total Expenditure 9,372,100 Total Financing 9,372,100 Domestic 9,315,600		
Total Expenditure 9,372,100 Total Financing 9,372,100 Domestic 9,315,600		
Total Financing 9,372,100 Domestic 9,315,600		
Domestic 9,315,600		9,372,100
		9,372,100
Foreign 56,500		
	Foreign	56,500

Ministry of Trade, Commerce and Food Security Programme Summary

	Description	Rs '000 2022
Head No.		Revised
ц _		Estimates
116 -	Minister of Trade, Commerce and Food	
110 -	Security	
	Operational Activities	362 000
	Operational Activities Recurrent Expenditure	362,000 334,750
	Capital Expenditure	27,250
	Development Activities	8,020,000
	Recurrent Expenditure	3,677,000
	Capital Expenditure	4,343,000
	Total Expenditure	8,382,000
	Recurrent Expenditure	4,011,750
	Capital Expenditure	4,370,250
295 -	Department of Commerce	,,
	Operational Activities	206,300
	Recurrent Expenditure	198,300
	Capital Expenditure	8,000
	Total Expenditure	206,300
298 -	Department of Measurement Units, Standards and Services	
	Operational Activities	170,300
	Recurrent Expenditure	170,300
	Total Expenditure	170,300
299 -	National Intellectual Property Office of	
	Sri Lanka	
	Operational Activities	48,000
	Recurrent Expenditure	48,000
	Total Expenditure	48,000
300 -	Department of Food Commissioner	,
	Operational Activities	452,000
	Recurrent Expenditure	88,400
	Capital Expenditure	363,600
204	Total Expenditure	452,000
301 -	Department of Co-operative Development (Registrar of Co-operative Societies)	
	Operational Activities	91,800
	Recurrent Expenditure	70,600
	Capital Expenditure	21,200
	Total Expenditure	91,800
302 -	Co-operative Employees Commission	
	Operational Activities	21 700
	Operational Activities Recurrent Expanditure	21,700
	Recurrent Expenditure	20,300 1,400
	Capital Expenditure	
	Total Expenditure Grand Total	21,700
	Total Recurrent	9,372,100
	Total Capital	4,607,650
	Tour capital	4,764,450

Head 116 - Minister of Trade, Commerce and Food Security Summary

022 vised cimate 4,011,750 150,300 99,300
4,011,750 150,300
4,011,750 150,300
150,300
150,300
99,300
11,100
39,900
7,500
2,500
5,000
33,420
6,000
24,500
1,420
1,500
13,500
12,600
600
300
128,580
6,800
5,150
4,280
106,000 6,350
3,678,450
50,500
579,000
350
600
3,000,000
48,000
40,000
4,370,250
55,700
52,000
450
3,250
4,650
3,150
1,500
70,000
35,000
35,000
1,900
1,900
4,238,000
4,215,000
23,000
3,382,000
3,382,000

Employment Profile

Category	Approved	Actual
Senior Level	111	82
Tertiary Level	556	417
Secondary Level	207	140
Primary Level	125	101
Other (Casual/Temporary/Contract etc.)	9	10
Total	1,008	750

HEAD - 116 Minister of Trade, Commerce and Food Security 1 - Operational Activities 01 - Minister's Office

		Rs '000	
t	Category/Object/Item Description	2022	
rojec t	O	Revised	
Sub Project Object Item	Category/Object/Item Description	Estimate	
S O H	Recurrent Expenditure	31,700	
	Personal Emoluments	13,800	
1001	Salaries and Wages	7,100	
1002	Overtime and Holiday Payments	3,600	
1003	Other Allowances	3,100	
	Travelling Expenses	4,800	
1101	Domestic	800	
1102	Foreign	4,000	
	Supplies	6,400	
1201	Stationery and Office Requisites	1,200	
1202	Fuel	5,100	
1203	Diets and Uniforms	100	
	Maintenance Expenditure	2,700	
1301	Vehicles	2,400	
1302	Plant and Machinery	200	
1303	Buildings and Structures	100	
	Services	3,750	
1401	Transport	600	
1402	Postal and Communication	1,000	
1403	Electricity and Water	950	
1409	Other	1,200	
	Transfers	250	
1502	Retirement Benefits	200	
1506	Property Loan Interest to Public	50	
	Servants	. =	
	Capital Expenditure	1,700 1,450	
	Rehabilitation and Improvement of Capital Assets	1,450	
2002	Plant, Machinery and Equipment	200	
2003	Vehicles	1,250	
	Acquisition of Capital Assets	250	
2102	Furniture and Office Equipment	150	
2103	Plant, Machinery and Equipment	100	
	Total Expenditure	33,400	
Total Fina	Total Financing 33,40		
	mestic	33,400	
11 Doi	mestic Funds	33,400	

HEAD - 116 Minister of Trade, Commerce and Food Security 1 - Operational Activities

02 - Administration and Establishment Services(Internal Trade Section)

		Rs '000
#	ਲੂ Category/Object/Item Description	2022
rojec t	8 8	Revised
Sub Project Object Item	Category/Object/Item Description	Estimate
6 0 1	Recurrent Expenditure	183,100
	Personal Emoluments	73,400
1001	Salaries and Wages	50,000
1002	Overtime and Holiday Payments	3,400
1003	Other Allowances	20,000
	Travelling Expenses	900
1101	Domestic	400
1102	Foreign	500
	Supplies	15,400
1201	Stationery and Office Requisites	3,200
1202	Fuel	10,000
1203	Diets and Uniforms	800
1205	Other	1,400
	Maintenance Expenditure	5,300
1301	Vehicles	5,000
1302	Plant and Machinery	200
1303	Buildings and Structures	100
	Services	87,600
1401	Transport	3,600
1402	Postal and Communication	2,000
1403	Electricity and Water	2,100
1404	Rents and Local Taxes	76,000
1409	Other	3,900
-	Transfers	500
1505	Subscriptions and Contributions Fee	250
1506	Property Loan Interest to Public	250
	Servants	
	Capital Expenditure	5,700
	Rehabilitation and Improvement of	2,500
2001	Capital Assets	2 000
2001	Buildings and Structures	2,000
2003	Vehicles	500
	Acquisition of Capital Assets	2,900
2102	Furniture and Office Equipment	2,000
2103	Plant, Machinery and Equipment	900
	Capacity Building	300
2401	Staff Training	300
	Total Expenditure	188,800 188,800
Total Financing		
	mestic	188,800
11 Doi	mestic Funds	188,800

HEAD - 116 Minister of Trade, Commerce and Food Security 1 - Operational Activities

07 - Former State Ministry - 438-01-01

		Rs '000
45	Category/Object/Item Description	2022
rojec t		Revised
Sub Project Object Item		Estimate
S O H H	Recurrent Expenditure	9,100
	Personal Emoluments	4,100
1001	Salaries and Wages	2,200
1002	Overtime and Holiday Payments	1,100
1003	Other Allowances	800
	Travelling Expenses	500
1101	Domestic	500
	Supplies	1,570
1201	Stationery and Office Requisites	100
1202	Fuel	1,400
1203	Diets and Uniforms	70
	Maintenance Expenditure	2,300
1301	Vehicles	2,200
1302	Plant and Machinery	100
	Services	330
1401	Transport	100
1402	Postal and Communication	150
1403	Electricity and Water	30
1409	Other	50
	Transfers	300
1502	Retirement Benefits	300
	Capital Expenditure	500
	Rehabilitation and Improvement of	500
	Capital Assets	
2003	Vehicles	500
	Total Expenditure	9,600
Total Finance	-	9,600
Dom		9,600
11 Dom	estic Funds	9,600

HEAD - 116 Minister of Trade, Commerce and Food Security 1 - Operational Activities

08 - Former State Ministry - 438-01-02

	Rs '000
ਦੂ Category/Object/Item Description	2022
Category/Object/Item Description Gode Go	Revised
Sub Pr Item Financ	Estimate
Recurrent Expenditure	110,850
Personal Emoluments	59,000
1001 Salaries and Wages	40,000
1002 Overtime and Holiday Payments	3,000
1003 Other Allowances	16,000
Travelling Expenses	1,300
1101 Domestic	800
1102 Foreign	500
Supplies	10,050
1201 Stationery and Office Requisites	1,500
1202 Fuel	8,000
1203 Diets and Uniforms	450
1205 Other	100
Maintenance Expenditure	3,200
1301 Vehicles	3,000
1302 Plant and Machinery	100
1303 Buildings and Structures	100
Services	36,900
1401 Transport	2,500
Postal and Communication	2,000
1403 Electricity and Water	1,200
1404 Rents and Local Taxes	30,000
1409 Other	1,200
Transfers	400
1505 Subscriptions and Contributions Fee	100
1506 Property Loan Interest to Public	300
Servants	
Capital Expenditure	19,350
Rehabilitation and Improvement of Capital Assets	1,250
2002 Plant, Machinery and Equipment	250
2003 Vehicles	1,000
Acquisition of Capital Assets	1,500
2102 Furniture and Office Equipment	1,000
2103 Plant, Machinery and Equipment	500
Capacity Building	1,600
2401 Staff Training	1,600
001 Cooperative Development Programmes	15,000
2509 Other	15,000
Total Expenditure	130,200
Total Financing	130,200
Domestic	130,200
11 Domestic Funds	130,200

HEAD - 116 Minister of Trade, Commerce and Food Security 2 - Development Activities

05 - Industrial Development Programme

Recurrent Expenditure 3,050,000				Rs '000
Recurrent Expenditure 3,050,000	ಕ	j	Category/Object/Item Description	2022
Recurrent Expenditure 3,050,000	roje			Revised
Recurrent Expenditure 3,050,000	ub P	Objec tem		Estimate
007 Home Based Food Security Program 3,000,000 1508 Other 3,000,000 008 Payment of Retirement Benefits for CWE Retail Employees 50,000 1502 Retirement Benefits 50,000 Capital Expenditure 4,300,000 001 Establish of a Mega Showroom by Sri Lanka State Trading Corporation (Including Rajawasa) 5,000 2202 Development Assistance 5,000 002 Expand Lak Sathosa Outlets 30,000 2202 Development Assistance 30,000 005 Co-operative Wholesale Establishment (CWE) 50,000 2001 Buildings and Structures 50,000 006 Gap financing of the Settlement of Outstanding Loans obtained from Bank of Ceylon & People's Bank by Lanka Sathosa and Co-operative wholesale Establishment to import rice to protect consumers 4,200,000 2506 Infrastructure Development 4,200,000 009 Establishment of Economics Centers 15,000 2506 Infrastructure Development 7,350,000 Total Expenditure 7,350,000 Total Financing 7,350,000	0)	<u> </u>	,	3,050,000
Downstrict Course Course	007		-	3,000,000
CWE Retail Employees 1502 Retirement Benefits 50,000		1508	Other	3,000,000
Total Financing Total Fina	008			50,000
001 Establish of a Mega Showroom by Sri Lanka State Trading Corporation (Including Rajawasa) 5,000 2202 Development Assistance 5,000 002 Expand Lak Sathosa Outlets 30,000 2202 Development Assistance 30,000 005 Co-operative Wholesale Establishment (CWE) 50,000 2001 Buildings and Structures 50,000 006 Gap financing of the Settlement of Outstanding Loans obtained from Bank of Ceylon & People's Bank by Lanka Sathosa and Co-operative wholesale Establishment to import rice to protect consumers 4,200,000 2506 Infrastructure Development 4,200,000 009 Establishment of Economics Centers 15,000 2506 Infrastructure Development 15,000 Total Expenditure 7,350,000 Total Financing 7,350,000 Domestic 7,350,000		1502	- •	50,000
Sri Lanka State Trading Corporation (Including Rajawasa) 2202 Development Assistance 5,000 002 Expand Lak Sathosa Outlets 30,000 2202 Development Assistance 30,000 005 Co-operative Wholesale 50,000 Establishment (CWE) 2001 Buildings and Structures 50,000 006 Gap financing of the Settlement of Outstanding Loans obtained from Bank of Ceylon & People's Bank by Lanka Sathosa and Co-operative wholesale Establishment to import rice to protect consumers 2506 Infrastructure Development 4,200,000 009 Establishment of Economics Centers 15,000 2506 Infrastructure Development 7,350,000 Total Expenditure 7,350,000 Total Financing 7,350,000 Domestic 7,350,000			Capital Expenditure	4,300,000
002 Expand Lak Sathosa Outlets 30,000 2202 Development Assistance 30,000 005 Co-operative Wholesale Establishment (CWE) 50,000 2001 Buildings and Structures 50,000 006 Gap financing of the Settlement of Outstanding Loans obtained from Bank of Ceylon & People's Bank by Lanka Sathosa and Co-operative wholesale Establishment to import rice to protect consumers 4,200,000 2506 Infrastructure Development 4,200,000 009 Establishment of Economics Centers 15,000 2506 Infrastructure Development 15,000 Total Expenditure 7,350,000 Total Financing 7,350,000 Domestic 7,350,000	001		Sri Lanka State Trading Corporation	5,000
2202 Development Assistance 30,000 005 Co-operative Wholesale Establishment (CWE) 50,000 2001 Buildings and Structures 50,000 006 Gap financing of the Settlement of Outstanding Loans obtained from Bank of Ceylon & People's Bank by Lanka Sathosa and Co-operative wholesale Establishment to import rice to protect consumers 4,200,000 2506 Infrastructure Development 4,200,000 009 Establishment of Economics Centers 15,000 2506 Infrastructure Development 15,000 Total Expenditure 7,350,000 Total Financing 7,350,000 Domestic 7,350,000		2202	Development Assistance	5,000
Co-operative Wholesale Establishment (CWE) 2001 Buildings and Structures 50,000 006 Gap financing of the Settlement of Outstanding Loans obtained from Bank of Ceylon & People's Bank by Lanka Sathosa and Co-operative wholesale Establishment to import rice to protect consumers 2506 Infrastructure Development 4,200,000 009 Establishment of Economics Centers 15,000 2506 Infrastructure Development 7,350,000 Total Expenditure 7,350,000 Total Financing 7,350,000	002		Expand Lak Sathosa Outlets	30,000
Establishment (CWE) 2001 Buildings and Structures 50,000 006 Gap financing of the Settlement of Outstanding Loans obtained from Bank of Ceylon & People's Bank by Lanka Sathosa and Co-operative wholesale Establishment to import rice to protect consumers 2506 Infrastructure Development 4,200,000 009 Establishment of Economics Centers 15,000 2506 Infrastructure Development 7,350,000 Total Expenditure 7,350,000 Total Financing 7,350,000		2202	Development Assistance	30,000
O06 Gap financing of the Settlement of Outstanding Loans obtained from Bank of Ceylon & People's Bank by Lanka Sathosa and Co-operative wholesale Establishment to import rice to protect consumers 2506 Infrastructure Development 4,200,000 009 Establishment of Economics Centers 15,000 2506 Infrastructure Development 15,000 Total Expenditure 7,350,000 Total Financing 7,350,000 Domestic 7,350,000	005		-	50,000
Outstanding Loans obtained from Bank of Ceylon & People's Bank by Lanka Sathosa and Co-operative wholesale Establishment to import rice to protect consumers 2506 Infrastructure Development 4,200,000 009 Establishment of Economics Centers 15,000 2506 Infrastructure Development 15,000 Total Expenditure 7,350,000 Total Financing 7,350,000 Domestic 7,350,000		2001	Buildings and Structures	50,000
009 Establishment of Economics Centers 15,000 2506 Infrastructure Development 15,000 Total Expenditure 7,350,000 Total Financing 7,350,000 Domestic 7,350,000	006		Outstanding Loans obtained from Bank of Ceylon & People's Bank by Lanka Sathosa and Co-operative wholesale Establishment to import	4,200,000
2506 Infrastructure Development 15,000 Total Expenditure 7,350,000 Total Financing 7,350,000 Domestic 7,350,000		2506	Infrastructure Development	4,200,000
Total Expenditure 7,350,000 Total Financing 7,350,000 Domestic 7,350,000	009		Establishment of Economics Centers	15,000
Total Financing 7,350,000 Domestic 7,350,000		2506	Infrastructure Development	15,000
Domestic 7,350,000			Total Expenditure	7,350,000
, , , , , , , , , , , , , , , , , , ,	Tot	al Finan	ring	7,350,000
11 Domestic Funds 7,350,000				
	11	Dom	estic Funds	7,350,000

HEAD - 116 Minister of Trade, Commerce and Food Security 2 - Development Activities

06 - External Trade Development Programme

	Rs '000
ਦ Category/Object/Item Description	2022
ce C	Revised
Sub Project Item Description Category Object Item Description Category Categ	Estimate
Recurrent Expenditure	20,000
002 Sri Lanka Accreditation Board for	20,000
Conformity Assessment	
1503 Public Institutions (Personal	20,000
Emoluments)	
Capital Expenditure	5,000
002 Sri Lanka Accreditation Board for	5,000
Conformity Assessment	
Public Institutions	5,000
Total Expenditure	25,000
Total Financing	
Domestic	
11 Domestic Funds	25,000

HEAD - 116 Minister of Trade, Commerce and Food Security 2 - Development Activities

09 - Former State Ministry - 438-02-03

sed ate		
ate		
,000		
_		
_		
,000		
,000		
,000		
,000		
,000		
,000		
,000		
,000		
,000		
,000		
,000		
,000		
,000		
,000		
Total Financing 645,000		
,000		
,000		

Head 295 - Department of Commerce Summary

	Rs '000
Description	2022
	Revised
	Estimate
Recurrent Expenditure	198,300
Personal Emoluments	74,800
Salaries and Wages	47,800
Overtime and Holiday Payments	600
Other Allowances	26,400
Travelling Expenses	8,200
Domestic	200
Foreign	8,000
Supplies	7,200
Stationery and Office Requisites	2,000
Fuel	4,000
Diets and Uniforms	200
Other	1,000
Maintenance Expenditure	3,000
Vehicles	2,500
Plant and Machinery	500
Services	14,400
Transport	1,900
Postal and Communication	3,000
Electricity and Water	7,000
Other	2,500
Transfers	90,700
Subscriptions and Contributions Fee	90,000
Property Loan Interest to Public Servants	700
Capital Expenditure	8,000
Rehabilitation and Improvement of Capital	150
Assets Buildings and Structures	150
Acquisition of Capital Assets	750
Furniture and Office Equipment	750
Capital Transfers	
Development Assistance	7,000
Capacity Building	7,000
Staff Training	100
	206 200
Total Expenditure	206,300
Total Financing	206,300
Domestic	206,300

Employment Profile

Category	Approved	Actual
Senior Level	67	56
Tertiary Level	2	1
Secondary Level	61	43
Primary Level	21	16
Other (Casual/Temporary/Contract etc.)		
Total	151	116

HEAD - 295 Department of Commerce

1 - Operational Activities

01 - Trade Promotion

		Rs '000
# -	Category/Object/Item Description	2022
rojec	<u>5</u>	Revised
Sub Project Object Item	Category/Object/Item Description	Estimate
<u> </u>	Recurrent Expenditure	198,300
	Personal Emoluments	74,800
1001	Salaries and Wages	47,800
1002	Overtime and Holiday Payments	600
1003	Other Allowances	26,400
	Travelling Expenses	8,200
1101	Domestic	200
1102	Foreign	8,000
'	Supplies	7,200
1201	Stationery and Office Requisites	2,000
1202	Fuel	4,000
1203	Diets and Uniforms	200
1205	Other	1,000
	Maintenance Expenditure	3,000
1301	Vehicles	2,500
1302	Plant and Machinery	500
	Services	14,400
1401	Transport	1,900
1402	Postal and Communication	3,000
1403	Electricity and Water	7,000
1409	Other	2,500
	Transfers	90,700
1505	Subscriptions and Contributions Fee	90,000
1506	Property Loan Interest to Public Servants	700
	Capital Expenditure	8,000
	Rehabilitation and Improvement of	150
	Capital Assets	
2001	Buildings and Structures	150
	Acquisition of Capital Assets	750
2102	Furniture and Office Equipment	750
	Capital Transfers	7,000
2202	Development Assistance	7,000
009	Exploration of Export Markets	7,000
	Capacity Building	100
2401	Staff Training	100
	Total Expenditure	206,300
Total Finan	cing	206,300
-	nestic	206,300
11 Dom	estic Funds	206,300

Head 298 - Department of Measurement Units, Standards and Services Summary

	Rs '000
Description	2022
	Revised
	Estimate
Recurrent Expenditure	170,300
Personal Emoluments	169,000
Salaries and Wages	116,000
Other Allowances	53,000
Transfers	1,300
Property Loan Interest to Public Servants	1,300
Total Expenditure 17	
Total Financing	170,300
Domestic	170,300

Employment Profile

Category	Approved	Actual
Senior Level	16	10
Tertiary Level	30	3
Secondary Level	200	189
Primary Level	97	81
Other (Casual/Temporary/Contract etc.)		1
Total	343	284

HEAD - 298 Department of Measurement Units, Standards and Services

1 - Operational Activities

01 - Measurement, Standards and Metrological Services

		Rs '000
:t ode	Category/Object/Item Description	2022
rojec ce C		Revised
Sub Project Object Item		Estimate
S O H H	Recurrent Expenditure	170,300
	•	
	Personal Emoluments	169,000
1001	Salaries and Wages	116,000
1003	Other Allowances	53,000
	Transfers	1,300
1506	Property Loan Interest to Public	1,300
	Servants	
	170,300	
Total Finance	ing	170,300
Dome	estic	170,300
11 Domestic Funds		170,300

Head 299 - National Intellectual Property Office of Sri Lanka Summary

	Rs '000
Description	2022
	Revised
	Estimate
Recurrent Expenditure	48,000
Personal Emoluments	47,500
Salaries and Wages	33,000
Other Allowances	14,500
Transfers	500
Property Loan Interest to Public Servants	500
Total Expenditure 4	
Total Financing	48,000
Domestic -	- 48,000

Employment Profile

Category	Approved	Actual
Senior Level	15	10
Tertiary Level	5	3
Secondary Level	63	46
Primary Level	15	11
Other (Casual/Temporary/Contract etc.)		8
Total	98	78

HEAD - 299 National Intellectual Property Office of Sri Lanka 1 - Operational Activities

01 - Administration of the Code of Intellectual Property

		Rs '000	
t	ਊ Category/Object/Item Description	2022	
rojec t	8	Revised	
Sub Project Object Item	Category/Object/Item Description	Estimate	
	Recurrent Expenditure	48,000	
	Personal Emoluments	47,500	
1001	Salaries and Wages	33,000	
1003	Other Allowances	14,500	
	Transfers	500	
1506	Property Loan Interest to Public	500	
	Servants		
Total Expenditure			
Total Financing			
Do	mestic	48,000	
11 Do:	mestic Funds	48,000	

Head 300 - Department of Food Commissioner Summary

	Rs '000
Description	2022
	Revised Estimate
Recurrent Expenditure	88,400
Personal Emoluments	52,300
Salaries and Wages	33,000
Overtime and Holiday Payments	3,300
Other Allowances	16,000
Travelling Expenses	900
Domestic	400
Foreign	500
Supplies	4,200
Stationery and Office Requisites	2,100
Fuel	1,800
Diets and Uniforms	300
Maintenance Expenditure	4,800
Vehicles	1,600
Plant and Machinery	300
Buildings and Structures	2,900
Services	25,700
Postal and Communication	700
Electricity and Water	13,000
Rents and Local Taxes	4,000
Other	8,000
Transfers	500
Property Loan Interest to Public Servants	500
Capital Expenditure	363,600
Rehabilitation and Improvement of Capital	14,500
Assets	14,500
Buildings and Structures	10,000
Plant, Machinery and Equipment	2,000
Vehicles	2,500
Acquisition of Capital Assets	248,500
Furniture and Office Equipment	1,000
Plant, Machinery and Equipment	1,500
Buildings and Structures	246,000
Capacity Building	600
Staff Training	600
Other Capital Expenditure	100,000
Infrastructure Development	100,000
Total Expenditure	452,000
Total Financing	452,000
Domestic	395,500
Foreign	56,500

Employment Profile

Category	Approved	Actual
Senior Level	6	3
Tertiary Level	3	1
Secondary Level	111	37
Primary Level	92	33
Other (Casual/Temporary/Contract etc.)		
Total	212	74

HEAD - 300 Department of Food Commissioner

1 - Operational Activities

01 - Purchase and Distribution of Food

		Rs '000
せ	ਦੂ Category/Object/Item Description	2022
Sub Project Object Item	Category/Object/Item Description	Revised
Sub Pr Object Item	Finar	Estimate
<u> </u>	Recurrent Expenditure	88,400
	Personal Emoluments	52,300
1001	Salaries and Wages	33,000
1002	Overtime and Holiday Payments	3,300
1003	Other Allowances	16,000
	Travelling Expenses	900
1101	Domestic	400
1102	Foreign	500
	Supplies	4,200
1201	Stationery and Office Requisites	2,100
1202	Fuel	1,800
1203	Diets and Uniforms	300
	Maintenance Expenditure	4,800
1301	Vehicles	1,600
1302	Plant and Machinery	300
1303	Buildings and Structures	2,900
	Services	25,700
1402	Postal and Communication	700
1403	Electricity and Water	13,000
1404	Rents and Local Taxes	4,000
1409	Other	8,000
	Transfers	500
1506	Property Loan Interest to Public	500
	Servants	262.600
	Capital Expenditure Rehabilitation and Improvement of	363,600 4,500
	Capital Assets	4,500
2002	Plant, Machinery and Equipment	2,000
2003	Vehicles	2,500
	Acquisition of Capital Assets	2,500
2102	Furniture and Office Equipment	1,000
2103	Plant, Machinery and Equipment	1,500
	Capacity Building	600
2401	Staff Training	600
001	Renovation of existing paddy stores	10,000
2001	Buildings and Structures	10,000
002	Establishment of Temperature	246,000
	Controlled Ware House - Dambulla	
2104	Buildings and Structures	246,000
		150,000
	13	56,500
000	17	39,500
003	Maintenance of 8,000 MT rice buffer stock for Mandatory of SAARC food -	50,000
	Bank Security	
2506	Infrastructure Development	50,000
004	Loan Facility for Small and Medium	50,000
	rice Millers to maintain a rice buffer	
	stock	
2506	Infrastructure Development	50,000
	Total Expenditure	452,000

					Rs '000
#			Code	Category/Object/Item Description	2022
Sub Projec	Object	Item	Finance C		Revised Estimate
Tot	Total Financing 452,000			452,000	
		Do	mest	ic	395,500
11		Do	mest	ic Funds	356,000
17		For	reign	Finance Associated Costs	39,500
		For	reign		56,500
13		For	reign	Grants	56,500

Head 301 - Department of Co-operative Development (Registrar of Co-operative Societies)
Summary

	Rs '000
Description	2022
	Revised
	Estimate
Recurrent Expenditure	70,600
Personal Emoluments	58,000
Salaries and Wages	40,000
Overtime and Holiday Payments	1,000
Other Allowances	17,000
Travelling Expenses	500
Domestic	500
Supplies	2,100
Stationery and Office Requisites	1,000
Fuel	1,000
Diets and Uniforms	100
Maintenance Expenditure	3,200
Vehicles	2,500
Plant and Machinery	400
Buildings and Structures	300
Services	4,500
Postal and Communication	1,000
Electricity and Water	2,000
Rents and Local Taxes	500
Other	1,000
Transfers	2,300
Subscriptions and Contributions Fee	1,500
Property Loan Interest to Public Servants	800
Capital Expenditure	21,200
Rehabilitation and Improvement of Capital	700
Assets	
Plant, Machinery and Equipment	300
Vehicles	400
Capital Transfers	20,000
Development Assistance	20,000
Capacity Building	500
Staff Training	500
Total Expenditure	91,800
Total Financing	91,800
Domestic	91,800

Employment Profile

Category	Approved	Actual
Senior Level	12	6
Tertiary Level	9	7
Secondary Level	110	69
Primary Level	20	8
Other (Casual/Temporary/Contract etc.)		8
Total	151	98

HEAD - 301 Department of Co-operative Development (Registrar of Co-operative Societies) 1 - Operational Activities

01 - Development of Co-operative Sector

			Rs '000				
Ħ		Category/Object/Item Description	2022				
rojec		O 9	Revised				
Sub Project	Object Item	Category/Object/Item Description	Estimate				
S	0 #	Recurrent Expenditure	70,600				
001		Co-operative Development	70,600				
		Administration					
	1001	Salaries and Wages	40,000				
	1002	Overtime and Holiday Payments	1,000				
	1003	Other Allowances	17,000				
	1101	Domestic	500				
	1201	Stationery and Office Requisites	1,000				
	1202	Fuel	1,000				
	1203	Diets and Uniforms	100				
	1301	Vehicles	2,500				
	1302	Plant and Machinery	400				
	1303	Buildings and Structures	300				
	1402	Postal and Communication	1,000				
	1403	Electricity and Water	2,000				
	1404	Rents and Local Taxes	500				
	1409	Other	1,000				
	1505	Subscriptions and Contributions Fee	1,500				
	1506	Property Loan Interest to Public	800				
		Servants					
		Capital Expenditure	21,200				
001		Co-operative Development Administration	21,200				
	2002	Plant, Machinery and Equipment	300				
	2003	Vehicles	400				
	2202	Development Assistance	20,000				
	2401	Staff Training	500				
	Total Expenditure						
Tot	Total Financing						
100		mestic	91,800 91,800				
11		mestic Funds	91,800				

Head 302 - Co-operative Employees Commission Summary

	Rs '000
Description	2022
	Revised
	Estimate
Recurrent Expenditure	20,300
Personal Emoluments	12,900
Salaries and Wages	8,400
Overtime and Holiday Payments	200
Other Allowances	4,300
Travelling Expenses	150
Domestic	50
Foreign	100
Supplies	1,150
Stationery and Office Requisites	200
Fuel	850
Diets and Uniforms	100
Maintenance Expenditure	1,500
Vehicles	1,200
Plant and Machinery	100
Buildings and Structures	200
Services	4,500
Transport	600
Postal and Communication	300
Electricity and Water	200
Rents and Local Taxes	2,700
Other	700
Transfers	100
Property Loan Interest to Public Servants	100
Capital Expenditure	1,400
Acquisition of Capital Assets	1,100
Furniture and Office Equipment	100
Plant, Machinery and Equipment	1,000
Capacity Building	300
Staff Training	300
Total Expenditure	21,700
Total Financing	21,700
Domestic	21,700

Employment Profile

Category	Approved	Actual
Senior Level	3	3
Tertiary Level	1	
Secondary Level	13	7
Primary Level	6	5
Other (Casual/Temporary/Contract etc.)		
Total	23	15

HEAD - 302 Co-operative Employees Commission

1 - Operational Activities

01 - Regulation of Employees of Co-operative Societies

		Rs '000
#	ত্ত্ব Category/Object/Item Description	2022
Sub Project Object Item	Category/Object/Item Description	Revised
Sub Pr Object Item	inan	Estimate
N C H	Recurrent Expenditure	20,300
	Personal Emoluments	12,900
1001	Salaries and Wages	8,400
1002	Overtime and Holiday Payments	200
1003	Other Allowances	4,300
	Travelling Expenses	150
1101	Domestic 2. Domest	50
1102	Foreign	100
	Supplies	1,150
1201	Stationery and Office Requisites	200
1202	Fuel	850
1203	Diets and Uniforms	100
	Maintenance Expenditure	1,500
1301	Vehicles	1,200
1302	Plant and Machinery	100
1303	Buildings and Structures	200
	Services	4,500
1401	Transport	600
1402	Postal and Communication	300
1403	Electricity and Water	200
1404	Rents and Local Taxes	2,700
1409	Other	700
	Transfers	100
1506	Property Loan Interest to Public	100
	Servants	
	Capital Expenditure	1,400
	Acquisition of Capital Assets	1,100
2102	Furniture and Office Equipment	100
2103	Plant, Machinery and Equipment	1,000
	Capacity Building	300
2401	Staff Training	300
	21,700	
Total Finar	21,700	
Dor	21,700	
11 Dor	nestic Funds	21,700

Advance Accounts

THIRD SCHEDULE - REVISED ESTIMATE - 2022 Limits of Advance Accounts Activities

			I	П	III	IV	V
	Ministries / Departments	Item No.		Maximum	Minimum Limits	Maximum	Maximum
	· •			Limits of	of receipts to be	Limits of Debit	Limits of
				Expenditure of	credited to the	Balance of	Liabilities of
SRL			Activities of the Government	Activities of the Government	Accounts of	Activities of the Government	Activities of the Government
No			Activities of the Government	Government Rs.	Activities of the Government	Government Rs.	Government Rs.
				KS.	Rs.	KS.	KS.
1	His Excellency the President	00101	Advances to Public Officers	40,000,000	18,000,000	125,000,000	-
2	Office of the Prime Minister	00201	Advances to Public Officers	25,000,000	12,000,000	80,000,000	-
3	Judges of the Superior Courts	00401	Advances to Public Officers	1,000,000	300,000	3,000,000	-
4	Office of the Cabinet of Ministers	00501	Advances to Public Officers	3,500,000	3,200,000	25,000,000	-
5	Office of the Public Service Commission	00601	Advances to Public Officers	10,000,000	8,000,000	45,000,000	-
6	Judicial Service Commission	00701	Advances to Public Officers	3,000,000	1,500,000	15,000,000	-
7	National Police Commission	00801	Advances to Public Officers	3,000,000	2,200,000	15,000,000	-
8	Administrative Appeals Tribunal	00901	Advances to Public Officers	500,000	450,000	3,500,000	-
9	Commission to Investigate Allegations of Bribery	01001	Advances to Public Officers	12,000,000	7,000,000	40,000,000	-
10	or Corruption Commission to Investigate Allegations of	01002	Advancing monies to be used	100,000,000	1,000,000	275,000,000	-
	Bribery or Corruption		in bribery detection as bribes			, ,	
11	Office of the Finance Commission	01101	Advances to Public Officers	3,000,000	2,500,000	13,000,000	-
	Parliament	01601	Advances to Public Officers	30,000,000	28,000,000	150,000,000	_
<u> </u>	Office of the Leader of the House of Parliament	01701	Advances to Public Officers	2,000,000	1,200,000	6,000,000	_
		ļ					-
	Office of the Chief Government Whip of Parliament	01801	Advances to Public Officers	2,500,000	1,800,000	15,000,000	-
	Office of the Leader of the Opposition of Parliament	01901	Advances to Public Officers	2,500,000	1,700,000	10,000,000	-
16	Election Commission	02001	Advances to Public Officers	26,000,000	20,000,000	120,000,000	-
17	National Audit Office	02101	Advances to Public Officers	80,000,000	60,000,000	260,000,000	-
18	Office of the Parliamentary Commissioner for Administration	02201	Advances to Public Officers	1,000,000	700,000	5,200,000	-
19	Delimitation Commission	02501	Advances to Public Officers	500,000	150,000	2,000,000	-
20	Minister of Buddha Sasana, Religious and	10101	Advances to Public Officers	80,000,000	31,500,000	220,000,000	-
	Cultural Affairs Minister of Finance, Economic Stabilization and	10201	Advances to Public Officers	20,000,000	15,200,000	133,000,000	-
	National Policies Minister of Defence	10301	Advances to Public Officers	130,000,000	67,000,000	355,000,000	-
<u> </u>	Minister of Mass Media	10501	Advances to Public Officers	8,000,000	5,100,000	37,000,000	-
	Minister of Justice, Prisons Affairs and	11001	Advances to Public Officers	39,000,000	23,400,000	210,000,000	-
	Constitutional Reforms Minister of Health	11101	Advances to Public Officers	1,744,000,000	1,422,500,000	3,525,000,000	
<u></u>	Foreign Affairs Minister	11101	Advances to Public Officers	36,000,000	30,400,000	144,000,000	-
	Minister of Trade, Commerce and Food Security	11601	Advances to Public Officers	18,000,000	7,100,000	65,000,000	-
	Minister of Transport and Highways	11701	Advances to Public Officers	38,000,000	15,400,000	116,000,000	_
	Minister of Agriculture		Advances to Public Officers Advances to Public Officers	38,000,000 111,000,000	15,400,000 44,000,000	285,000,000	-
		11801	Advances to Public Officers Advances to Public Officers				-
	Minister of Power & Energy	11901	Advances to Public Officers Advances to Public Officers	9,500,000	7,200,000	43,000,000	-
	Minister of Tourism and Lands Minister of Urban Development and Housing	12201 12301	Advances to Public Officers Advances to Public Officers	30,000,000	12,500,000	115,000,000 474,000,000	-
	1			53,500,000	21,350,000		-
33	Minister of Education	12601	Advances to Public Officers	3,240,000,000	1,637,000,000	4,840,000,000	-

			I	II	III	IV	V
SRL No	Ministries / Departments	Item No.	Activities of the Government	Maximum Limits of Expenditure of Activities of the Government Rs.	Minimum Limits of receipts to be credited to the Accounts of Activities of the Government Rs.	Maximum Limits of Debit Balance of Activities of the Government Rs.	Maximum Limits of Liabilities of Activities of the Government Rs.
	Minister of Public Administration, Home Affairs, Provincial Councils and Local Government	13001	Advances to Public Officers	1,100,000,000	732,000,000	4,720,000,000	-
35	Minister of Plantation industries	13501	Advances to Public Officers	34,300,000	15,500,000	103,700,000	-
36	Minister of Industries	14901	Advances to Public Officers	90,000,000	36,200,000	210,000,000	-
37	Minister of Fisheries	15101	Advances to Public Officers	9,500,000	4,800,000	44,000,000	-
38	Minister of Environment	16001	Advances to Public Officers	20,000,000	8,000,000	60,000,000	-
	Minister of Wildlife and Forest Resources Conservation	16101	Advances to Public Officers	7,000,000	3,100,000	25,000,000	-
40	Minister of Water Supply	16601	Advances to Public Officers	7,000,000	4,000,000	33,000,000	-
	Minister of Women, Child Affairs and Social Empowerment	17101	Advances to Public Officers	80,000,000	38,000,000	190,000,000	-
	Minister of Ports, Shipping and Aviation	17601	Advances to Public Officers	11,500,000	5,200,000	43,000,000	-
43	Minister of Technology	18601	Advances to Public Officers	3,500,000	300,000	4,000,000	-
44	Minister of Investment Promotion	18701	Advances to Public Officers	1,500,000	300,000	2,000,000	-
45	Minister of Public Security	18901	Advances to Public Officers	90,800,000	72,550,000	110,000,000	-
46	Minister of Labour and Foreign Employment	19301	Advances to Public Officers	80,000,000	30,000,000	170,000,000	-
47	Minister of Sports & Youth Affairs	19401	Advances to Public Officers	56,000,000	19,000,000	145,000,000	-
48	Minister of Irrigation	19801	Advances to Public Officers	21,500,000	3,400,000	95,000,000	-
49	Department of Buddhist Affairs	20101	Advances to Public Officers	40,000,000	20,000,000	100,000,000	-
	Department of Muslim Religious and Cultural Affairs	20201	Advances to Public Officers	3,500,000	2,000,000	14,000,000	-
	Department of Christian Religious Affairs	20301	Advances to Public Officers	2,500,000	1,200,000	12,000,000	-
	Department of Hindu Religious and Cultural Affairs	20401	Advances to Public Officers	7,500,000	4,400,000	30,000,000	-
53	Department of Public Trustee	20501	Advances to Public Officers	3,800,000	2,300,000	14,000,000	-
54	Department of Cultural Affairs	20601	Advances to Public Officers	40,000,000	18,000,000	120,000,000	-
55	Department of Archaeology	20701	Advances to Public Officers	50,000,000	35,000,000	160,000,000	-
56	Department of National Museums	20801	Advances to Public Officers	25,000,000	10,000,000	70,000,000	-
	Department of National Archives	20901	Advances to Public Officers	7,000,000	3,100,000	30,000,000	-
	Department of Government Information	21001	Advances to Public Officers	13,000,000	8,700,000	50,000,000	-
	Department of Government Printing	21101	Advances to Public Officers	70,000,000	60,000,000	350,000,000	-
60	Department of Examination	21201	Advances to Public Officers	25,000,000	22,000,000	100,000,000	-
61	Department of Educational Publications	21301	Advances to Public Officers	15,000,000	9,300,000	65,000,000	-
62	Department of Educational Publications	21302	Printing & Publicity and Sales of Publications	4,600,000,000	4,600,000,000	12,000,000,000	1,600,000,000
63	Department of Technical Education and Training	21501	Advances to Public Officers	60,000,000	40,000,000	150,000,000	-
64	Department of Social Services	21601	Advances to Public Officers	25,000,000	15,300,000	80,000,000	-
65	Department of Probation and Child Care Services	21701	Advances to Public Officers	15,000,000	10,000,000	60,000,000	-
66	Department of Sports Development	21901	Advances to Public Officers	13,000,000	9,500,000	50,000,000	-
67	Department of Ayurveda	22001	Advances to Public Officers	50,000,000	36,000,000	140,000,000	-
68	Department of Labour	22101	Advances to Public Officers	100,000,000	70,000,000	290,000,000	-

			I	П	III	IV	V
	Ministries / Departments	Item No.		Maximum Limits of	Minimum Limits of receipts to be	Maximum Limits of Debit	Maximum Limits of
				Expenditure of	credited to the	Balance of	Liabilities of
SRL			Activities of the Government	Activities of the Government	Accounts of Activities of the	Activities of the Government	Activities of the Government
No			Treatment of the Government	Rs.	Government	Rs.	Rs.
					Rs.		
69	Sri Lanka Army	22201	Advances to Public Officers	3,550,000,000	3,000,000,000	4,000,000,000	-
<u></u>	Sri Lanka Navy	22301	Advances to Public Officers	500,000,000	400,000,000	600,000,000	-
71	Sri Lanka Navy	22302	Stores Advance Account (Explosive items)	550,000,000	450,000,000	200,000,000	-
72	Sri Lanka Air Force	22401	Advances to Public Officers	400,000,000	320,000,000	400,000,000	-
73	Department of Police	22501	Advances to Public Officers	1,200,000,000	1,000,000,000	1,200,000,000	-
74	Department of Immigration and Emigration	22601	Advances to Public Officers	40,000,000	30,000,000	180,000,000	-
75	Department of Registration of Persons	22701	Advances to Public Officers	45,000,000	40,000,000	170,000,000	-
76	Courts Administration	22801	Advances to Public Officers	500,000,000	350,000,000	1,500,000,000	-
77	Attorney General's Department	22901	Advances to Public Officers	25,000,000	17,000,000	80,000,000	-
78	Legal Draftsman's Department	23001	Advances to Public Officers	6,000,000	4,200,000	19,000,000	-
79	Department of Debt Conciliation Board	23101	Advances to Public Officers	1,000,000	400,000	5,000,000	-
80	Department of Prisons	23201	Advances to Public Officers	150,000,000	130,000,000	250,000,000	-
81	Department of Prisons	23202	Prisons Industrial and Agricultural Undertakings	110,000,000	120,000,000	65,000,000	15,000,000
82	Department of Government Analyst	23301	Advances to Public Officers	8,000,000	7,000,000	35,000,000	-
83	Office of the Registrar of the Supreme Court	23401	Advances to Public Officers	15,000,000	10,500,000	65,000,000	-
84	Law Commission of Sri Lanka	23501	Advances to Public Officers	2,000,000	700,000	7,000,000	-
85	Department of Official Languages	23601	Advances to Public Officers	7,000,000	5,200,000	29,000,000	-
86	Department of National Planning	23701	Advances to Public Officers	5,000,000	4,500,000	20,000,000	-
87	Department of Fiscal Policy	23801	Advances to Public Officers	3,500,000	1,800,000	16,000,000	-
88	Department of External Resources	23901	Advances to Public Officers	8,000,000	4,000,000	30,000,000	-
89	Department of National Budget	24001	Advances to Public Officers	8,000,000	5,000,000	35,000,000	-
90	Department of Public Enterprises	24101	Advances to Public Officers	4,000,000	3,400,000	18,000,000	-
91	Department of Management Services	24201	Advances to Public Officers	6,000,000	4,000,000	26,000,000	-
92	Department of Development Finance	24301	Advances to Public Officers	4,000,000	2,000,000	14,000,000	-
93	Department of Trade and Investment Policies	24401	Advances to Public Officers	3,500,000	2,700,000	14,000,000	-
94	Department of Public Finance	24501	Advances to Public Officers	4,000,000	3,900,000	15,000,000	-
95	Department of Inland Revenue	24601	Advances to Public Officers	90,000,000	85,300,000	415,000,000	-
96	Sri Lanka Customs	24701	Advances to Public Officers	60,000,000	52,000,000	250,000,000	-
97	Sri Lanka Customs	24702	Seized and forfeited goods Advance Account	18,000,000	6,000,000	85,000,000	-
98	Department of Excise	24801	Advances to Public Officers	46,000,000	40,000,000	200,000,000	-
99	Department of Treasury Operations	24901	Advances to Public Officers	8,000,000	6,000,000	35,000,000	-
100	Department of State Accounts	25001	Advances to Public Officers	4,500,000	2,800,000	16,000,000	-
101	Department of State Accounts	25002	Advances for Payments on behalf of other Governments	1,600,000	1,000,000	800,000	-
102	Department of State Accounts	25003	Miscellaneous Advances	10,000,000	2,000,000	200,000,000	-
<u> </u>	Department of Valuation	25101	Advances to Public Officers	25,000,000	20,000,000	115,000,000	-
<u></u>	Department of Census and Statistics	25201	Advances to Public Officers	40,000,000	32,000,000	150,000,000	-
	1		· · · · · · · · · · · · · · · · · · ·	. 2,200,000	,,	,,	

			I	П	III	IV	V
SRL No	Ministries / Departments	Item No.	Activities of the Government	Maximum Limits of Expenditure of Activities of the Government Rs.	Minimum Limits of receipts to be credited to the Accounts of Activities of the Government Rs.	Maximum Limits of Debit Balance of Activities of the Government Rs.	Maximum Limits of Liabilities of Activities of the Government Rs.
105	Department of Pensions	25301	Advances to Public Officers	42,000,000	40,000,000	200,000,000	-
106	Department of Registrar General	25401	Advances to Public Officers	80,000,000	62,000,000	290,000,000	-
107	District Secretariat , Colombo	25501	Advances to Public Officers	60,000,000	50,000,000	250,000,000	-
108	District Secretariat, Gampaha	25601	Advances to Public Officers	80,000,000	80,000,000	380,000,000	-
109	District Secretariat , Kalutara	25701	Advances to Public Officers	80,000,000	62,000,000	350,000,000	-
110	District Secretariat, Kandy	25801	Advances to Public Officers	70,000,000	61,000,000	250,000,000	-
111	District Secretariat , Matale	25901	Advances to Public Officers	53,000,000	45,000,000	220,000,000	-
112	District Secretariat, Nuwara-Eliya	26001	Advances to Public Officers	40,000,000	35,000,000	120,000,000	-
113	District Secretariat, Galle	26101	Advances to Public Officers	80,000,000	65,000,000	300,000,000	-
114	District Secretariat, Matara	26201	Advances to Public Officers	80,000,000	60,000,000	275,000,000	-
115	District Secretariat, Hambantota	26301	Advances to Public Officers	50,000,000	44,000,000	250,000,000	-
116	District Secretariat/ Kachcheri-Jaffna	26401	Advances to Public Officers	70,000,000	55,000,000	225,000,000	-
117	District Secretariat/ Kachcheri-Mannar	26501	Advances to Public Officers	15,000,000	12,000,000	65,000,000	-
118	District Secretariat/ Kachcheri-Vavuniya	26601	Advances to Public Officers	14,000,000	13,000,000	65,000,000	-
119	District Secretariat/ Kachcheri-Mullaitivu	26701	Advances to Public Officers	14,000,000	9,000,000	55,000,000	-
120	District Secretariat/ Kachcheri-Killinochchi	26801	Advances to Public Officers	14,000,000	11,000,000	50,000,000	-
121	District Secretariat/ Kachcheri-Batticaloa	26901	Advances to Public Officers	40,000,000	32,000,000	140,000,000	-
122	District Secretariat, Ampara	27001	Advances to Public Officers	70,000,000	50,000,000	245,000,000	-
123	District Secretariat/ Kachcheri-Trincomalee	27101	Advances to Public Officers	35,000,000	24,000,000	140,000,000	-
124	District Secretariat, Kurunagala	27201	Advances to Public Officers	85,000,000	84,000,000	350,000,000	-
125	District Secretariat, Puttalam	27301	Advances to Public Officers	50,000,000	50,000,000	220,000,000	-
126	District Secretariat, Anuradhapura	27401	Advances to Public Officers	65,000,000	62,000,000	280,000,000	-
127	District Secretariat, Polonnaruwa	27501	Advances to Public Officers	30,000,000	25,000,000	120,000,000	-
128	District Secretariat, Badulla	27601	Advances to Public Officers	60,000,000	46,000,000	220,000,000	-
129	District Secretariat, Monaragala	27701	Advances to Public Officers	35,000,000	30,000,000	140,000,000	-
130	District Secretariat, Ratnapura	27801	Advances to Public Officers	60,000,000	47,000,000	285,000,000	-
131	District Secretariat, Kegalle	27901	Advances to Public Officers	50,000,000	46,000,000	200,000,000	-
132	Departament of Project Management and Supervision	28001	Advances to Public Officers	4,000,000	3,000,000	20,000,000	-
133	Department of Agrarian Development	28101	Advances to Public Officers	350,000,000	280,000,000	500,000,000	-
134	Department of Irrigation	28201	Advances to Public Officers	230,000,000	165,000,000	800,000,000	-
135	Department of Forest Conservation	28301	Advances to Public Officers	60,000,000	45,000,000	316,000,000	-
136	Department of Wildlife Conservation	28401	Advances to Public Officers	50,000,000	45,000,000	270,000,000	-
137	Department of Agriculture	28501	Advances to Public Officers	250,000,000	200,000,000	1,000,000,000	-
138	Department of Agriculture	28502	Maintenance of Agricultural Farms and Seed Sales	660,000,000	660,000,000	70,000,000	-
139	Department of Land Commissioner General	28601	Advances to Public Officers	20,000,000	14,000,000	90,000,000	-
140	Department of Land Title Settlement	28701	Advances to Public Officers	15,000,000	15,000,000	70,000,000	-

			I	П	Ш	IV	V
	Ministries / Departments	Item No.		Maximum Limits of	Minimum Limits of receipts to be	Maximum Limits of Debit	Maximum Limits of
				Expenditure of	credited to the	Balance of	Liabilities of
SRL				Activities of the	Accounts of	Activities of the	Activities of the
No			Activities of the Government	Government Rs.	Activities of the Government	Government Rs.	Government Rs.
				KS.	Rs.	KS.	KS.
141	Department of Surveyor General of Sri Lanka	28801	Advances to Public Officers	130,000,000	130,000,000	420,000,000	-
142	Department of Export Agriculture	28901	Advances to Public Officers	40,000,000	35,000,000	140,000,000	-
143	Department of Fisheries and Aquatic Resources	29001	Advances to Public Officers	20,000,000	18,000,000	110,000,000	-
144	Department of Coast Conservation & Coastal Resource Management	29101	Advances to Public Officers	12,000,000	8,000,000	45,000,000	-
145	Department of Animal Production and Health	29201	Advances to Public Officers	35,000,000	24,000,000	130,000,000	-
146	Department of Rubber Development	29301	Advances to Public Officers	20,000,000	18,000,000	65,000,000	-
147	Department of National Zoological Gardens	29401	Advances to Public Officers	30,000,000	15,000,000	105,000,000	-
148	Department of Commerce	29501	Advances to Public Officers	5,000,000	2,500,000	22,000,000	-
149	Department of Import and Export Control	29601	Advances to Public Officers	4,000,000	2,500,000	25,000,000	-
150	Department of The Registrar of Companies	29701	Advances to Public Officers	7,000,000	5,000,000	35,000,000	-
151	Department of Measurement Units, Standards and Services	29801	Advances to Public Officers	6,000,000	4,000,000	30,000,000	-
152	National Intellectual Property Office of Sri Lanka	29901	Advances to Public Officers	5,000,000	3,000,000	17,000,000	-
153	Department of Food Commissioner	30001	Advances to Public Officers	5,000,000	3,000,000	30,000,000	-
154	Department of Co-operative Development (Registrar of Co-operative Societies)	30101	Advances to Public Officers	5,000,000	3,000,000	30,000,000	-
155	Co-operative Employees Commission	30201	Advances to Public Officers	2,000,000	600,000	7,000,000	-
156	Department of Textile Industries	30301	Advances to Public Officers	5,000,000	3,000,000	25,000,000	-
157	Department of Meteorology	30401	Advances to Public Officers	10,000,000	8,600,000	55,000,000	-
158	Department of Sri Lanka Railways	30601	Advances to Public Officers	500,000,000	450,000,000	1,500,000,000	-
159	Department of Sri Lanka Railways	30602	Railway Stores Advance Account	2,500,000,000	2,000,000,000	8,200,000,000	1,500,000,000
160	Department of Motor Traffic	30701	Advances to Public Officers	26,000,000	25,000,000	150,000,000	-
161	Department of Posts	30801	Advances to Public Officers	800,000,000	704,000,000	2,200,000,000	-
162	Department of Buildings	30901	Advances to Public Officers	25,000,000	17,000,000	95,000,000	-
163	Department of Government Factories	31001	Advances to Public Officers	28,000,000	18,000,000	125,000,000	-
164	Department of Government Factories	31002	Government Factory Stores Advance Account	120,000,000	120,000,000	40,000,000	30,000,000
165	Department of Government Factories	31003	Government Factory Work	400,000,000	390,000,000	190,000,000	1,000,000
166	Department of National Physical Planning	31101	Done Advance Account Advances to Public Officers	12,000,000	6,400,000	50,000,000	-
167	Department of Civil Security	32001	Advances to Public Officers	600,000,000	480,000,000	900,000,000	-
168	Department of National Botanical Gardens	32201	Advances to Public Officers	26,000,000	22,200,000	110,000,000	-
169	Department of Legal Affairs	32301	Advances to Public Officers	1,000,000	400,000	4,000,000	-
170	Department of Management Auditing	32401	Advances to Public Officers	3,500,000	2,500,000	20,000,000	-
171	Department of Community Based Corrections	32601	Advances to Public Officers	20,000,000	8,400,000	60,000,000	-
172	Department of Land Use Policy Planning	32701	Advances to Public Officers	18,000,000	14,000,000	80,000,000	-
173	Department of Manpower and Employment	32801	Advances to Public Officers	30,000,000	14,000,000	100,000,000	-
174	Department of Information Technology Management	32901	Advances to Public Officers	3,000,000	1,600,000	12,000,000	-
175	Department of Samurdhi Development	33101	Advances to Public Officers	400,000,000	280,000,000	800,000,000	-

			I	П	III	IV	V
SRL No	Ministries / Departments	Item No.	Activities of the Government	Maximum Limits of Expenditure of Activities of the Government Rs.	Minimum Limits of receipts to be credited to the Accounts of Activities of the Government Rs.	Maximum Limits of Debit Balance of Activities of the Government Rs.	Maximum Limits of Liabilities of Activities of the Government Rs.
176	Department of National Community Water Supply	33201	Advances to Public Officers	11,000,000	5,000,000	30,000,000	-
177	Office of the Comptroller General	33301	Advances to Public Officers	2,000,000	1,400,000	10,000,000	-
	Department of Multi - purpose Development Task Force	33401	Advances to Public Officers	40,000,000	16,000,000	50,000,000	-
179	National Education Commission	33501	Advances to Public Officers	1,500,000	500,000	7,500,000	-
180	Merchant Shipping Secretariat	33601	Advances to Public Officers	2,000,000	1,000,000	7,500,000	-
	Total			29,109,500,000	23,109,500,000	66,922,200,000	3,146,000,000