

LANKA
PHOSPHATE
LTD

MINISTRY OF INDUSTRIES

**ANNUAL REPORT 2023/24** 

# **VISION**

"To enrich the soil fertility in our motherland by providing phosphorus
nutrient with the
Optimum utilization of the
Eppawala phosphate deposit."



## **MISSION**

To

Fulfill the National Requirement
of Phosphate Fertilizer by being Self-Sufficient in
Phosphorus
Through

an Environment friendly and State of the art process"

# **CONTENTS**

	Introduction	01
>	Board of Director	02
>	Management Team	03-04
>	Chairman's Statement	05-06
>	Report of the Directors	07-10
>	Review of Operations 2023/24	11-14
>	Financial Highlights	15
>	Organizational Structure	16
>	Approved Cadre	17
>	Audit & Management Committee Report	18
>	Report of the Auditors	19 – 25
>	Financial Statements - Comprehensive Income Statement for the period	26
	- Statement of Financial Position as at 31.03.2024	27
	- Statement of Changes in Equity for the period	28
	- Statement of Cash flows for the period	29
	- Notes to the Financial Statements	30-45
	- Corporate information, Significant Accounting Judgments, Estimates & Assumptions	46-54
>	Notice of the Meeting	55
>	Form of Proxy	56

#### INTRODUCTION

#### **Company Name**

Lanka Phosphate Ltd (PB 308)

#### **Domicile and Legal Form**

Lanka Phosphate Ltd was incorporated on July 10, 1992 as a Limited Liability Company under the Companies Act No. 17 of 1982 in terms of the conversion of Public Corporations or Government Owned Business undertakings in to Public Companies Act No. 23 of 1987 to take over the Eppawala Phosphate project of State Mining and Mineral the Development Corporation. However. subsequently the Company has re-register under the Companies Act No. 07 of 2007

# **Principal Activities and Nature of Operations**

The principal activities of the company are excavating, processing and selling of Rock Phosphate, which is used as a fertilizer for perennial agricultural crops.

#### **Board of Directors**

Mrs.G.A.M.S.P.Ambanwela - Chairperson
Ms. G.W.M.U. Fonseka - Director
Mr. L.A.S. Liyanarachchi - Director
Mr.K.D.S. Abepala - Director
Mr. D.M.B.G. Jayathilaka - Director
Mr. L.N.P. Perera - Director

#### **Company Secretary**

Messer Kalrupco Management

Services (Pvt) Ltd.

No 06, Balahenamulla Lane, Colombo 06.

#### **Ultimate Parent Company**

The company's issued shares are fully owned by the Secretary to the Treasury on behalf of the Government of Sri Lanka

#### **Line Ministry**

The Ministry of Industries State Ministry of Primary Industries No 561/3, Alvitigala MW Colombo 05.

#### **Registered Office**

No 73 1/1, New Kelani Bridge Rd, Colombo 14.

Tel: 0112459906/7 Fax: 0112459908

#### **Auditors**

Auditor General National Audit Office No 306/72, Polduwa Rd, Battaramulla

#### **Tax Consultants**

Amerasekara & Co.
Chartered Accountants
12, Rotunda Gardens, Colombo 03

#### Bankers

Bank of Ceylon Peoples Bank National Savings Bank

# **BOARD OF DIRECTORS**



Mrs. G.A.M.S.P.Ambanwela Chairperson



Mrs. G.W.M.U Fonseka Director



Mr. L.A.S. Liyanarachchi Director



Mr. K.D.S Abeypala Director



Mr. L.N.P Perera Director



Mr. D.M.B.G Jayathilake Director

### **MANAGEMENT TEAM**



Mr. U.A Dayananda General Manager



Mr. R.M.P Karunarathna Deputy General Manager



Mr. D.G.U. Chamara Finance Manager



Mr. S.D Rupasinghe Operations Manager



Mr. M.M.D.Thilakerathna Human Resource Manager



Capt. K.G.R.P.Kiriella Security Manager



Mr. D.R.K.Thilakerathne Accountant



Mr.R.A.A.P. Ranasinghe Marketing Executive



Mr. D.B Keeriyawatta Internal Auditor



Mr. L.L.D.I Pathum Production Engineer



Mr.A.M. Sanath Bandara Mechanical Engineer



Mr. S.S.S Senarathna Assistant Marketing Manager



Mr. S.A. Abeysiri Supplies Officer



Mr. .M.A.R.K.Manchanayake Personnel Officer (Adm. & HR)



Mr. D.R Gunarathna Mill Officer



Mr. D.S.M Dissanayake Stores Officer



Mr. D.S.C.K Dehiwaththa R & D Officer

#### CHAIRMAN'S STATEMENT

Rock phosphate is an important mineral with numerous source uses and applications in agriculture and other industries. Phosphate is an essential nutrient needed for plant growth and development. Global phosphate consumption has varied from fertilizer industry to detergents industry, ceramic industry and many other industries. In the world market rock phosphate is accepted and marketed as an "organic alternative" to chemical phosphate fertilizer as it is perceived as being more natural and sustainable.

The world phosphate reserves are limited and non-renewable; thus, it should be utilized with effective, optimal sustainable mining procedures. Eppawala phosphate deposit is a valuable natural phosphate reserve in Sri Lanka with 33-40% of P2O5, considered to be one of the richest and unique phosphate deposits in the world. Eppawala Phosphate deposit was discovered in 1971 and the estimates show it consists of 60 million metric tons of phosphate. Rock Phosphate fertilizer is produced by Lanka Phosphate Limited (LPL) through mining and processing to fulfill the local phosphate fertilizer requirement in the country. With the current capacity, LPL produces around 50,000 mt of Eppawala Rock Phosphate (ERP) annually, for local requirement and it reaches to the farmers through private and public fertilizer companies. Currently LPL produces two types of rock phosphate fertilizers namely Eppawala Rock Phosphate (ERP) and High-Grade

Eppawala Rock Phosphate (HERP) which are used as phosphate fertilizer for perennial crops in the country.

Lanka Phosphate Ltd (LPL) was incorporated on 10th July, 1992 in terms of the conversion of public corporations government owned business undertaking into Public Companies Act, No 23 of 1987 to take over the Eppawala Phosphate Project of the State Mining & Mineral Development Corporation. It is fully owned by the Secretary to the Treasury on behalf of the Government of Sri Lanka. LPL becomes a fully independent organization with separation from 'Bogala Graphite Ltd' in November 1998.

According to the government policy framework, LPL has to play a leading and crucial role in fertilizer manufacturing industry in the country.

The financial year 2023/2024 ended achieving a gross turnover of Rs.1,080 Million which is significant improvement when compare to the last year achievement of Rs. 546 million. The ability to supply of High Grade Rock Phosphate for customers who purchased aiming foreign markets had resulted such a growth in turnover. At the same time the company recorded an operating profit of Rs. 239.6 million despite an operating loss of Rs. 39.8 million (Re-stated) in last year. Increase in turnover over 97% last year had helped for such a remarkable achievement. Accordingly, LPL would be able to record a Rs. 363.3 million Profit before Tax (PBT) due increase in overall performances of the company during the period.

Board of Company Directors are committed to work out solutions to develop the existing as well as new business opportunities for the optimal utilization of Eppawala Phosphate deposit. It has been recognized the importance and national need of a more soluble type of phosphate fertilizer for short-term crops to be manufactured and action are being taken to manufacture Single Super Phosphate (SSP), locally, as the next immediate requirement in the industry. And also the management is in the process of streamlining the process of exporting rock phosphate international market by being a direct or indirect exporter.

As a responsible state company, LPL works in accordance with government policies and taking steps to adhere to the international quality standards of Rock Phosphate, having introduced standardized processes and infrastructure

facilities with qualified officers and standardized equipment.

Furthermore, there are some actions had been taken to introduce human friendly working environments and staff training programs to develop the necessary skills at all levels of staff to be conversant with the new developments in their respective fields.

In conclusion, I greatly appreciate the guidance, encouragement and support extend by Political leadership, Ministry of Industries, General Treasury and Board of Directors for all achievements under many disturbances and limitations, during the year.

I wish all the success to Lanka Phosphate Ltd for its future endures.

G.A.M.S.P.Ambanwela

Chairperson

Shouwela

Lanka Phosphate Limited

#### REPORT OF THE DIRECTORS

The Directors of Lanka Phosphate Limited, (the Company) present herewith the Audited Accounts for the year ended 31st March 2024 and the Annual Report for the year ended 31st March 2024.

#### 1.0 Company Name

Lanka Phosphate Ltd (Reg. no PB 308)

#### 2.0 Domicile and Legal Form

Lanka Phosphate Ltd was incorporated on July 10, 1992 as a Limited Liability Company under the Companies Act No. 17 of 1982 in terms of the conversion of Public Corporations or Government Owned **Business** undertakings in **Public** to Companies Act No. 23 of 1987 to take over the Eppawala Phosphate project of the State Mining and Mineral Development Corporation. However, subsequently the Company has re-register under the Companies Act No. 07 of 2007

# 3.0 <u>Principal Activities and Nature of</u> <u>Operations</u>

The principal activities of the company are excavating, processing and selling of Rock Phosphate, which is used as a fertilizer for perennial agricultural crops.

#### 4.0 Financial Statement

Directors are satisfied that the financial statement attached hereto gives a true and

fair view of the state of affairs of the Company as at the Balance Sheet date. The Directors consider that in preparing these Financial Statements, suitable accounting policies have been used, which are applied consistently and supported by reasonable and prudent judgment and estimates. They are of the opinion that there been no significant change in the accounting policies which warrant disclosure in this report. The Directors have taken such steps as are responsibly open to them to safeguard the assets of the Company and to prevent and detect fraud or irregularities.

# **5.0 <u>Financial Statements and Accounting</u> Policies**

The Directors consider that in preparing these Financial Statements, suitable Accounting Policies have been selected which are applied consistently while reasonable and prudent judgments and estimates have been made so that the form and substance of transaction are properly reflected.

# 6.0 Property, Plant & Equipment, their Valuation and Depreciation

Investment on property plant and equipment for the year is Rs 8,260,285.00. It includes the cost of equipment purchased for upgrading Lab Facilities, which are significant in amounts.

Details of the status and movements of Property plant and Equipment, their Valuation and deprecation are given in Note 5.0 of Note to the Financial Statements.

#### 7.0 Taxation

The company was taxable at 30% for Business Income and Other income for the year. LPL was liable to pay VAT on its turnover, with effect from 01.01.2024, since, only the bio-fertilizer had been included in the VAT exemption schedule w.e.f that date. Total VAT payment for the last quarter of the financial year was Rs. 32.0 million.

#### 8.0 Dividends

Rs. 200.0 million dividend was declared and paid for the year 2022/23 and also an interim dividend of Rs. 75.0 million was paid for the year under review.

#### 9.0 Stated Capital

The Stated Capital of the Company altogether Rs. 72,510,000/- consisting of 7,251,000 ordinary shares. There was no change in the Stated Capital for the year under review.

#### 10.0 Shareholding

In terms of Section 2(3) of the Conversion of Public Corporations or Government Owned Business Undertakings into Public Companies Act No. 23 of 1987 the sole shareholder is the Company is Secretary to the Treasury (in his official capacity) for on behalf of the state.

As at 31<sup>st</sup> March 2024, the shareholding details of the company are as follows; Secretary to the Treasury (in his official capacity) 7,251,000 ordinary shares
Lanka Phosphate Limited is a Shareholder of GSMB Technical Services (Private)
Limited and holding 100,000 of ordinary shares (Rs. 10/- each).

The Percentage of said shareholding is 16.66%.

#### 11.0 Changes in Shareholdings

There have been no changes to the Shareholding of the Company as at 31.03.2024.

#### 12.0 Corporate Social Responsibility

No significant contribution had been made by the company for charitable purposes & CSR during the year under review.

#### 13.0 Employees

The total cost of personnel during the year was Rs. 409,335,027.00. The average number of persons employed by the Company at the end of the year was 299.

#### 14.0 Directors

The following Directors held the office at the year end, under review.

Mrs.G.A.M.S.P.Ambanwela - Chairperson
Ms. G.W.M.U. Fonseka - Director
Mr. L.A.S. Liyanarachchi - Director
Mr. K.D.S. Abepala - Director
Mr. D.M.B.G. Jayathilaka - Director
Mr. L.N.P. Perera - Director

# 15.0 Resignation and Appointment of Directors

Dr. S.H.P. Manjula – Director (24.01.2024) resigned during the year and, Mr. L.A.S. Liyanarachchi – Director (24.01.2024) newly appointed during the year of 2023/24.

#### 16.0 <u>Director remuneration & Expenses</u>

Rs. 4,632,199/- was paid as Directors remuneration and fees during the year under review.

#### 17.0 Statutory Payments

The Directors, to their best of their knowledge and the belief are satisfied that all statutory payments due to the Government and to Employment Provident Fund and Employees Trust Fund have been paid accurately and on time.

#### 18.0 Compliance

The company has not engaged in activities that contravene the laws or regulations that are applicable in Sri Lanka or elsewhere.

#### 19.0 Going Concern

satisfied The Directors are that the company has adequate resources to continue their operations in the foreseeable future and accordingly the financial statements are prepared on the going concern basis. A disclosure had been made under Notes to Financial Statements.

#### 20.0 Corporate Governance

The Board of Directors ensures good corporate Governance. It is the duty of the Board of Directors to ensure that the performance is in line with the company objectives as a public enterprise as well as the objectives and expectations of the stakeholders.

#### 21.0 Risk Management

The Company consciously fulfills its statutory and legal requirement to ensure that its exposure to legal risk is eliminated or minimized.

#### 22.0 Auditors

Government Auditors, are the present Auditors of the Company.

A resolution proposing that the Directors be authorized to determine the remuneration of Auditors will be tabled at the Annual General Meeting.

Total audit fees provided for year 2023/24 is Rs. 400,000.00 and fees incurred for tax consultation services by Messrs Ameresekara & Company for the year is Rs. 273,655/-.

As far as the Directors are aware, the Auditors did not have any relationship with the Company or its subsidiaries that would have an impact on their independence.

FOR AND BEHALF OF THE BOARD OF DIRECTORS

Chairperson

G.W. MADUSHA UDANI FONSEKA Director

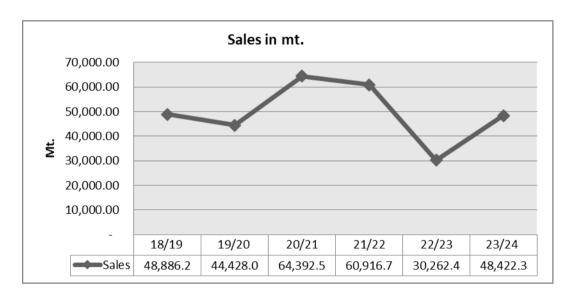
Director

#### **REVIEW OF OPERATIONS 2023/24**

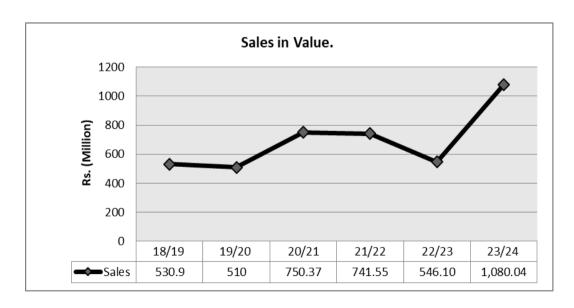
#### 1.0 TURNOVER

Company has recorded a turnover of 1,080 million when compare to the Rs. 546.1 million in 2022/23. This is a remarkable increase over 60% in quantity and 97% in value. Demand for High Grade Rock Phosphate (over 28% P2O5) had resulted hire turnover for the year.

#### Value (Rs. Million)



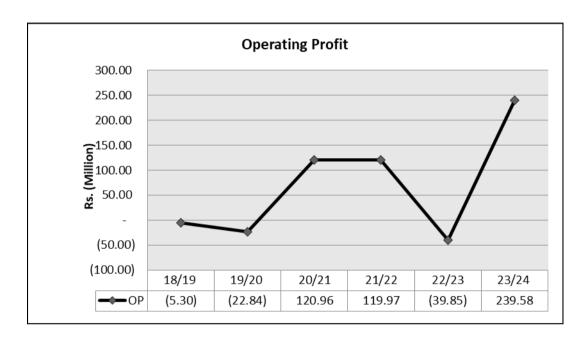
#### Quantity (mt.)



#### 02. PROFITABILITY

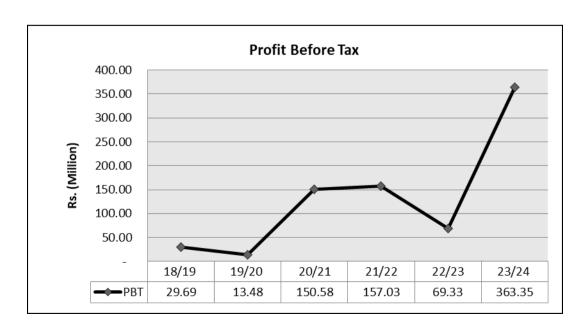
#### **Operating Profit**

Company recorded an Operating profit of Rs. 239.58 million for the financial year 2023/24, despite the operating loss of 39.85 million (Re-stated) recorded in last year. It is a remarkable achievement and higher margin in High Grade Phosphate had determined the above results.



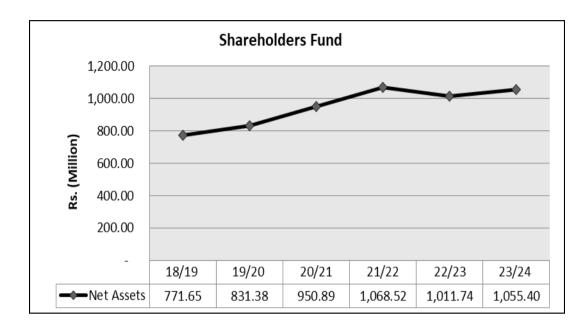
#### **Profit before Tax (PBT)**

Company had recorded a PBT of Rs. 363.35 million for the year, which is a recordable achievement despite poor performance in last year of 2022/23.



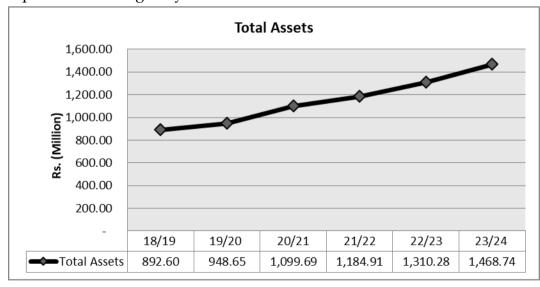
#### 03. SHAREHOLDERS FUND

Net assets position has slightly increased over last year and recorded Rs. 1.06 at the end of year 2023/24.



#### 04. TOTAL ASSETS

Total Assets value has gone up from Rs. 1.310 billion to 1.469 billion during the year. This is mainly due to increase of Fixed Deposit and Cash and Cash Equivalents during the year.



## **Projects & Infrastructure Development**

- I. Developed the sample testing and quality assurance process by engaging qualified officers and providing standardized equipment. National and International certification level - (Lab Accreditation) had been started and expect to complete during year 2024/2025.
- II. Renting out the Factory roof at Eppawala Site for Solar power generation, had already been completed and hope to earn an additional income of 1.0 million near future.
- III. Operational Plan to utilize the non-operating Crusher Machine had been prepared and expect to add same for regular operations of the company from year 2024/2025
- IV. Expansion of finished good Store's with a roof had already been completed and it increased the loading capacity even in the rainy days without any interruption.
- V. Action had been taken to purchase LPL owned Production Vehicles for mining operation, instead of hired vehicle.

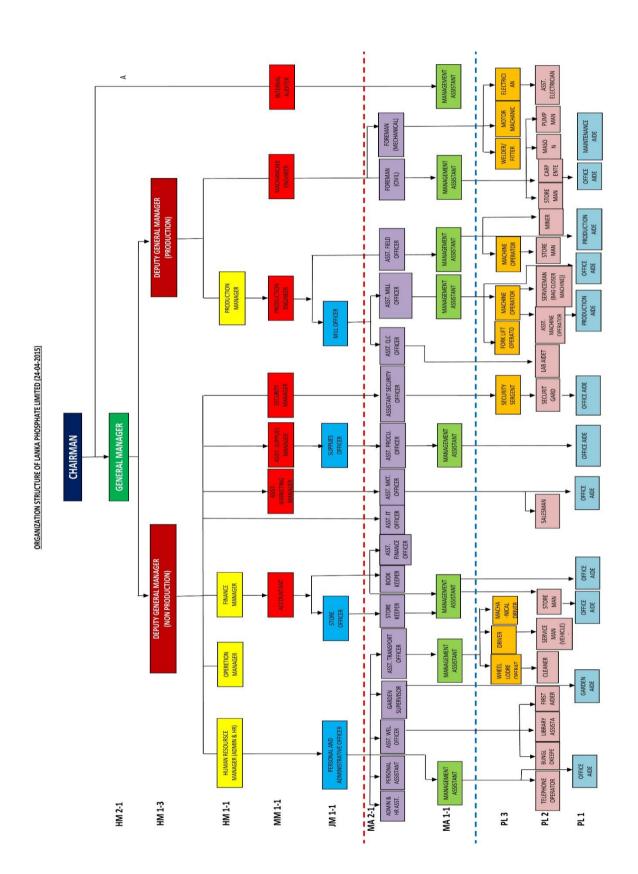
General Manager

# FINANCIAL HIGHLIGHTS

FOR THE YEAR				(Rs. '00	00)
	2023/24	2022/23	2021/22	2020/21	<u>2019/20</u>
Revenue	1,080,039	546,100	741,553	750,374	510,004
Profit / (Loss) Before Tax	363,349	69,334	157,030	150,582	13,480
Net Profit / (Loss) for the Year	239,415	44,037	122,783	124,017	5,489
Total Comprehensive income	243,662	15,977	147,631	117,494	18,821
AS AT YEAR END					
	2023/24	2022/23	2021/22	2020/21	<u>2019/20</u>
Shareholder's Funds	1,055,404	1,011,742	1,068.519	950,888	831,378
Working Capital	894,396	806,854	798,299	685,183	528,312
Total Assets	1,468,740	1,310,280	1,184,905	1,099,694	948,648
Staff Cost	409,335	320,410	351,356	325,078	303,310
No of Employees (No)	299	315	336	325	333
PER SHARE					
	2023/24	2022/23	2021/22	2020/21	<u>2019/20</u>
Earnings (Rs.)	33.02	6.07	16.93	17.10	0.76
RATIOS					
	2023/24	2022/23	2021/22	2020/21	<u>2019/20</u>
GP Ration	50.6%	37.8%	46.8%	46%	37%
PBT Ratio	33.6%	12.7%	21.2%	20.1%	2.6%
Current Ratio (Times)	3.76	4.76	13.97	10.70	14.56
Return on Shareholders' Funds (%)	22.68%	4.35%	11.49%	13.04%	0.66%

# 3/11/2019 3:30:49 PM

## ORGANISATIONAL STRUCTURE



## APPROVED CADRE

Category	Salary Code	Designation	No of Positions
Higher Manager	HM - 2-1	General Manager	01
	HM - 1-3	Deputy General Manager - Production	01
		Deputy General Manager – Non Production	01
	HM - 1-1	Finance Manager	01
		Production Manager	01
		Operations Manager	01
		Admin. & HR Manager	01
Middle Manager	MM - 1-1	Accountant	01
		Mechanical Engineer	01
		Production Engineer	01
		Internal Auditor	01
		Assistant Supplies Manager	01
		Assistant Marketing Manager	01
		Security Manager	01
Junior Manager	JM - 1 – 1	Supplies Officer	01
		Admin. Officer (Adm. & HR)	01
		Mill Officer	01
		Stores Officer	01
Management Assistant	MA 2-1		28
	MA 1-1		30
Primary Level	PL - 3		73
	PL - 2		80
	PL - 1		120
TOTAL			349

#### AUDIT & MANAGEMENT COMMITTEE REPORT

The Audit & Management Committee is a sub Committee which is responsible to the Board of Directors. The Chairman of the Committee is the Director who represents the General Treasury and two other Non-Executive Directors are the other members of the Committee. An officer from Auditor General's Department and the Chief Internal Auditor of the Line Ministry are representing the Committee as observers.

#### **MEETINGS**

The Audit & Management Committee was able to meet Four times during the year of 2023/24. The Committee reviewed and evaluated the Audit Reports submitted by the Internal Auditors as well as the external auditors and the efficiency of existing controls in order to ensure the safeguard of the assets of the Company.

#### **CONCLUSION**

After scrutinizing the reports thoroughly the committee has given the instructions to the management for rectifying the issues highlighted in relation to the Company's Accounting policies, operational controls and risk management process. Further, some of the crucial matters were referred to the Board of Directors for their due consideration and necessary action

G.W. MADUSHA UDANI FONSEKA Director

Chairman
Audit and Management Committee
Lanka Phosphate Ltd

#### REPORT OF THE AUDITORS



# ජාතික විගණන කාර්යාලය

தேசிய கணக்காய்வு அலுவலகம் NATIONAL AUDIT OFFICE



අයිඩබලිවරම/සි/එල්පීඑල්/1/23

2024 ඔක්තෝම්බර් /6 දින

සභාපති,

ලංකා පොස්පේට් ලිම්ටඩ්.

extstyle exනෛතික හා නියාමන අවශාතා පිළිබඳව 2018 අංක 19 දරන ජාතික විගණන පනතේ 12 වන වගන්තිය පුකාරව විගණකාධිපති වාර්තාව

#### 1. මූලා පුකාශන

#### 1.1 තත්ත්වාගණනය කළ මතය

ලංකා පොස්පේට් ලිමිටඩ්හි ("සමාගම") 2024 මාර්තු 31 දිනට මූලාෳ තත්ත්ව පුකාශනය සහ එදිනෙන් අවසන් වර්ෂය සඳහා වු මූලාඃ කාර්යසාධන පුකාශනය, හිමිකම් වෙනස්වීමේ පුකාශනය සහ එදිනෙන් අවසන් වර්ෂය සදහා වු මුදල් පුචාහ පුකාශනය සහ පුමාණාත්මක ගිණුම්කරණ පුතිපත්තිවලට අදාළ තොරතුරු ද ඇතුළත් මූලා පුකාශනවලට අදාළ සටහන්වලින් සමන්විත 2024 මාර්තු 31 දිනෙන් අවසන් වර්ෂය සඳහා වූ මූලා පුකාශන, ශුී ලංකා පුජාතාන්තික සමාජවාදී ජනරජයේ ආණ්ඩුකුම වාාවස්ථාවේ 154(1) වාාවස්ථාව සමහ සංයෝජිතව කියවිය යුතු 2018 අංක 19 දරණ ජාතික විගණන පනතේ විධිවිධාන පුකාරව මාගේ විධානය යටතේ විගණනය කරන ලදී. ආණ්ඩුකුම වාවස්ථාවේ 154(6) වාවස්ථාව පුකාරව මාගේ වාර්තාව යථා කාලයේදී පාර්ලිමේන්තුවේ සභාගත කරනු ලැබේ.

මාගේ චාර්තාවේ තත්ත්වාගණනය කළ මතය සඳහා පදනම කොටසේ විස්තර කර ඇති කරුණුවලින් වන බලපෑම හැර, සමාගමේ මූලා පුකාශන තුළින් 2024 මාර්තු 31 දිනට මුලා තත්ත්වය සහ එදිනෙන් අවසන් වර්ෂය සදහා ඒවායේ මූලා කියාකාරිත්වය හා මුදල් පුවාහ ශී ලංකා ගිණුමකරණ පුමිතිවලට අනුකූලව සතා හා සාධාරණ තත්ත්වයක් පිළිබිඹු කරන බව මා දරන්නා වූ මතය වේ.

+94 11 2 88 72 23

No. 306/72, Polduwa Road, Battaramulla, Sri Lanka.







ag@auditorgeneral.gov.lk



www.naosl.gov.lk

இல. 306/72. பொல்காவ வீகி, பக்காமுல்

#### 1.2 තත්ත්වාගණනය කළ මතය සඳහා පදනම

- (අ) ඇඹරුම් යන්නු සඳහා 2022 වර්ෂයේ රු.15,816,482 ක වටිනාකමකට ආනයනය කළ රබර් බුෂ් එම වර්ෂයේදීම ලැබුණද සාමානා නොග ගිණුමට හර නොකර අත්තිකාරම් යටතේ ගිණුමගත කර තිබුණි.
- (ආ) 2014 වර්ෂයේදී මිලදී ගත් ඇඹරුම යන්තුය ස්ථාපිත කිරීමට අවශා අත්තිචාරම සකස් කිරීම සඳහා ගෙවන ලද රු.3,450,000 ක මුදල සමාලෝචිත වර්ෂය වන විටත් යල් පැනගිය තොග යටතේ ගිණුම්ගත කර තිබුණි.

ශී ලංකා විගණන පුමිතිවලට (ශී.ලං.වි.පු) අනුකූලව මා විගණනය සිදු කරන ලදී. මෙම විගණන පුමිති යටතේ වූ මාගේ වගකීම, මෙම වාර්තාවේ මූලා පුකාශන විගණනය සම්බන්ධයෙන් විගණකගේ වගකීම යන කොටසේ තවදුරටත් විස්තර කර ඇත. මාගේ මතය සඳහා පදනමක් සැපයීම උදෙසා මා විසින් ලබාගෙන ඇති විගණන සාක්ෂි පුමාණවත් සහ උවිත බව මාගේ විශ්වාසයයි.

#### 1.3 සමාගමේ 2023 වාර්ෂික වාර්තාවේ ඇතුළත් අනෙකුත් තොරතුරු

මෙම විගණන වාර්තාවේ දිනට පෙර මා ලබාගත් සමාගමේ 2023 වාර්ෂික වාර්තාවේ ඇතුළත් කර ඇති නමුත් මූලා පුකාශන සහ ඒ පිළිබඳව වූ මාගේ විගණන වාර්තාවේ ඇතුළත් නොවන තොරතුරු, අනෙකුත් තොරතුරු යන්නෙත් අදහස් වේ. මෙම අනෙකුත් තොරතුරු සඳහා කළමනාකරණය වගකිව යුතුය.

මූලා පුකාශන සම්බන්ධයෙන් වූ මගේ මතයෙන් අනෙකුත් තොරතුරු ආචරණය නොකරන අතර මම ඒ පිළිබඳ කිසිදු ආකාරයක සහතිකචීමක් හෝ මතයක් පුකාශ නොකරමි.

මූලා පුකාශන පිළිබඳ මගේ විගණනයට අදාළව, මගේ වගකීම වන්නේ ඉහත හඳුනාගත් අනෙකුත් තොරතුරු කියවීම සහ එසේ කිරීමේදී අනෙකුත් තොරතුරු මූලා පුකාශන සමහ හෝ විගණනයේදී හෝ වෙනත් ආකාරයකින් ලබාගත් මගේ දැනුම අනුව පුමාණාත්මක වශයෙන් නොගැලපෙනවාද යන්න සලකා බැලීමයි.

මෙම විගණන වාර්තාවේ දිනට පෙර මා ලබාගත් අනෙකුත් තොරතුරු මත හා මා විසින් කරන ලද කාර්යයන් මත පදනම්ව, මෙම අනෙකුත් තොරතුරු පුමාණාත්මක වශයෙන් වැරදි ලෙස දක්වා ඇති බව මම නිගමනය කරන්නේ නම්, එම කරුණ මා විසින් වාර්තා කිරීමට අවශා වේ. මේ සම්බන්ධයෙන් මට වාර්තා කිරීමට කිසිවක් නැත.

#### 1.4 මූලාා පුකාශන පිළිබඳ කළමනාකරණයේ සහ පාලනය කරන පාර්ශවයන්ගේ වගකීම

මෙම මූලාා පුකාශන ශුී ලංකා ගිණුම්කරණ පුමිතිවලට අනුකූලව පිළියෙල කිරීම හා සාධාරණ ලෙස ඉදිරිපත් කිරීම සහ වංචා හෝ වැරදි හේතුවෙන් ඇතිවිය හැකි පුමාණාත්මක සාවදා පුකාශයන්ගෙන් තොරව මූලා පුකාශන පිළියෙල කිරීමට හැකිවනු පිණිස අවශා වන අභාාන්තර පාලනයන් තීරණය කිරීම කළමනාකරණයේ වගකීම වේ.

මූලා පුකාශන පිළියෙල කිරීමේදී, සමාගම අඛණ්ඩව පවත්වාගෙන යාමේ හැකියාව තීරණය කිරීම කළමනාකරණයේ වගකීමක් වන අතර, කළමනාකාරිත්වය සමාගමේ ඇවර කිරීමට අදහස් කරන්නේ නම් හෝ වෙනත් විකල්පයක් නොමැති විටදී මෙහෙයුම් නැවැත්වීමට කටයුතු කරන්නේ නම් හැර අඛණ්ඩ පැවැත්මේ පදනම මත ගිණුම් තැබීම හා සමාගමේ අඛණ්ඩ පැවැත්මට අදාළ කරුණු අනාවරණය කිරීමද කළමනාකරණයේ වගකීමකි.

සමාගමේ මූලා වාර්තාකරණ කුියාවලිය සම්බන්ධව පරීක්ෂා කිරීමේ වගකීම, පාලනය කරන පාර්ශවයන් විසින් දරනු ලබයි.

2018 අංක 19 දරන ජාතික විගණන පනතේ 16(1) උප වගන්තිය පුකාරව, සමාගමේ වාර්ෂික සහ කාලීන මූලාා පුකාශන පිළියෙල කිරීමට හැකිවන පරිදි ස්වකීය ආදායම්, වියදම්, වත්කම් හා බැරකම් පිළිබඳ නිසි පරිදි පොත්පත් හා වාර්තා පවත්වාගෙන යා යුතුය.

#### 1.5 මූලාා පුකාශන විගණනය සම්බන්ධයෙන් විගණකගේ වගකීම

සමස්තයක් ලෙස මූලා පුකාශන, වංචා සහ වැරදි නිසා ඇතිවන පුමාණාත්මක සාවදා පුකාශනයන්ගෙන් තොර බවට සාධාරණ තහවුරුවක් ලබාදීම සහ මාගේ මතය ඇතුළත් විගණන වාර්තාව නිකුත් කිරීම මාගේ අරමුණ වේ. සාධාරණ සහතිකවීම උසස් මට්ටමේ සහතිකවීමක් වන නමුත්, ශී ලංකා විගණන පුමිති පුකාරව විගණනය සිදු කිරීමේදී එය සැමවිටම පුමාණාත්මක සාවදා පුකාශනයන් අනාවරණය කරගන්නා බවට වන තහවුරු කිරීමක් නොවනු ඇත. වංචා සහ වැරදි තනි හෝ සාමූහික ලෙස බලපෑම නිසා පුමාණාත්මක සාවදා පුකාශනයන් ඇතිවිය හැකි අතර, එහි පුමාණාත්මකභාවය මෙම මූලා පුකාශන පදනම් කරගනිමින් පරිශීලකයන් විසින් ගනු ලබන ආර්ථික තීරණ කෙරෙහි වන බලපෑම මත රදා පවතී.

ශී ලංකා විගණන පුමිනි පුකාරව විගණනයේ කොටසක් ලෙස මා විසින් විගණනයේදී වෘත්තීය වීනිශ්චය සහ වෘත්තීය සැකමුසුබවින් යුතුව කියා කරන ලදී. මා විසින් තවදුරටත්,

• පුකාශ කරන ලද විගණන මතයට පදනමක් සපයා ගැනීමේදී වංචා හෝ වැරදි හේතුවෙන් මූලා පුකාශනවල ඇති විය හැකි පුමාණාත්මක සාවදා ප්‍රකාශනයන් ඇතිවීමේ අවදානම් හඳුනාගැනීම හා තක්සේරු කිරීම සඳහා අවස්ථාවෝචිතව උචිත විගණන පරිපාටි සැලැසුම් කර කියාත්මක කරන ලදී. වරදවා දැක්වීම හේතුවෙන් සිදුවන ප්‍රමාණාත්මක සාවදා පුකාශයන්ගෙන් සිදුවන බලපෑමට වඩා වංචාවකින් සිදුවන්නා වූ බලපෑම පුබල වන්නේ ඒවා දුස්සන්ධානයෙන්, වාහජ ලේඛන සැකසීමෙන්, වේතනාන්විත මහභැරීමෙන්, වරදවා දැක්වීමෙන් හෝ අභාන්තර පාලනයන් මහභැරීමෙන් වැනි හේතු නිසා වන බැවිනි.

- අභාන්තර පාලනයේ සඑලදායිත්වය පිළිබඳව මතයක් ප්‍රකාශ කිරීමේ අදහසින් නොවුවද.
   අවස්ථාවෝවිතව උචිත විගණන පරිපාටි සැලසුම් කිරීම පිණිස අභාන්තර පාලනය පිළිබඳව අවබෝධයක් ලබාගන්නා ලදී.
- භාවිතා කරන ලද ගිණුම්කරණ පුතිපත්තිවල උවිතභාවය, ගිණුම්කරණ ඇස්තමේන්තුවල සාධාරණත්වය සහ කළමනාකරණය විසින් කරන ලද සම්බන්ධිත හෙළිදරව කිරීම අගයන ලදී.
- සිද්ධීන් හෝ තත්ත්වයන් හේතුවෙන් අඛණ්ඩ පැවැත්ම පිළිබඳ පුමාණාත්මක අවිනිශ්චිතතාවයක් තිබේද යන්න සම්බන්ධයෙන් ලබාගත් විගණන සාක්ෂි මත පදනම්ව ගිණුම්කරණය සඳහා සමූහයේ අඛණ්ඩ පැවැත්ම පිළිබඳ පදනම යොදා ගැනීමේ අදාලත්වය තීරණය කරන ලදී. පුමාණවත් අවිනිශ්චිතතාවයක් ඇති බවට මා නිගමනය කරන්නේ නම් මූලා පුකාශනවල ඒ සම්බන්ධයෙන් වූ හෙළිදරවකිරීම් වලට මාගේ විගණන චාර්තාවේ අවධානය යොමු කළ යුතු අතර, එම හෙළිදරවකිරීම් පුමාණවත් නොවන්නේ නම් මාගේ මතය විකරණය කළ යුතුය. කෙසේ වුවද, අනාගත සිද්ධීන් හෝ තත්ත්වයන් මත අඛණ්ඩ පැවැත්ම අවසන් වීමට හැකිය.
- මූලා ප්‍රකාශනවල ව්‍යුහය හා අන්තර්ගතය සඳහා පාදක වූ ගනුදෙනු හා සිද්ධීන් උචිත හා සාධාරණව ඇතුළත් වී ඇති බව සහ හෙළිදරව් කිරීම් ඇතුළත් මූලා ප්‍රකාශනවල සමස්ථ ඉදිරිපත් කිරීම අගයන ලදී.

මාගේ විගණනය තුළදී හදුනාගත් වැදගත් විගණන සොයාගැනීම, පුධාන අභාාන්තර පාලන දූර්වලතා භා අනෙකුත් කරුණු පිළිබඳව පාලනය කරනු ලබන පාර්ශවයන් දැනුවත් කරමි.

#### 02. වෙනත් නෛතික හා නියාමන අවශාතා පිළිබඳ වාර්තාව

- 2.1 2018 අංක 19 දරන ජාතික විගණන පනතේ පහත සඳහන් අවශානාවයන් සම්බන්ධයෙන් විශේෂ පුනිපාදන ඇතුළත් වේ.
- 2.1.1 මාගේ චාර්තාවේ තත්ත්වාගණනය කළ මතය සඳහා පදනම් කොටසේ විස්තර කර ඇති කරුණු වලින් වන බලපැම හැර,2007 අංක 7 දරන සමාගම් පනතේ 163 (2) වගන්තියේ සහ 2018 අංක 19 දරන ජාතික විගණන පනතේ 12(අ) වගන්තියේ සඳහන් අවශාතාවන් අනුව, විගණනය සඳහා අවශා සියලු තොරතුරු සහ පැහැදිලි කිරීම් මා විසින් ලබාගන්නා ලද අතර, මාගේ පරීක්ෂණයෙන් පෙනී යන ආකාරයට නිසි මූලා චාර්තා සමාගම පවත්වාගෙන ගොස් තිබුණි.

- 2.1.2 2018 අංක 19 දරන ජාතික විගණන පනතේ  $6(1)(\mathfrak{q})(III)$  වගන්තියේ සඳහන් අවශාතාවය අනුව සමාගමේ මූලා පුකාශන ඉකුත් වර්ෂය සමහ අනුරුප වේ.
- 2.1.3. 2018 අංක 19 දරන ජාතික විගණන පනතේ 6(1)(අෑ)(iv) වගන්තියේ සඳහන් අවශානාවය අනුව මාගේ චාර්තාවේ ඉකුත් වර්ෂයේදී මා විසින් සිදුකරන ලද නිර්දේශයන් ඉදිරිපත් කරන ලද මූලා පකාශනවල ඇතුළත්ව ඇත.
- 2.2 අනුගමනය කරන ලද කියාමාර්ග සහ ලබා ගන්නා ලද සාක්ෂි මත හා පුමාණාන්මක කරුණුවලට සීමා කිරීම තුල, පහත සඳහන් පුකාශ කිරීමට තරම් කිසිවක් මාගේ අවධානයට ලක් නොවීය.
- 2.2.1 2018 අංක 19 දරන ජාතික වීගණන පනතේ 12(ඇ) වගන්තියේ සඳහන් අවශානාවය අනුව සමාගමේ පාලක මණ්ඩලයේ යම් සාමාජිකයෙකුට, සමූහය සම්බන්ධව යම් ගිවිසුමක් සම්බන්ධයෙන් සෘජුව හෝ අනාාාකාරයකින් සාමානා වාාාපාරික තත්ත්වයෙන් බැහැරව සම්බන්ධයක් ඇති බව.
- 2.2.2 2018 අංක 19 දරන ජාතික විගණන පනතේ 12(ඊ) වගන්තියේ සඳහන් අවශානාවය අනුව පහත සඳහන් නිරීක්ෂණ හැර යම් අදාල ලිඛිත නීතියකට හෝ සමාගමේ පාලක මණ්ඩලය විසින් නිකුත් කරන ලද වෙනත් පොදු හෝ විශේෂ විධානවලට අනුකූල නොවන ලෙස කියා කර ඇති බව.
- 2.2.3 2018 අංක 19 දරන ජාතික විගණන පනතේ 12(උ) වගන්තියේ සඳහන් අවශානාවය අනුව සමාගමේ බලතල, කර්තවා සහ කාර්යයන්ට අනුකූල නොවන ලෙස කටයුතු කර ඇති බව.
- 2.2.4 2018 අංක 19 දරන ජාතික විගණන පනතේ 12(ඌ) වගන්තියේ සදහන් අවශාකාවය අනුව පහත සදහන් නිරීක්ෂණය හැර සමූහයේ සම්පත් සකසුරුවම් ලෙස, කාර්.යක්ෂම ලෙස සහ එලදායී ලෙස කාලයීමාවන් තුල අදාල නීතිරීතිවලට අනුකූලව පුසම්පාදනය කර භාවිත කර නොමැති බව.

සමාගම විසින් ඛනිජ ඇඹරුම යන්නු සඳහා යොදනු ලබන රබර් බුෂ් ඒකකයක් රු.350 ක් බැගින් දේශීයව මිලදී ගෙන විගණික දින වු 2024 අපේල් 01 දක්වාම අදල යන්නු සඳහා භාවිතා කරමින් පැවතුණි. අදාළ භාණ්ඩ ඒකක 81 ක් ගබඩාවේ පැවතියදී තොගය ශූනා බව දක්වමින් 2022 දෙසැම්බර් 17 දින රබර් බුෂ් ඒකක 200 ක් ඒකකයක් රු.79,082 ක් බැගින් රු.15,816,482 කට ආනයනය කර තිබුණි. ඒ අනුව රු.70,000(රු.350x200) ක් වැනි අවම පිරිවැයක් යටතේ මිලදී ගැනීමට හැකිව තිබූ අදාළ අයිතම තොගය ඉතා ඉහළ වටිනාකමකට ආනයනය කිරීම තුළින් රු.15,746,482 ක අලාභයක් සමාගමට සිදුව තිබුණි. මිලදී ගත් මෙම තොගය විගණික දින වු 2024 අපේල් 01 වන විටත් භාවිතයට නොගෙන ගබඩා ලේඛන තුළ ඇතුළත් කිරීමකින් තොරව ගබඩාවේ නිෂ්කාර්යව තබා තිබූ අතර මිලදී ගැනීමේ දී එම රබර් බුෂ්වලට අමතරව සම්බන්ධක ඇණ(Coupling bolt) ඒකක 198 ක්ද ඒ සමභ ලැබී තිබුණද එම ඇණ වලින් අදාළ යන්නයට කිසිදු පුයෝජනයක් නොමැති බැවින් ඒවා නිෂ්කාර්යව තබා තිබුණි.

#### 2.3 වෙනත් කරුණු

- (අ) සමාලෝවිත වර්ෂය අවසානය වන විට රු.39,571,405 ක් වූ ණය ගැනි ශේෂය තුළ, බොල්ණය ලෙස පුනිපාදනය කර තිබු, වසර පහකට වැඩි කාලයක් තිස්සේ අයවිය යුතුව පවතින ණය ශේෂ වල එකතුව රු.6,701,486 ක් වූ අතර විගණිත දිනය වන විටත් මෙම ශේෂයන් අයකර ගෙන නොතිබුණි.
- (ආ) රු.35,867,000 ක මුදලක් වැය කර 2014 වර්ෂයේදී මිලදී ගෙන තිබුණු කුෂර් යන්තුයක් නිෂ්කාර්යව සමාගම පරිශුයේ තබා තිබුණු අතර එම යන්තුයට අදාල රඳවා ගැනීම මුදල් රු.4,386,358 ක්ද නිරවුල් කිරීමකින් තොරව 2014 වර්ෂයේ සිට උපවිත වියදමක් ලෙස දක්වා තිබුණි.
- (ඇ) 2014 වර්ෂයේදී රු.21,226,633 ක පුාග්ධන ව්යදමක් දරමින් ආරම්භ කරන ලද වාරියපොල පොල් පොහොර වසාපෘතියේ නිෂ්පාදන කටයුතු 2021 මැයි 05 වන විට නවතා දමා නිබු අතර මුළු වසාපෘතිය තුළින් රු.මීලියන 31.71 ක අලාභයක් සිදුවී නිබුණි. තවද, වසාපෘති කාර්යයන් සඳහා පස් අවුරුදු බදු පදනම මත ලබා ගන්නා ලද ඉඩමෙහි බදු කාලයීමාව 2018 සැප්තැම්බර් 05 දිනෙන් අවසන් වී නිබු අතර බදු ගිවිසුම අලුත් කිරීමකින් තොරව නිෂ්පාදන කටයුතු පවත්වාගෙන ගොස් නිබුණද 2022 සැප්තැම්බර් මස සිට සමාගමට වසාපෘති භූමිය තුළට ඇතුළු වීම ඉඩම් හිමිකාර පාර්ශවය විසින් වළක්වා නිබු අතර එම ආරවුල නිරවුල් කර ගැනීමට කටයුතු කර නොනිබුණි.
- (අෑ) සමාගම විසින් CIC සමාගම වෙත අලෙවි කරන ලද ERP පොහොර මෙ.ටොන් 393 ක තිබිය යුතු යැයි අපේක්ෂිත රොක් පොස්පේට් පුතිශතය නොතිබීම හේතුවෙන් එම පොහොර තොගය ආපසු එවා තිබුණි. ඒ සඳහා පුවාහන ව්යදම් හා පැටවීමේ කුලී ව්යදම් ලෙස රු.1,739,381 ක නිෂ්කාර්ය ව්යදමක් සමාලෝවිත වර්ෂයේදී දරා තිබුණි. එම ERP තොගය අධි ශ්‍රේණියේ එප්පාවල රොක් පොස්පේට් සමහ මිශු කොට නැවත සැකසීම 2023 ජුලි 23 සිට 2023 අගෝස්තු 07 දින දක්වා කාල පරිච්ඡේදයේදී සිදුකර ඇතත් අලෙවි කර නොතිබුණි.
- (ඉ) පරිසර අමාතාාංශය විසින් ඉදිරිපත් කර තිබු 2012 අපේල් 20 දිනැති අංක 16/2012 දරන අමාතා මණ්ඩල සංදේශයහි බනිජ දුවා පාථමික ස්වරූපයෙන් අපනයනය කිරීම අධෛර්යමත් කරන බව දක්වා ඇති නමුත්, කිසිදු අගය එකතු කිරීමකින් තොරව පොස්පේට බනිජය අපනයනය කිරීම සඳහා ගැණුම්කරුවන් තිදෙනෙකු වෙත දේශීය මිල මත අලෙවි කිරීමට සමාගම කටයුතු කර තිබුණි. එම ගැනුම්කරුවන් වෙත පොස්පේට අලෙවි කිරීමේදී නිසි විධිමත් කුමවේදයක් අනුගමනය කර ඇති බවට විගණනය වෙත සාක්ෂි ඉදිරිපත් නොවීය. සමාලෝචිත වර්ෂය තුළදී, සමාගම අදාළ ගැනුම්කරුවන් තිදෙනා

- වෙත පොස්පේට් මෙ.ටොන් 13,207 ක පුමාණයක් දේශීය මිල මත අලෙවි කර රු.343,382,000 (මෙ.ටොන් 1 ක් රු.26,000 බැගින්) ක ආදායමක් උපයාගෙන තිබුණි.
- (ඊ) යන්තුාගාරය සඳහා අවශා අමතර කොටස්වල අවශානාවය ඇගයීමක් සිදු කිරීමකින් තොරව මිලදී ගන්නා ලද රු.3,975,998 ක් චටිනා අමතර කොටස් සමාගමේ ගබඩාව තුළ වසර ගණනාවක සිට භාවිතයට ගැනීමකින් තොරව රඳවා ගෙන තිබුණි.
- (උ) සමාගමේ ජෞෂ්ඨ මට්ටමේ නිලධාරීන් වන මේහෙයුම් කළමනාකරු, සැපයුම් නිලධාරී 2023 ජූලි 18 දින සිටද, අලෙව් විධායකවරයා ජනවාරි 12 දින සිටද ද්විතියික මට්ටමේ තත්ත්ව පාලන නිලධාරීවරයා 2023 අජේල් 26 දින සිට ද වැඩ තහනමට ලක් කර තිබු අතර අලෙව් විධායක වරයාට හැර අනෙකුත් නිලධාරීන් තිදෙනා සඳහාම වැඩ තහනමට ලක්කළ දින සිට අඩ වැටුප් ලබා දීමට සමාගම කටයුතු කර තිබුණි. විගණිත දිනය දක්වාම අදාල පරීක්ෂණ කටයුතු අවසන් කිරීමට කටයුතු කර නොමැති තත්ත්වයක් තුළ ඉහත නිලධාරීන් තිදෙනා රු901,805 ක අඩ වැටුප් මුදලක් සමාගම විසින් සමාලෝවිත වර්ෂයේදී ගෙවා තිබුණි.
- (ඌ) වසර ගණනාවක සිට බැහැර කරන ලද අබලි යකඩ හා භාවිතයෙන් ඉවත් කරන ලද යන්නු කොටස් එප්පාවල යන්නුාගාර පරිශුයේ අනාරක්ෂිතව දමා තිබු අතර එම දුවා විධිමත්ව අපහරණය කිරීමට කටයුතු කර නොතිබුණි.
- (එ) සමාලෝචිත වර්ෂය සඳහා සකස් කල සංශෝධිත කිුයාකාරී සැලැස්ම වෙනුවෙන් රු. මිලියන 67.8 ක පුතිපාදන වෙන් කර ඇතත් ඒ තුළින් පරිසර හිතකාමී සහ නවින කිුිියාවලියක් හරහා පොස්පේට පොහොර සඳහා වන ජාතික අවශාතාවය සපුරාලීම අදාලව හෝ පවතින ගිණුමකරණ පද්ධතිය වැඩි දියුණු කිරීමට රු.මිලියන 7.2 ක පුතිපාදන වෙන් කලද කිුියාත්මක කර නොතිබුණි.

ඩබලිව.පී.සී.විකුමසිංහ

වගණකාධිපති

# COMPREHENSIVE INCOME STATEMENT FOR THE PERIOD

COMPREHENSIVE INCOME STATEMENT FO	R THE	PERIOD ENDED M	ar 31st 2024	
		31st Mar, 2024	31st Mar, 2023	Varience
	Note		Re-Stated	
Revenue (Net)	17	1,080,038,780	546,100,063	533,938,717
Cost of Sales	18	(534,021,036)	(339,448,879)	(194,572,157
Gross Profit		546,017,744	206,651,184	339,366,559
Factory & Administrative Overheads	19	(290,347,077)	(225,401,693)	(64,945,384
Selling and Distribution Cost	20	(12,471,603)	(11,203,293)	(1,268,309
Finance Cost	21	(3,614,425)	(9,899,783)	6,285,358
Profit from operation		239,584,638	(39,853,585)	279,438,223
Interest and Other Income	22	123,764,800	109,187,619	14,577,181
Profit Before Taxation		363,349,438	69,334,034	294,015,405
Income Tax Expenses	23	(123,934,613)	(25,297,095)	(98,637,518
Profit for the Year		239,414,825	44,036,939	195,377,886
Other Comprehensive Income				
Deferred tax liability on revaluation of PPE	25	1,282,795	(3,494,158)	4,776,952
Actuarial loss on retirement benefit obligations	30	2,964,332	(24,563,329)	27,527,661
Total Other Comprehensive Income for the year		4,247,127	(28,057,487)	32,304,613
Total Comprehensive Income for the year		243,661,952	15,979,452	227,682,500
Earnings Per Share (Rs)	26	33.02	6.07	26.04
Lailings Fel Silale (ns)	26	33.02	6.07	26.94

The Accounting Policies on page 21 to 29 and Notes to the Financial Statements on Pages 5 to 20 form an integral part of these Financial Statements.

# STATEMENT OF FINANCIAL POSITION AS AT 31.03.2024

	31st March, 2024	31st March, 2023	Varience
Note		(Re-Stated)	
	250,272,258	287,864,579	(37,592,321
6	1,000,000	1,000,000	-
	251,272,258	288,864,579	(37,592,321
			(25,186,704
			5,143,880
			(4,986,457
_			41,417,396
11			179,664,601
			196,052,715
	1,468,740,433	1,310,280,038	158,460,395
12			-
			1,282,795
			42,379,157
	1,055,404,302	1,011,742,351	43,661,951
13	60.365.049	56.358.582	4,006,467
14			2,281,099
	90,264,197	83,976,631	6,287,566
	36,366,596	22,463,708	13,902,888
8	9,734,200	2,236,500	7,497,700
	79,148,892	23,186,666	55,962,226
			41,855,757
11			(10,707,693
	323,071,934	214,501,058	108,510,877
	1,468,740,433	1,310,280,039	158,460,394
comply v	vith the requirements of	the Companies Act No. (	07 of 2007.
	General Manager		
the Fina	ncial Statements on Page	es 5 to 20 form an integr	al part of these
and Prese	ntation of these Financia	l Statements.	
ard of Dir	rectors and signed on the	eir behalf	
		News	
		G.W. MADUSHA UDANI FONSEKA	
		— Director	
		Director	
	8 15 16 11  7 comply v	7 234,119,769 8 39,571,405 9 160,641,638 10 602,001,770 11 181,133,593 1,217,468,175 1,468,740,433  12 72,510,000 132,550,912 850,343,391 1,055,404,302  13 60,365,049 14 29,899,148 90,264,197  36,366,596 8 9,734,200 15 79,148,892 16 125,604,796 11 72,217,451 323,071,934  1,468,740,433  7 comply with the requirements of	6 1,000,000 1,000,000 251,272,258 288,864,579 288,864,579 259,306,473 8 39,571,405 34,427,525 9 160,641,638 165,628,095 10 602,001,770 560,584,374 11 181,133,593 1,468,992 1,217,468,175 1,021,415,459 1,468,740,433 1,310,280,038 12 72,510,000 72,510,000 132,550,912 131,268,117 850,343,391 807,964,234 1,055,404,302 1,011,742,351 13 60,365,049 56,358,582 14 29,899,148 27,618,049 90,264,197 83,976,631 36,366,596 22,463,708 8 9,734,200 2,236,500 15 79,148,892 23,186,666 16 125,604,796 83,749,039 11 72,217,451 82,925,144 323,071,934 214,561,058 1,468,740,433 1,310,280,039 1,468,740,433 1,468,740,433 1,310,280,039 1,468,740,433 1,468,740,433 1,468,740,433 1,468,740,433 1,468,740,433 1,468,740,433 1,468,740,433 1,468,740,433 1,468,740,433 1,468,740,433 1,468,740,433 1,468,740,433 1,468,740,433 1,468,740,433 1,468,740,433 1,468,740,433 1,468,740,434 1,468,740,434 1,468,740,444 1,4

# STATEMENT OF CHANGES IN EQUITY FOR THE PERIOD

STATEMENT OF CHANGES IN EQUITY FOR THE YEAR ENDED	Mar 31st 2024			
			(Expresse	d in Sri Lankan Rupees)
	Stated	Revaluation	Retained	Total
	Capital	Reserves	Earnings	
			(Re-stated)	
Balance as at April 01, 2022 (Previously Reported)	72,510,000	134,762,275	861,246,732	1,068,519,007
Adjustment - Unpaid Land Utilisation Charges (NOTE 24 - I )	-	-	(33,907,391)	(33,907,391.43
Adjustment - Unidentified RM Stock Difference (NOTE 24 - II )			(13,848,716)	(13,848,715.55
Balance as at April 01, 2022	72,510,000	134,762,275	813,490,625	1,020,762,900
Profit for the Period (Re-Stated)	-	-	44,036,938	44,036,938
Deferred tax liability on revaluation of PPE		(3,494,158)	-	(3,494,158
Actuarial Loss on retirement benefit obligation	-	-	(24,563,329)	(24,563,329
Dividends Paid During the Period	-	-	(25,000,000)	(25,000,000
Balance as at March 31, 2023	72,510,000	131,268,117	807,964,234	1,011,742,351
Balance as at April 01, 2023	72,510,000	131,268,117	807,964,234	1,011,742,351
Profit for the Period	-	-	239,414,825	239,414,825
Deferred tax liability on revaluation of PPE - (Note 25)		1,282,795	-	1,282,795
Actuarial gain on retirement benefit obligation -(Note 30)	-	-	2,964,332	2,964,332
Dividends Paid During the Period	-	-	(200,000,000)	(200,000,000
Balance as at Mar 31, 2024	72,510,000	132,550,912	850,343,391	1,055,404,303
The Accounting Policies on page 21 to 29 and Notes to the Financial St	atements on Pages 5 to 2	20 form an integral	part of these Finan	cial Statements.

#### STATEMENT OF CASH FLOWS FOR THE PERIOD

#### **LANKA PHOSPHATE LIMITED** CASH FLOW STATEMENT FOR THE PERIOD ENDED Mar 31st, 2024 (Expressed in Sri Lankan Rupees) Re-Stated 31st Mar, 2024 31st Mar, 2023 **Cash Flow from Operating Activities Profit Before Taxation** 363,349,438 69.334.034 Adjustments for ; 45,496,206 42,699,032 Depreciation **Retiring Benefit Obligations** 13,290,119 9,710,038 Provision for Obsolete Items Provision for Impairmant CWIP Write off 356,400 Interest Income (114,847,166)(104,861,497)(300,000) Dividend Income (4,120,166)**Operating Profit Before Working Capital Changes** 303,524,831 16,581,607 **Working Capital Changes** 25,186,704 (137,568,377)Inventories Trade Receivables (5,143,880)4,043,143 Deposits, Prepayments and Other Receivables 53,767,157 (10,830,351)**Trade Payables** 13,902,888 20,779,332 **Customer Advances** 7,497,700 936,500 Other Payables and Accrued Expenses 41,855,757 14,901,928 Cash Generated from / (used In) Operations 440,591,157 (91,156,219) Income Tax Paid (58,098,409) (25,861,838) **Deferred Taxation** Payment of Retirement Benefit Obligation (6,319,320)(9,225,655)Net Cash Flow from / (used in) Operating Activities 376,173,428 (126,243,712) **Cash Flow from Investing Activities** Investment on Property, Plant and Equipment (8,260,285)(6,879,966)Interest Income Received 59,756,381 8,445,966 Chages in Shortterm Deposits (41,417,396) 20,295,436 Dividend Income Received 4,120,166 300,000 **Net Cash Flow from Investing Activities** 14,198,867 22,161,436 **Cash Flow from Financing Activities** Dividend Paid (200,000,000) (25,000,000) Net Cash used in Financing Activities (200,000,000) (25,000,000) Net Changes in Cash and Cash Equivalents During the Year 190,372,294 (129,082,276) Cash and Cash Equivalents at Beginning of the Year (81,456,152) 47,626,121 Cash and Cash Equivalents at End of the Year (Note 11) 108,916,142 (81,456,153) Cash and Cash Equivalents at End of the Year Represented by; 31st Mar, 2024 Mar 31, 2023 Cash in Hand and Bank 181,133,593 1,468,992 Bank Overdrafts (72,217,451)(82,925,144)108,916,142 (81,456,153)

The Accounting Policies on page 21 to 29 and Notes to the Financial Statements on Pages 5 to 20 form an integral part of these Financial Statements.

# NOTES TO THE FINANCIAL STATEMENTS

ES TO THE FINANCIAL STATEMENTS FOR TH	E PERIOD ENDE	D Mar 31,2024		
			(Expressed	d In Sri Lankan Ri
Property, Plant and Equipment				
Cost / Revaluation	Balance as at	Addition	Transfered	Balance as
Cost / Nevaldation	April 01,2023	Addition	- Tunstereu	31st Mar 2
Buildings	150,248,121.22	-		150,248
Internal Roads	65,139,730.22	-		65,139
Plant and Machinery	126,462,925.79	255,165	727,050	127,445
Motor Vehicles	96,515,000.00	-	-	96,515
Office & Equipment	7,611,457.17	1,645,524	1,771,488	11,028
Electrical Equipment	4,059,399.93	339,727	(2,276,348)	2,122
Furniture and Fittings	8,995,901.91	236,229	(81,230)	9,150
Laboratary Equipments	-	5,075,000	-	5,075
Electrical Elephant Fence	3,157,193.75	-	-	3,157
Computer Hardware and Software	8,464,224.00	708,640	(140,960)	9,031
	470,653,954	8,260,285	-	478,914
	Dalamas as at	Chausa fau tha		Dalamas
Depreciation	Balance as at	Charge for the	Transfered	Balance as
	April 01,2023	Year		31st Mar 2
Buildings	22 826 242	6,009,925		20.026
Buildings Internal Roads	23,826,342			29,836 32,389
	29,141,909	3,247,924	F20 024	
Plant and Machinery	35,572,231	10,208,629	528,034	46,308
Motor Vehicles	77,212,000	19,303,000	(2.45.42.4)	96,515
Office Equipment	5,822,867	2,283,703	(246,424)	7,860
Electrical Equipment	515,251	158,560	(228,984)	444
Furniture and Fittings	6,309,731	1,798,518	(70,661)	8,037
Laboratary Equipments	-	124,375		124
Electrical Elephant Fence	-	631,439	-	631
Computer Hardware and Software	4,745,444	1,730,134	18,034	6,493
	183,145,775	45,496,206	-	228,641
Net Book Value	Balance as at April 01,2023	Charge for the Year	Transfered	Balance as
Buildings	126,421,779	(6,009,925)	-	120,411
Internal Roads	35,997,821	(3,247,924)	-	32,749
Plant and Machinery	90,890,695	(9,754,448)	199,016	81,136
Motor Vehicles	19,303,000	(19,303,000)	-	
Office Equipment	1,788,590	1,379,732	2,017,911	3,168
Electrical Equipment	3,544,149	(1,866,197)	(2,047,364)	1,677
Furniture and Fittings	2,686,171	(1,572,858)	(10,570)	1,113
Laboratary Equipments	-	4,950,625	-	4,950
Electrical Elephant Fence	3,157,194	(631,439)	-	2,525
Computer Hardware and Software	3,718,780	(1,180,488)	(158,994)	2,538
	287,508,179	(37,235,921)	-	250,272
Capital work-in-Progress	Balance as at April 01,2023	Addition	Transfer	Balance as 31st Mar 2
Upgration of Power Generating System at Site	356,400	(356,400)		3130 10101 2
	356,400	(356,400)	-	
Total	287,864,579	• •		250,272
Provision for Impairment	-		-	
	287,864,579			250,272
	207,00 1,010		31st Mar 2024	31st Mar 2

		(Express	ed in Sri Lankan Rupees)
_		2023/24	2022/23
7	Inventories	54 546 700	Re-Stated
	Trade Stocks - Eppawala (Finished goods)	51,516,709	70,278,082
	(Raw Material)	46,019,986	22,050,578
	General Stocks	147,263,003	177,657,742
		244,799,698	269,986,402
	Provision for Obsolete Stocks	(10,679,929)	(10,679,929
	PROVISION FOR STOCK DIFFERENCES	-	-
		234,119,769	259,306,473
8	TRADE RECEIVABLES		
0	Debtors ERP/HERP Sales - Eppawala		
	Outstanding as at 31.03.2024	45,463,566	42,978,725
	Debtor advance payments Received	(9,734,200)	(2,236,500
	Debtor advance payments neceived	35,729,366	40,742,225
	Cash Salas Callastian A/C Ennaugla	35,729,366	40,742,223
	Cash Sales Collection A/C - Eppawala	- 000 225	- 4 240 207
	Debtors - Coconut Fertiliser Project - Wariyapola	809,325	1,218,307
	(-) Provision for Bad & Doubtful Debts		
	- Eppawala Site	(5,885,161)	(8,551,200
	- Wariyapola Site	(816,325)	(1,218,307
		(6,701,486)	(9,769,507
		29,837,205	32,191,025
9	Deposits, Prepayments and Other Receivables		
	Staff Loans and Advances	54,801,325	38,112,325
	Deposit and Prepayments	29,537,075	32,510,904
	Interest Receivable from Short Term Investments -FD	76,160,380	95,004,866
	Interest Receivable from Short Term Investments -REPO	142,857	-
		160,641,638	165,628,095
10	Fixed Deposits and Treasury Bills		
10	Fixed Deposits and Treasury Bills  Fixed Deposits	602,001,770	560,584,374
	Tixeu Deposits	602,001,770	560,584,374
11	Cash and Cash Equivalents		
	Repo - Bank of Ceylon	180,000,000	-
	Cash at Bank	1,018,593	1,353,991
	Cash in Hand	101,000	101,000
	Stamp Float	14,000	14,000
		181,133,593	1,468,991
	11.1 - CASH AT BANK		
	BOC - Eppawala (A/C No 004641100)	418,762	373,959
	PB- Eppawala (170-100180000025)	91,392	808,713
	PB - WARIYAPOLA - (A/C No 144-100200000025)	508,439	171,319
	Boc-Grandpass - (A/C No 0009300713)	-	-
		1,018,593	1,353,991
	11.2 - Bank Overdrafts		
	PB- Eppawala (170-100180000025)	_	
	PB - WARIYAPOLA - (A/C No 144-10020000025)	-	
	BOC - Eppawala (A/C No 004641100)	-	-
	Boc-Grandpass - (A/C No 004641100)	72 217 454	02.025.147
	60C-G14HUPASS - (A/C NO 0009300/13)	72,217,451	82,925,144
		72,217,451	82,925,144

		(Expressed in Sri Lankan Rupees)			
		2023/24	2022/2:		
12	Stated Capital	2023,21	2022,2		
	Issued and Fully Paid				
	7,251,000 Ordinary Shares	72,510,000	72,510,000		
	7,252,666 e. a.mai. y e.nai. es	1 = 1,0 = 0,0 = 0	, _,,,,,,,,,,,,,,,,,,,,,,,,,,,,,,,,,,,,		
L3	Retiring Benefit Obligation				
	Balance as at April 01, 2023	56,358,582	31,310,870		
	Current Service Cost for the period	4,272,746	2,038,120		
	Past Service Cost	-	2,975,288		
	Interest Cost for the period	9,017,373	4,696,630		
	During the Year Payment	(6,319,320)	(9,225,655		
	Actuarial loss on retirement benefit obligations	(2,964,332)	24,563,329		
	Balance as at Mar 31, 2024	60,365,049	56,358,582		
_	Deferred Tay Liebility				
.4	Deferred Tax Liability Balance B/F	27,618,049	22,269,086		
	Recognised in Income Statement	3,563,893	1,854,805		
	Recognised in OCI	(1,282,795)	3,494,158		
	neesg.nees m e e	(=)===): ==)	3,131,231		
	Balance C/F	29,899,148	27,618,049		
.5	PROVISION FOR TAXATION				
	Balance B/F	23,346,169	25,765,71		
	(+) Provision for the year	120,370,720	23,442,29		
	(-) Payments during the year	(58,098,409)	(25,861,838		
		85,618,480	23,346,169		
	Credits		, ,		
	(-) With Holding tax Receivable	(6,469,588)	(159,503		
	Balance C/F	79,148,892	23,186,666		
L <b>6</b>	Other Payables and Accrued Expenses		Re - state		
		00.004.000	74 207 704		
	Accrued Expenses	88,384,960	71,397,708		
	WHT Payable	2,990,250	2,319,503		
	VAT PAYABLE / RECOVERABLE	14,655,386	- 40.024.026		
	Other Payable	19,574,199 <b>125,604,796</b>	10,031,828 <b>83,749,03</b> 9		
L <b>7</b>	Revenue	123,004,790	83,743,03		
	Net Revenue (Before VAT)				
	ERP (50KG)	629,663,180	455,195,56		
	ERP 33% (P2O5) SALES	30,132,200	-55,195,50		
	LOW QUALITY ERP SALES	17,500			
	HERP	105,258,220	90,298,498		
	HERP 50KG SALES 38% WITHOUT BAGS	314,967,680	-		
	ERP (25KG)	-	600,000		
	EPPAWALA RUBBER FERTILIZER SALES	_	6,000		
	Total	1,080,038,780	546,100,063		
	(1) Vel Add -d To - (400/) (1 - 2 - 2 - 2 - 2 - 2 - 2 - 2 - 2 - 2 -	44 405 645			
	(+) Value Added Tax (18%) (Jan 24 - Mar,24)	41,485,645	-		

		D. Chatad	
OPENING STOCK AS AT 01/04/2023	92,328,660	Re-Stated 27,267,539	(65,061,122)
DIRECT EXPENSE INCURRED DURING THE YEAR	32,020,000	27,207,000	(00)001)1117
DIRECT EXPENSE INCORRED DORING THE YEAR			
18.1 STAFF REMUNERATIONS AND PAYMENTS			
STAFF REMUNERATION-QUARRY	11,754,151	11,186,567	(567,584)
STAFF REMUNERATION-CRUSHER	26,206,171	22,975,974	(3,230,197)
STAFF REMUNERATION - MILL	88,812,617	69,161,880	(19,650,737)
STAFF REMUNERATION - MAINTENANCE	36,724,847	29,608,932	(7,115,915)
STAFF REMUNERATION-ELECTRICAL	7,817,869	6,760,323	(1,057,546)
MEDICAL SCHEME	4,010,486	4,388,949	378,463
ANNUAL BONUS	12,066,122	2,883,403	(9,182,719)
MEDICAL LEAVE ENCASHMENT	17,462,724	5,664,579	(11,798,145)
	204,854,986	152,630,606	(52,224,379)
18.2 RAW MATERIAL EXCAVATION			
HIRE OF MACHINERY	15,123,177	8,263,360	(6,859,817)
	15,123,177	8,263,360	(6,859,817)
18.3 ROYALTY			-
ROYALTY	86,671,213	47,109,202	(39,562,011)
	86,671,213	47,109,202	(39,562,011)
18.4 POWER & ENERGY			-
POWER-CRUSHER (9%)	6,252,021	3,280,792	(2,971,229)
POWER -MILL (83%)	57,657,528	30,256,196	(27,401,331)
GENERATOR FUEL	222,071	2,745,265	2,523,194
	64,131,619	36,282,254	(27,849,366)
18.5 PACKING MATERIAL	. , . ,	, , ,	,,,
POLYPROPYLENE BAGS	71,166,184	88,665,862	17,499,678
BINDING HOOKS	817,625	402,691	(414,934)
	71,983,809	89,068,553	17,084,744
18.6 LICENCE AND APPROVALS	1 = 1,5 = 0,5 = 0	00,000,000	
MINING LICENSE	468,628	991,306	522,679
LAND UTILIZATION CHARGES	13,780,100	5,792,968	(7,987,131)
	14,248,727	6,784,275	(7,464,453)
18.7 DEPRECIATION - DIRECT PRODUCTION	21,210,727	0,701,270	(2) 10 1) 130)
P&M, ELECTRICAL EQUI. ETC	16,501,489	15,207,224	(1,294,265)
Takin, EEEETKICKE EQUI. ETC	16,501,489	15,207,224	(1,294,265)
18.8 MILL AND CRUSHER MAINTENANCE	10,301,403	13,207,224	(1,234,203)
MILL SPEAR PARTS5 ROLLER (NEW	7,149,298	1,676,621	(5,472,677)
MILL SPARES PARTS5 ROLLER	779,767	18,629,048	17,849,281
160 TGM MILL MAINTENANCE	11,009,196	4,760,864	(6,248,331)
TGM 160 - 6 ROLLER MILL - 2	10,464,947	2,452,715	(8,012,232)
CRUSHER SPARE PARTS.	636,416	163,390	(473,026)
CROSTIER SI ARE LARIS.	30,039,624	27,682,638	(2,356,985)
18.9 OIL AND LUBRICANTS	30,033,024	27,002,030	(2,330,363)
Oil & Lubricants - MINE	102,001	167,827	65,827
	305,991		(217,970)
	202,331	88,021	(217,970)
OIL & LUBRICANT - CRUSHER LUBRICANTS - MILL	2,344,439	2,684,879	340,440

18.10 VEHICLE FUEL AND MAINTENANCE			
WHEEL LOADER FUEL - MINE	214,240	57,428	(156,813)
WHEEL LOADER FUEL(NEW) - MINE	1,085,455	902,773	(182,681)
WHEEL LOADER MAINTENANCE - MINE	77,021	46,089	(30,931)
924 K WHEEL LOADER - FUEL - MINE	1,245,699	1,419,200	173,501
924 K WHEEL LOADER MAINTENANCE - MINE	1,756,675	308,784	(1,447,891)
WHEEL LOADER MAINTENANCE (NEW) - MINE	574,536	171,268	(403,268)
INTERNALTRANSTRACTOR 49-7541 - MINE	102,480	100,022	(2,458)
INTERNALTRANS-T. 46 SRI 5636 - MINE	1,892	2,467	575
TRAILER -44 Sri 6600 - MINE	366	22,500	22,134
NEW TRACTOR TRAILOR 1 - MINE	22,312	2,870	(19,442)
NEW TRACTOR TRAILOR NO 2 - MINE	4,037	-	(4,037)
NEW WATER BOWSER NCGA 4634 - MINE	12,204	214,955	202,751
TIPPER NCLR 2142 - MINE	162,293	1,314,380	1,152,088
TIPPER - NCLL 6146 - MINE	230,320	106,130	(124,191)
WPLL 9354 DRUM TRUCK - MINE	23,333	82,345	59,013
NCLS-9309 Dump Truck - MINE	305,503	279,696	(25,807)
DUMP TRUCK / (LL - 9354 LAL) - F - MINE	45,351	50,219	4,867
TIPPER / (LL - 6146) - F - MINE	442,703	310,878	(131,826)
DUMP TRUCK / (LJ - 9309 EICHER) - F- MINE	719,304	409,122	(310,183)
TIPPER / (LA - 2142 LAL) - F - MINE	345,958	182,120	(163,838)
INTERNALTRANS-TRACTOR 270-0809 - MINE	72,219	166,035	93,816
INTERNALTRANS-TRACTOR 49-2011 - MINE	53,818	116,952	63,135
INTERNALTRANS-T. 44 SRI 6603 - MINE	2,264	3,517	1,253
INTERNALTRANS-T. 44 SRI 6606 - MINE	2,540	4,167	1,627
INTERNALTRANS-T. 44 SRI 6607 - MINE	2,365	3,517	1,152
WHEEL LOADERS (FURUKAWA) - F - CRUSHER	214,240	57,428	(156,813)
WHEEL LOADERS (FURUKAWA) - M - CRUSHER	73,221	31,148	(42,073)
WHEEL LOADERS (WA 180) - F - CRUSHER	1,085,455	705,978	(379,477)
WHEEL LOADERS (WA 180) - M	257,535	86,639	(170,897)
WHEEL LOADERS (CAT 924 - K) - F - CRUSHER	1,288,777	1,163,820	(124,958)
WHEEL LOADERS (CAT 924 - K) - M - CRUSHER	1,289,402	176,350	(1,113,051)
DUMP TRUCK / (LJ - 9309 EICHER) - M - CRUSHER	305,503	224,526	(80,977)
DUMP TRUCK / (LJ - 9309 EICHER) - F - CRUSHER	719,304	299,800	(419,504)
TIPPER / (LL - 6146) - F - CRUSHER	442,703	180,827	(261,876)
TIPPER / (LL - 6146) - M - CRUSHER	229,770	49,649	(180,122)
DUMP TRUCK / (LL 9354 LAL) - F - CRUSHER	45,351	25,989	(19,362)
DUMP TRUCK / (LL - 9354 LAL) - M- CRUSHER	23,333	44,927	21,594
TIPPER / (LA - 2142 LAL) - F - CRUSHER	345,958	116,296	(229,663)
TIPPER / (LA - 2142 LAL) - M - CRUSHER	158,493	184,730	26,238
TRACTOR F & M - CRUSHER	3,600	28,017	
INTERNAL TRANSPORT - CRUSHER	283,210	326,839	43,629
FORKLIFT FUEL - MILL	-	491,598	491,598
FORKLIFT MAINT - MILL	2,370	156,003	153,633
FORKLIFT MAINT MAIN	-	345,914	345,914
FORKLIFT MAINT - MILL	2 422	121,126	121,126
FORKLIFT FUEL (UNI CARRIER) - MILL	2,400	439,692	437,292
FORKLIFT (NISSAN) - F. MALL	-	79,289	79,289
FORKLIFT (NISSAN) - F - MILL	860,296	162,623	(697,674)
FORKLIFT (NISSAN) - M - MILL	320,809	214,751	(106,058)
FORKLIFT (MITSUBISHI) - F - MILL	378,993	24,980	(354,013)
FORKLIFT (MITSUBISHI) - M - MILL	131,696	118,060	(13,636)
WHEEL LOADERS (WA 180) - M - MILL WHEEL LOADERS (CAT 924 - K) - F - MILL	257,535	76,149	(181,387) (349,415)
WHEEL LOADERS (CAT 924 - K) - F - MILL WHEEL LOADERS (CAT 924 - K) - M - MILL	1,288,777	939,363 195,662	
WHEEL LOADERS (FURUKAWA) - F -MILL	1,289,402		(1,093,740)
WHEEL LOADERS (FURUKAWA) - F - MILL WHEEL LOADERS (FURUKAWA) - M-MILL	214,240 77,021	57,428	(156,813) (45,873)
FORKLIFT (UNI CARRIER) - F-MILL	981,625	31,148	
FORKLIFT (UNI CARRIER) - F-MILL FORKLIFT (UNI CARRIER) - M-MILL	155,131	271 5/5	(981,625) 116,414
WHEEL LOADERS (WA 180) - F-MILL	1,085,455	271,545 655,095	(430,360)
MALIETE FOUNDERS (ANY 190) - I -IMITE		14,360,820	(6,980,093)
	21,316,496	17,300,020	(0,500,053)

18.11 TOOLS, EQUIPMENT AND MAINTENANCE			
MINING EQUIP. & MAINT MINE	_	18,200	18,200
COMPRESSOR MAINT MINE	17,200	81,187	63,987
PERSONNEL SAFETY EQUIP MINE	71,151	97,072	25,921
PERSONNEL SAFETY EQUIP CRUSHER	25,445	15,478	(9,967)
TOOLS & IMPLEMENTS - CRUSHER	856,666	7,625	(849,041)
PERSONNEL SAFETY EQUIP MILL	854,531	697,577	(156,954)
TOOLS & IMPLEMENTS - MILL	1,019,537	181,620	(837,917)
BAG CLOSER MACHINE EXP MILL	321,108	26,890	(294,218)
GENERATOR MAINTENANCE - WS	4,090	64,417	60,328
MAINT. OF TOOLS & EQUIPMENT -WS	1,102,860	1,178,037	75,177
LAB EXPENSES	2,438,827	166,072	(2,272,755)
LAB BUILDING MAINT.	261,597	3,963	(257,635)
WORK SHOP BUILDING	104,892	159,047	54,155
CRUSHER BUILDING	24,226	360,813	336,587
Grizly Maintenance	253,799	-	(253,799)
MINING OFFICE	35,102	14,444	(20,658)
WATER SUPPLY MAINT	1,301,466	126,418	(1,175,047)
FINISHED GOODS STORES MAINTENANCE	2,644,125	-	(2,644,125)
MILL BUILDING	76,424	53,476	(22,948)
WEIGHING SCALE MAINT.	186,207	40,190	(146,017)
WEIGH BRIDGE MAINTENANCE	6,246	139,954	133,708
WEIGH BINDGE IN MITTER MITTER	11,605,499	3,432,480	(8,173,019)
	11,003,433	3,432,400	(0,173,013)
TOTAL EXPENSES	539,229,070	403,762,140	(135,491,347)
EXPENSES WITH OPENING STOCK	631,557,731	431,029,679	(200,552,469)
CLOSING STOCK as at 31.03.2024	(97,536,694)	(92,328,660)	5,208,034
COST OF SALES - LPL	534,021,036	338,701,018	(195,320,018)
DIRECT COST - CFMP	-	747,860	747,860
19. FACTORY & ADMINISTRATION OVERHEADS	2023/24	2022/23	Varience
		Re-Stated	
19.1 STAFF REMUNERATIONS AND PAYMENTS			
STAFF REMUNERATION - P&A	23,321,421	20,524,993	(2,796,428)
STAFF REMUNERATION-A & F	13,914,482	11,990,871	(1,923,611)
STAFF REMUNERATION-AUDIT	2,703,436	3,056,694	353,258
STAFF REMUNERATION-ESTATE	7,506,488	7,051,530	(454,958)
STAFF REMUNERATION-IT	2,112,433	1,729,186	(383,247)
STAFF REMUNERATION-SECURITY	29,847,526	25,803,363	(4,044,163)
STAFF REMUNERATION-SUPPLIES	6,692,742	5,418,068	(1,274,673)
STAFF REMUNERATION-TRANSPORT	24,768,821	19,350,950	(5,417,871)
STAFF REMUNERATION-HEAD OFFICE	9,313,558	8,850,085	(463,473)
STAFF REMUNERATION-MAIN STORES	27,263,399	18,263,199	(9,000,200)
STAFF WELFARE	19,429,740	19,964,058	534,318
MEDICAL SCHEME	2,673,657	2,925,966	252,309
ANNUAL BONUS	8,044,081	1,922,268	(6,121,813)
MEDICAL LEAVE ENCASHMENT	11,641,816	3,776,386	(7,865,430)
GRATUITY	13,290,119	9,710,038	(3,580,081)
STAFF TRAINING - HO	69,422	-	(69,422)
STUDENT SCHOLARSHIP SCHEME	294,000	461,000	167,000
STAFF TRAINING - SITE	819,705	254,070	(565,635)
	203,706,846	161,052,726	(42,654,120)
19.2 POWER & ENERGY			
POWER (8%) - EPPAWALA OFFICE	5,557,352	2,916,260	(2,641,092)
ELECTRICITY - HO			(2,041,032)
LLLCTRICITI - 110	1,382,087 <b>6,939,439</b>	676,025 <b>3,592,285</b>	(706,061) (3,347,153)

WATER	7,492,901	4,996,076	(2,496,824)
LAND LEASE WATER	609,626 180,417	789,626 124,289	180,000 (56,128)
RENT-HEAD OFFICE	1,914,068	1,510,604	(403,464)
OFFICE EQUIPMENT MAINTENANCE	1 014 000	21,840	21,840
RAW MATERIAL STORES	93,450	-	(93,450)
TEL. LINE MAINT.	9,000	9,690	690
POWER LINE MAINT.	127,227	395,841	268,614
Chairman's/ED'S QUARTERS	-	3,561	3,561
MAIN WATER TANK	1,975	-	(1,975)
TOILETS	148,063	62,554	(85,510)
G.M./A.G.M. OFFICE	17,610	1,815	(15,795)
Vehicle Garage	567	-	(567)
DRIVERS' REST ROOM	-	642	642
WORKERS REST ROOM - MILL	146,248	72,288	(73,959)
WORKERS REST ROOM MINING	6,099	4,838	(1,261)
WEIGH BRIDGE BUILDING	16,488	,	(16,488)
MAIN OFFICE	144,925	29,472	(115,453)
GENERATOR BUILDING	104,475	116	(104,358)
FIRST AID BUILDING	-	17,277	17,277
SECURITY HUT- 2 [ BARRIER ]	868	-	(868)
SERVICE STATION	784	10,100	9,316
S.O.'s QUARTERS	-	2,914	2,914
Chairman's QUARTERS	27,527	107,484	79,956
WORKERS QUARTERS Town	-	3,990	3,990
GM's QUARTERS	2,780	1,232	(1,137,034)
WORKERS QUARTERS near Cannel	1,162,802	5,768	(1,157,034)
EXECUTIVE QUARTERS	127	13,385	13,258
CANTEEN & WELFARE BUILDING	267,414	20,793	(265,631)
MAIN STORES SECURITY AND TRANSPORT OFFICE	114,986 267,414	86,684 1,783	(28,302) (265,631)
PREMISES/SERVICES MAIN STORES	811,301	297,114	(514,187)
ELECTRICAL EQUIPMENT.  DDENNISES (SEDVICES	841,625	1,310,172	468,546
OFFICE UPKEEP & MAINT.	673,499	89,447	(584,052)
OFFICE EQUIPMENT.	46,469	758	(45,711)
19.5 BUILDING & OTHER MAINTENANCE	10.100	7-0	/ :
	6,123,986	4,327,264	(1,796,723)
ADVERTISEMENTS	1,945,917	519,547	(1,426,371)
IP VPN CHARGES	1,038,705	1,000,033	(38,671)
COMPUTER H/W & S/W MAINT:	637,252	580,401	(56,851)
TEL 472698	15,916	15,323	(593)
TELEPHONE BILL REIMBURSEMENT	338,087	93,709	(244,378)
TEL-459909	48,841	39,083	(9,757)
TEL-459906	2,545	42,303	39,759
TEL 459908	151,189	138,379	(12,811)
TEL 459907	6,513	105,483	98,970
PRINTING & STATIONARY	682,898	670,729	(12,169)
POSTAGE & STAMPS	35,683	23,520	(12,163)
ATTENDANCE & PAYROLL FEE	486,066	461,168	(24,898)
ADSL/LEASED LINE CHGS	449,577	389,541	(60,035)
TELEPHONE-2249647	3,476	22,250	18,774
TELEPHONE-2249400 TELEPHONE-2249601	5,154	27,008	21,854
TELEPHONE-02549290 TELEPHONE-02549400	3,621	39,677	36,056
TELEPHONE-02549121 TELEPHONE-02549290	2,757	22,930 15,194	18,493
TELEPHONE-02549121	4,437	22,930	(30,647)
COMPUTER S/W & H/W MAINTANCE.	183,985 81,368	70,263 50,721	(113,722) (30,647)
POSTAGE & TELEGRAMS	192 095	70.262	(112 722)
19.4 TELEPHONE, POSTAGE & COMMUNICATION	5,955,224	7,552,127	1,596,904
TRAVELING & SUBSISTENCE - HO	1,153,041	1,478,970	325,929
TRAVELING & SUBSISTENCE - SITE	4,602,779	5,735,581	1,132,802
VEHICLE HIRING	199,404	337,576	138,172
			120 172

	290,347,077	225,401,693	(64,945,384)
	, _, _,	, = , = 0	. , ,
-	34,141,434	29,332,495	(4,808,939)
RESEARCH AND DEVELOPMENT	740,130	573,225	(166,906)
GENERAL EXPENSES	633,757	967,738	333,982
GENERAL STOCK WRITTEN OFF	905,303	-	(905,303)
SUNDRY EXPENSES	3,200,908	824,008	(2,376,900)
FESTIVAL EXPENSES	-	275,073	275,073
DEPRECIATION-Indirect	28,994,717	27,491,809	(1,502,908)
Bad & Doubtful Debtos	(333,380)	(799,357)	(465,977)
19.10 GENERAL EXP & PROVISIONS	13,231,003	2,530,070	(3,301,007)
moter sine the bebott	13,231,683	7,930,676	(5,301,007)
MOTOR BIKE - NC BCB 8777	28,606	25,213	(3,393)
MOTOR BIKE - NC BCB 8782	13,805	16,779	2,974
VEHI. NO.HK-4629	8,902	7,794	(1,108)
VEHI. NO.WPKQ4329	3,091,370	1,122,226	(1,969,144)
SERVICE STATION MATERIALS	462,368	182,987	(279,381)
VEHI. DOUBLE CAB - WPPF 5673	1,753,499	1,705,892	(47,607)
VEHI. DOUBLE CAB - WPPF 5672	1,629,789	853,716	(776,073)
VEHI. NO.WPPC 6891	1,444,486	1,076,744	(367,742)
VEHI. BUS.NCNB 5469	667,528	733,916	66,388
VEHI. NO.NCMA-8755	1,560,085	828,875	(731,210)
VEHI. NO.154 - 3641	7,497	5,937	(1,559)
VEHI. NO.252-5963	44,251	17,600	(26,651)
VEHI. NO.NC PA 7906	400,894	350,504	(50,390)
VEHI. NO.NCJR 9680	1,051,239	225,592	(825,647)
VEHI. NO.NCJR 9672	821,960	312,100	(509,860)
VEHI. No. NC GA 1627	245,402	358,201	112,799
DUMP TRUCK VEHI. NO.NCLJ9309	-	106,599	106,599
19.9 VEHICLE & MAINTENANCE		-	
	8,968,728	3,737,926	(5,230,803)
AUDIT & MGT.COMM.EXPENNCES	423,113	332,272	(90,842)
LEGAL EXPENSES	2,169,779	17,500	(2,152,279)
SECRETARIAL FEES	1,010,106	551,279	(458,827)
PROFESSIONAL CHARGES	2,579,075	1,190,850	(1,388,225)
TENDER BOARD EXPENSES	120,000	46,000	(74,000)
DIRECTORS EXPENSES	274,841	246,010	(28,831)
DIRECTORS FEES	2,019,075	954,015	(1,065,060)
AUDIT FEES	372,740	400,000	27,260
19.8 MEETING, LEGAL AND PROFESSIONAL EXP.			
	1,692,429	881,184	(811,245)
SITE INSURANCE	428,605	338,162	(90,443)
CASH IN TRANSITS INSURANCE	39,379	30,261	(9,119)
ACCIDENT INSURANCE	890,407	483,538	(406,869)
FIRE EXTINGUISHERS	324,038	25,223	(298,815)
SECURITY ITEMS	10,000	4,000	(6,000)
19.7 INSURANCE AND SAFETY			
	2,094,409	1,998,935	(95,474)
	9,900	126,370	116,470
NEWSPAPERS & PERIODICALS			
BOOKS & PERIODICALS NEWSPAPERS & PERIODICALS	2,026,571 57,937	1,863,475 9,090	(163,096) (48,847)

20. SELLING & DISTRIBUTION EXPENSES			
	2023/24	2022/23	Varience
STAFF REMUNERATION-MARKETING	6,654,702	8,220,355	1,565,653
MKT - HOT LINE 071 4 223 222	28,064	25,546	(2,518)
SALES PROMOTION	46,621	34,095	(12,525)
BUSINESS PROMOTION	327,806	181,243	(146,563)
MINERAL TAX	5,400,231	2,730,433	(2,669,798)
	12,457,424	11,191,672	(1,265,752)
SALES OUTLET			
- WATER SUPPLY	10,073	7,301	(2,772)
- ELECTRICITY	3,271	1,321	(1,950)
- SALES OUTLET-MISCELLANEOUS EXPENSES	836	-	(836)
- TRANSPORT & STOCK HANDLING	-	3,000	3,000
	12,471,602.84	11,203,293.44	(1,268,309.40)
21. FINANCE COST			
	2023/24	2022/23	Varience
Bank Charges	195,133	150,287	(44,845)
OD Interest	3,419,292	9,749,495	6,330,203
	3,614,425	9,899,783	6,285,358

•	TO THE FINANCIAL STATEMENTS FO	OR THE PERIOD ENDED Mar 31s	. 2024		
				(Expressed	In Sri Lankan Rupees
				2023/24	2022/2
22	Interest and Other Income			•	
	22.1 Interest Income				
	Interest Received from Fixed Deposits			108,468,069	103,681,71
	Interest Received from Repo			6,379,098	1,179,78
	Interest Received from Loans Given to Sta	ıff		3,297,867	2,676,51
	Sub Total			118,145,034	107,538,01
	22.2.2.1				
	22.2 Other Income Miscellaneous Income			1,499,601	1,349,60
	Dividend Received				300,00
	Sub Total			4,120,166 <b>5,619,767</b>	1,649,60
				123,764,800	109,187,61
	Profit Before Taxation is Calculated After	Charging / (crediting) Followings.			
	Staff Cost			409,335,027	320,409,74
	Depreciation			45,496,206	42,699,03
	Audit Fees			372,740	400,00
	Directors Fees			2,019,075	954,01
	Directors Expenses			274,841	246,01
	Payment of EPF 22%			50,397,606	43,413,08
	Payment of ETF 3%			6,872,401	5,919,96
	Payment of Gratuity			6,319,320	9,225,65
23	Income Tax Expenses				
	Taxation on Profit for the Year			120,370,720	23,442,29
	Transferred from Deferred Tax			3,563,893	1,854,80
				123,934,613	25,297,09
23.1	Reconciliation of Income Tax Expenses				
	Profit Before Taxation			363,349,438	60,581,65
	Non Business Income			(122,598,580)	(107,838,01
	Aggregate Disallowable Items			72,280,319	61,897,52
	Prior-year adjustment which are liable for	Tax		-	-
	Aggregate Allowable Expenses			(30,260,882)	(35,511,43
	Asessable income from business			282,770,296	(20,870,27
	Ascasable medite from business			202,770,230	(20,070,27
	Income from Other Sources & Exempt In	come		118,145,034	107,838,01
	Exempt Income			-	-
	Loss Cliamed	23.2			(20,870,27
	Asessable income from Investment			118,145,034	86,967,74
	Total Assessable Income			400,915,330	86,967,74
	Qualifying Payment Taxable Income			400,915,330	86,967,74
	Taxable Illcome			400,313,330	80,907,74
	Tax on Taxable Income from Business		30%	84,831,088.81	-
	Tax on Taxable Income from Investments		30%	35,443,510.10	13,000,16
			24%		10,400,12
	Tax on Dividend Income		14%	-	42,00
	Under / (Over) Provision in Respect of Pre	evious Year			-
				96,121	-
	Current Income Tax Expenses			120,370,720	23,442,29
23.2	Tax Losses				
	Losses brought forward			-	-
	Losses / (Profit) incurred			-	20,870,27
	., (,			-	20,870,27
					100 5==
	Loss C/F to pout Year			=	(20,870,27
	Loss C/F to next Year			-	-

OTES	TO THE FINANCIAL STATEMENTS FO	OR THE PERIOD ENDE	D Mar 31st 2024				
				(Expressed	In Sri Lankan Rupee		
24	Adjustments relate to Prior Years						
24 - I	Provision for unpaid Land Utilisation Char	ges to Forest Conservation	on Department				
		Department of Forest Conservation in their letter dated 19.02.2024 has requested Lanka Phosphate Ltd to pay a sun					
	33,907,391.43 (before VAT) as Land utilis	ation charges for nothern	quarry production for	the period of from 2016 t	to 2022 since		
	this land belongs to them. This matter ha	d been revealed in the lat	ter part of 2023.				
	Description						
	Adjustment as at 31 March 2022			Impact to Liabilities			
	Accrued Charges			33,907,391			
	Adjustment Made in the Carrying Values -	(31 March 2022) -					
	Correction of understatement			33,907,391			
				torrest to Foreite			
	Datained Formings h /f			Impact to Equity			
	Retained Earnings b/f Adjustment Made in the Statement of Pro	fit or loss /for the		(33,907,391)			
	Year Ended 31 March 2022) - Correction of	,					
	Profits	o verstatement or		(33,907,391)			
	Tiones			, , , ,			
24 - II	Unidentified Stock Difference - Raw Mate	erial					
	Company had identified a differance in ph	Company had identified a differance in physical and book balances of raw material, as at 31.03.2023, as follows.					
	Qty - Mt.	ERP	HERP				
	Book Balance	16194	816				
	Balance as per Physical verification	9954	495				
	shortage	6241	321				
	Value - Rs.	ERP	HERP				
	Book Balance	34,177,679.69	1,721,613.51				
	Balance as per Physical verification	21,006,652.06	1,043,925.58				
	Difference	13,171,027.63	677,687.92				
	Provision already made in 2022/23 F/Y	7,285,350.87	1,467,031.61	8,752,382.48			
	Balance Amount to be adjusted	5,885,676.75	(789,343.68)	5,096,333.07			
	Total	13,171,027.63	677,687.92	13,848,715.55			
	Company had called an independent Engineers report to introduce stock verification parameters and estimate the						
	Stock diffrences, accordingly. As per the E	ngineers, the reasons for	above difference had be	een mainly due to			
	changes of raw material stock piling meth	od in 2022/23 and high le	evel of moisure contain	in the mined output.			
	Board of Directors during year 2022/23 de	ecided to made a provisio	n for Rs. 8,752,382.48	based on the initial			
	inspection report. The total difference ide	ntified as per the final ver	ification report to be a	djuested in the finacial			
	statements in the year 2023/24 as a prior	year adjustment.					
	, , , , , , , , , , , , , , , , , , , ,	,					
	Adjustment as at 31 March 2022						
				Impact to Assets			
	Adjustment Made in Carrying Values - Clo	sing Raw material Stock		(13,848,715.55)			
				Impact to Profitability			
	Adjustment Made in the Profit & Loss Sta	tement - Correction of Ov	erstatement				
	Adjustment Made in the Profit & Loss Sta	tement - Correction of Ov	erstatement	(13,848,715.55)			
	Adjustment Made in the Profit & Loss Sta  Adjustment as at 31 March 2023	tement - Correction of Ov	erstatement	(13,848,715.55)			
	Adjustment as at 31 March 2023	tement - Correction of Ov	erstatement	(13,848,715.55)  Impact to Liabilities			
	Adjustment as at 31 March 2023  Provision for Stock Difference			(13,848,715.55)			
	Adjustment as at 31 March 2023			(13,848,715.55)  Impact to Liabilities			
	Adjustment as at 31 March 2023  Provision for Stock Difference			(13,848,715.55)  Impact to Liabilities (8,752,383) (8,752,383)			
	Adjustment as at 31 March 2023  Provision for Stock Difference Adjustment Made in the Carrying Values			(13,848,715.55)  Impact to Liabilities			
	Adjustment as at 31 March 2023  Provision for Stock Difference	(31 March 2022) - Rever	sal of Provision made	(13,848,715.55)  Impact to Liabilities (8,752,383) (8,752,383)			

.ANKA	A PHOSPHATE LIMITED			
NOTES	TO THE FINANCIAL STATEMEN	TS FOR THE PERIOD	ENDED Mar 31st 2024	
			(Expres	sed In Sri Lankan Rupees)
25	Deferred tax adjustment on Revalu	lation Reserves		
			2023/24	2022/23
	Revaluation Surplus(Without Moto	or Vehicle)	55,931,086	55,931,086
	( -) Depreciation on revalued amour	nt as at the year end	(21,379,909)	(17,103,927
	Revaluation Gain		34,551,177	38,827,159
	Deferred tax liability B/F		11,648,148	8,153,990
	Deferred tax liability C/F		10,365,353	11,648,148
	Adjustment for the year for OCI and	d Revalution Reserves	1,282,795	(3,494,158
26	Earnings Per Share			
	The calculation of Basic Earnings Pe	r Share is based on the N	et Profit Attributable to Ordinary	Shareholders
	divided by the Weighted Average N	umber of Ordinary Shares	s in issue during the year.	
	Net Profit Attributable to Ordinary	Shareholders (Rs.)	239,414,825	44,036,939
	Weighted Average Number of Ordin	nary Shares (Nos.)	7,251,000	7,251,000
	Earnings Per Share (Rs.)		33.02	6.07

# 27. Financial risk management

The company's activities are exposed to variety of financial risks such as Market risk (including currency) risk, interest rate risk and price risk), credit risk and liquidity risk. The Company's overall risk management process focuses on the unpredictability of finance risk and seeks to minimize potential adverse effects on the Company's financial performance. Risk management is performed by the Finance Department under policies approved by the Board of Directors.

The principal financial instruments of the company comprise of short term deposits, money market investments, and cash. The main purpose of these financial instrument is to raise and maintain liquidity for the company's operations, and maximize returns on the company's financial reserves. The company has various other financial instruments such as trade receivables and trade payables witch arise directly from its business activities.

# (a) Credit risk

The credit quality of financial assets that are neither past due nor impaired can be assessed by reference to external credit ratings (if available) or to historical information about counterparty default rates. Credit risk arises from cash and cash equivalents and deposit with banks and financial institutions, as well as credit exposures to customers, including outstanding receivables and committed transactions.

### (b) Trade receivables

Trade receivables consist of local customers. Ongoing credit evaluation is performed on the financial condition of accounts receivable. The company does not have a significant credit risk exposure to any single counterparty or any group of counterparties. The company has established policies and procedures to evaluate the clients before approving credit items.

# (c) Liquidity risk

Cash flow forecasting is performed by the Finance Division. The Finance Division monitors rolling forecast of the company's liquidity requirements to ensure it has sufficient cash to meet operational needs. Surplus cash held over and above balance required for working capital management is invested in State banks. At the reporting date, the company held deposits of Rs. 602,001,770 (31/03/2023 Rs. 560,584,374) that are expected to readily generate cash inflows for managing liquidity risk.

#### +

# (d) Interest rate risk

The company has cash and bank balance including deposits placed with government and creditworthy banks. The company monitors interest rate risk by actively monitoring the yield curve trend and interest rate movement.

# (e) Capital risk management

The company's objectives when managing capital are to safeguard the company's ability to continue as a going concern in order to provide returns for shareholders and benefits for other stakeholders and to maintain an optimal capital structure to reduce the cost of capital.

# 28. Capital commitments and contingent liabilities

The company has no material capital commitment and contingent liabilities except the following.

	Rs.
- Retention Money on 2 Nos Brand-new Jaw Crushers [Keshara Engineering (Pvt) Ltd – Piliyandala]	4,386,358.40

#### 28.1 Financial commitments

There were no material financial commitments outstanding at the end of the reporting date except followings.

	Rs.
- Electricity Bills Payment – March 2024	6,237,396.84

- Hire of Machinery – D.C.M. Construction Maradankadawala	as - 3,245,696.00
- Retention money on WPP Bag supply- Central Polysack	1,596,000.00
- Income Tax SA Payment 2022/23 – 4 <sup>th</sup> QTR	13,358,858.00
- Unpaid WPP Bag cost – Lanka Polysacks (Pvt) Ltd	17,989,500.00
- Royalty Payable Jan – Mar 2024 to GSMB	18,696,254.36
- Unpaid WPP Bag cost – Central Polysacks (Pvt) Ltd	10,979,569.60
- VAT Payment – March 2024 to IRD	14,655,386.91
- Payment to Mahaweli Authority – Land Utilization fee 2023/24	– Bal. 7,074,418.00
- Mineral Tax Jan – Mar 2024	1,170,949.03
- Staff Appreciation Allowance	13,000,000.00
- Wheelloder Hiring Charges – Mar 2024	1,386,950.00
- Interim Dividend to General Treasury	35,000,000.00
- Arrears Land Utilization fee to Forest Conservation 2016-2022	Dept. 33,907,391.43
- Unpaid Land Lease – Gallahepitiya Pemarathana The Wariyapola Project Land Jun, 21 – Sep,22	ro for 480,000.00

# 28.2 Pending litigation

- 1. Supreme Court Application Nos: 204/2023 (F/R) And 203/2023 (F/R) by Sunil Watagala, Attorney-at-Law on behalf of his clients, S. Asoka Abeysiri and S.D Rupasinghe, who were interdicted from their posts.
- 2. Supreme Court Application Nos: 301/2023 (F/R) by Centre for Environmental Justice (Guarantee) Limited and 02 others, for issuing of Rock Phosphate for export purposes.

#### 29. Substandard Products

Company withheld a stock of 2500mt. of Eppawala Rock Phosphate which seems to be not comply with the SLS 748:2014 specification for Ground Rock Phosphate. However, out of the above stock, 1743.37mt had been remixed and handed over to production process during the year. Standardization of the balance stock is in progress.

# 30. Retirement benefit obligations

Actuarial Valuation of Gratuity Liabilities as at 31 March 2024

Accounting Disclosures:

		Rs.
Change in the Present Value of The Difined Benefit Obligation (PV-DBO)		
Provision for PV-DBO as at 01 April 2023	=	56,358,581
Interest Cost for the period	=	9,017,373
Current Service Cost for the period	=	4,272,746
Gratuity paid/payable for those who left during the period	=	(6,319,320)
Gratuity payments made for those employees who transferred out	=	-
Gratuity payments received for those employees who transferred in	=	-
Actuarial (Gain)/Loss on PV-DBO	=	(2,964,332)
Provision for PV-DBO as at 31 March 2024	=	60,365,048
Liability recognised in the balance sheet  Provision for Cretwity as at 21 March 2024		60 265 049
Provision for Gratuity as at 31 March 2024 Unrecognized actuarial Gains/(Losses) as at 31 March 2024	=	60,365,048
Liability recognized in the balance sheet as at 31 March 2024	=	60,365,048
Expenses recognised in the income statement		
Interest Cost	=	9,017,373
Current Service Cost	=	4,272,746
Expenses recognized in the Income Statement	=	13,290,119
Expenses recognised in Other Comprehensive Income statement		
Net Actuarial (Gain)/Loss recognized immediately	=	(2,964,332)
Expenses recognised in Other Comprehensive Income statement	=	(2,964,332)

# 31 Event after the reporting period

No circumstances have arisen since the statement of financial position date which requires adjustments to or disclosure in the financial statements.

# 32 Related party transactions

# 32.1 Transaction with Key Management Personnel

Related parties includes key management personnel defined as those persons having authority and responsibility for planning, directing and controlling the activities of the company. Key management personnel includes the directors of the company. Compensation to key management personnel for the year was as follows:

	2023/2024	2022/2023
	Rs.	Rs.
Short term benefits	4,632,199	3,039,390

# 32.2 Transaction with other related parties.

During the financial year, no parties and transactions were identified as related parties defined under the LKAS 24.

# Corporate information, Significant Accounting Judgments, Estimates & Assumptions.

#### 1. CORPORATE INFORMATION

#### 1.1 Domicile and Legal form

Lanka Phosphate Limited ("The Company") is a limited liability company registered under the Companies Act No. 07 of 2007. In accordance with Act No. 23 of 1987, the Eppawala Phosphate Project of the State Mining and Mineral Development Corporation was converted to a limited liability company.

The registered office of the company is located at No. 73/1/1, New Kelani Bridge Road, Colombo 14 and Rock Phosphate (Apatite) deposit is located at Eppawala.

# 1.2 Principal activities and nature of operations

The principal activities of the company are excavating, processing and selling of Rock Phosphate, which is used as fertilizer for perennial agricultural crops. In addition, company commenced the mixing operations of fertilizer at Wariyapola, Kanaththewewa in 2014.

# 1.3 Reporting Period

The period covered by the financial statements are from 01.04.2023 to 31.03.2024

#### 1.4 Date of authorization for issue

The Financial Statements of company for the year ended 31 March 2024 were authorized for issue to the Auditors by the Board of Directors in May 2024

#### 2. BASIS OF PREPARATION

# 2.1 Statement of compliance

The financial statements of the Company (statement of financial position, statement of comprehensive income, statement of changes in equity, statement of cash flows together with summary of significant accounting policies and notes) are prepared in accordance with Sri Lanka Accounting Standards (LKASs and SLFRSs) as issued by the Institute of Chartered Accountants of Sri Lanka and in compliance with the requirements of the Companies Act No.07 of 2007.

#### 2.2 Basis of measurement

The financial statements have been prepared on the historical cost basis except in respect of for the following material items in the statement of financial position:

- available for sale financial assets are measured at fair value
- liability of defined benefit obligation is recognized as the present value of the defined benefit obligation
- Phosphate Deposit which is utilized to generate income to the company had not been recognized as an assets in the financial statement since the value of the assets couldn't be measured reliably.

#### 2.3 Functional and presentation currency

The financial statements are presented in Sri Lankan Rupees, which is the Company's functional currency and presentational currency. All financial information presented in Sri Lanka Rupees is rounded to the nearest rupee unless otherwise stated.

# 2.4 Comparative information

The accounting policies have been consistently applied by the Company with those of the previous financial year in accordance with LKAS 01 - presentation of financial statements.

#### 2.5 Materiality & aggregation

In compliance with LKAS 01 on presentation of financial statements, each material class of similar items is presented separately in the financial statements. Items of dissimilar nature or functions too are presented separately, if they are material.

Financial assets and financial liabilities are offset and the net amount reported in the statement of financial position, only when there is a legally enforceable right to offset the recognized amounts and there is an intention to settle on a net basis, or to realize the assets and settle the liability simultaneously. Income and expenses are not offset in the statement of comprehensive income unless required or permitted by any accounting standard or interpretation, and as specifically disclosed in the accounting policies.

# 3 SIGNIFICANT ACCOUNTING JUDGMENTS, ESTIMATES AND ASSUMPTIONS

The preparation of financial statements requires the application of certain critical accounting assumptions relating to the future. Further, it requires the management of the company to make judgments, estimates and assumptions that affect the reported amounts of income, expenses, assets and liabilities, and the disclosure of contingent liabilities, at the end of the reporting period. However, uncertainty about these assumptions and

Estimates could result in outcomes that require a material adjustment to the carrying amount of the asset or liability in future periods. Hence, actual experience and results may differ from these judgments and estimates.

In the process of applying the company's accounting policies, management has made the following judgments, estimates and assumptions which have the most significant effect on the amounts recognized in the financial statements:

#### a) Taxation

The company is subject to income taxes and other taxes. Significant judgment was required to determine the total provision for current, deferred and other taxes pending the issue of tax guidelines on the treatment of the adoption of SLFRS in the financial statements and the taxable profit for the purpose of imposition of taxes. Uncertainties exist, with respect to the interpretation of the applicability of tax laws, at the time of the preparation of these financial statements.

The company recognized assets and liabilities for current, deferred and other taxes based on estimates of whether additional taxes will be due. Where the final tax outcome of these matters is different from the amounts that were initially recorded, such differences will impact the income, deferred and tax amounts in the period in which the determination is made.

# b) Royalty payment

The company is liable to pay 7% from it's determined market value of the mined output (Mill Production) to Geological Survey and Mine Bureau on quarterly basis. Total amount for the year 2023/24 is Rs. 86,671,213.00

#### c) Useful life-time of the property and equipment

The company reviews the residual values, useful lives and methods of depreciation of assets as at each reporting date. Judgment of the management is exercised in the estimation of these values, rates, methods and hence they are subject to uncertainty.

#### d) Going concern

The Directors have made an assessment of the Company's ability to continue as a going concern and are satisfied that it has the resources to continue in business for the foreseeable future other than the following uncertainty factors

- Supply of raw material is depend on outside short-term agreements and uncertain sources and no researched and excavations had been done to identify alternative mineral deposits.
- Geological Survey and Mines bureau has estimated that the total Eppawala Deposit contain 31 million metric tons of Rock Phosphate. However, since there is no long term agreement with respect to awarding mining rights, there is a possibility of entering other parties also for mining operations, in future.

However, the board is not aware of any such uncertainties at the moment and therefore, the financial statements continue to be prepared on the going concern basis.

#### e) Post Balance Sheet Events

No post balance sheet events reported which made a significant impact on the results of the company as of 31st March 2024.

#### f) Impairment losses on financial assets

The Company assesses at each reporting date or more frequently to determine whether there is any objective evidence whether an impairment loss should be recorded in the statement of comprehensive income.

# g) Impairment of available for sale investments

The Company reviews its loan given to the share trust classified as available for sale investments at each reporting date to assess whether they are impaired. This requires similar judgment as applied on the individual assessment of loans and advances.

#### h) Deferred tax assets

Deferred tax assets are recognized for all deductible temporary differences, unused tax losses and tax credits to the extent it is probable that taxable profits will be available against which these losses/credits can be utilized. Significant management judgments are required to determine the amount of deferred tax

assets that can be recognized, based on the likely timing and level of future taxable profits together with future tax planning strategies.

# i) Defined benefit plans

The carrying value of defined benefit plans is determined using a formula which considers the actuarial assumption. This involves making various assumptions which may differ from actual developments in the future. These include the determination of the discount rate, future salary increases, labour turnover rates, etc. Due to the complexity of the valuation, the underlying assumptions and their long term nature, a defined benefit obligation is highly sensitive to changes in these assumptions. All assumptions are reviewed at each reporting date.

In determining the appropriate discount rate, management considers the yield of Sri Lanka Government bonds with extrapolated maturities corresponding to the expected duration of the defined benefit obligation. Future salary increases are based on expected future inflation rates and expected future salary increase rate of the Company.

#### 4. SUMMARY OF SIGNIFICANT ACCOUNTING POLICIES

The significant accounting policies applied by the company in preparation of its financial statements are included below. The accounting policies set out below have been applied consistently to all periods presented in theses financial statements, unless otherwise is indicated.

# 4.1 Revenue recognition

#### 4.1.1 Sale of goods

Revenue from the sale of goods is recognized when the following conditions are satisfied:

- (a) Buyers have approved the contract (in writing, orally or in accordance with other customary business practices) and are committed to perform their respective obligations;
- (b) When the company can identify each party's rights regarding the goods or services to be transferred;
- (c) When the company can identify the payment terms for the goods or services to be transferred;
- (d) Where the contract has commercial substance.
- (e) When it is probable that the company will collect the consideration to which it will be entitled in exchange for the goods or services that will be transferred to the customer.

#### **4.1.2** Interest income

Interest income from fixed deposits and REPO investments are recognized on accrual basis using the Actual Interest Rate. However the interest income from staff loans are recognized on actual basis as and when occurred.

#### 4.1.3 Dividend income

Dividend income is recognized in the statement of comprehensive income on actual basis as and when they are received. (Net Income)

#### 4.1.4 Other income

Other income is recognized on actual basis as and when occurred.

# 4.2 Expenditure recognition

Expenses are recognized in the statement of comprehensive income on the basis of a direct association between the cost incurred and the earning of specific items of income. All expenditure incurred in running the business and in maintaining property, plant and equipment in a state of efficiency has been charged to the statement of comprehensive income.

For the purpose of presentation of the statement of comprehensive income, the "function of expenses" method has been adopted, on the basis that it presents fairly the elements of the Company's performance. Income tax expense comprises current and deferred tax. Income tax expense is recognised in the statement of comprehensive income.

#### 4.3 Taxation

#### 4.3.1 Current tax

Current tax assets and liabilities consist of amounts expected to be recovered from or paid to the Commissioner General of Inland Revenue in respect of the current year and any adjustment to tax payable in respect of prior years. The tax rates and tax laws used to compute the amount are those that are enacted or substantially enacted as at the reporting date.

#### 4.3.2 Deferred tax

Deferred tax is provided using the liability method on temporary differences at the reporting period date between the tax bases of assets and liabilities and their carrying amounts for financial reporting purpose. Deferred tax assets are recognised for all deductible differences. Carry forward of unused tax credits and unused tax losses, to the extent that it is probable that taxable profits will be available against which the deductible temporary differences and the carry forward of unused tax credits and unused tax losses can be utilized.

The carrying amount of a deferred tax asset is reviewed at each reporting date and reduced to the extent it is no longer probable that sufficient taxable profit will be available to allow all or part of the deferred tax asset to be utilised. Unrecognised deferred tax assets are reassessed at each Statement of financial position date and are recognised to the extent that it is probable that future taxable profit will allow the deferred tax asset to be recovered.

Deferred tax assets and liabilities are measured at the tax rate that are expected to apply in the year when the assets are realised or the liabilities are settled, based on tax rates and tax laws that have been enacted or subsequently enacted at the reporting date.

#### 4.4 Non-financial asset

# 4.4.1 Property, Plant and equipment

#### **Recognition and measurement**

Property, Plant & equipment are recognised if it is probable that future economic benefits associated with the asset will flow to the entity and the cost of the asset can be measured reliably in accordance with LKAS 16 - property, plant & equipment. Initially property, plant and equipment are measured at cost.

#### Cost model

Property, plant and equipment is stated at cost or revalued amount, excluding the costs of day—to—day servicing, less accumulated depreciation and accumulated impairment in value. Such cost includes the cost of replacing part of the equipment when that cost is incurred, if the recognition criteria are met.

# **Subsequent cost**

Subsequent expenditure incurred for the purpose of acquiring, extending, or improving assets of a permanent nature by means of which to carry on the business or to increase the earning capacity of the business is treated as capital expenditure and such expenses are recognized in the carrying amount of an asset. The costs associated with day-to-day servicing of property plant and equipment are recognized in the statement of comprehensive income as incurred.

# **Depreciation**

Depreciation is calculated using the straight–line method to write down the cost of property, plant and equipment to their residual values over their estimated useful lives. Depreciation is begins when the item is available for use. Land is not depreciated. The rates of depreciations based on the estimated useful lives are as follows:

Category of Assets	Depreciation
	Rate (%)
Building	04
Plant & Machinery, Electrical Equipment & Laboratory Equipment	10
Motor Vehicle	20
Office Equipment	20
Furniture & Fittings	20
Electrical Elephant Fence	20
Computer Hardware and Software	20
Land & Land Improvement (Internal Roads)	05

The asset's residual values, useful lives and methods of depreciation are reviewed, and adjusted if appropriate, at each financial year end. Any assets, the value get changed significantly, based on the changes in the technology or due to other reasons, should be depreciated on a reasonable basis or either charge against the income of the company, depending on the nature and the value of the items (eg: Mobile Phones, Cameras)

The Assets, the value is above Rs. 5,000/- could be recognized as Fixed Assets in the financial statement. Any assets value is below Rs. 5,000/-, is considered as immaterial and charge against Income of the company. A record is maintained by respective Department for such assets in order for future verification purpose.

# **De-recognition**

Property plant and equipment is derecognized on disposal or when no future economic benefits are expected from its use. Any gain or loss arising on de-recognition of the asset (calculated as the

difference between the net disposal proceeds and the carrying amount of the asset) is recognized in 'other operating income' in the statement of comprehensive income in the year the asset is derecognized.

# 4.4.2 Impairment of non-financial assets

The Company assesses at each reporting date whether there is an indication that an asset may be impaired. If any indication exists, or when annual impairment testing for an asset is required, the Company estimates the asset's recoverable amount.

# 4.5 Operating leases

Leases where the lessor effectively retains substantially all the risk and benefits of ownership over the leased term are classified as operating leases. Operating lease payments are recognized as an expense on a straight-line basis over the lease term or on a basis which is more representative of the time pattern in which economic benefits from the leased asset are consumed.

#### 4.6 Inventories

Stocks are stated at the lower of cost and net realizable value. Cost is determined on weighted average basis based on the cost of production. It has been the practice to apportion 40% of the costs of the Mine to "Crushed" production (Unprocessed) and to apportion the balance 60% to "Ground" production (Processed) when valuing the Phosphate stocks. Net realizable value is the price at which stock can be sold in the ordinary cause of business after allowing for the cost of realization. Provision is made where necessary for obsolete, slow-moving and defective stocks.

#### 4.7 Financial assets – recognition and measurement

Company classify financial assets as subsequently measured at mortised cost, fair value through other comprehensive income or fair value through profit or loss on the basis of both:

- (a) The Company's business model for managing the financial assets and
- (b) The contractual cash flow characteristics of the financial asset.

A financial asset shall be measured at mortised cost if both of the following conditions are met:

- (a) The financial asset is held within the business to collect contractual cash flows and
- (b) The contractual terms of the financial asset give rise on specified dates to cash flows that are solely payments of principal and interest on the principal amount outstanding.
- A financial asset shall be measured at fair value through other comprehensive income if both of the following conditions are met:
- (a) The financial asset is held within a business with the objective of collecting contractual cash flows and selling financial assets and
- (b) The contractual terms of the financial asset give rise on specified dates to cash flows that are solely payments of principal and interest on the principal amount outstanding.

#### 4.8 Cash and bank balances

Cash and bank balances are defined as cash in hand and balances with banks.

For the purpose of cash flow statement, cash and cash equivalents consist of cash in hand and deposits in banks net of outstanding bank overdrafts.

Company has obtained Permanent Bank Overdraft facility of Rs.70.0 million From BOC Grandpass (Security held: FD no 00089022366). However, the amount utilized remained zero as at 31.03.2024.

### 4.9 Stated capital

Ordinary shares are classifies as equity. Equity instruments are measured at the fair value of the cash or other resources received or receivable, net of the direct costs of issuing the equity instruments.

# 4.10 Retirement benefit obligations

# 4.10.1 Defined benefit plan – gratuity

The Company is liable to pay gratuity in terms of the Payment of Gratuity Act No. 12 of 1983, according to which an obligation to pay gratuity arises only on completion of 5 years of continued service. The valuation has been carried out using the Projected Unit Credit Method by an Actuary under actuarial assumptions. The present value of the Defined Benefit Obligation as at 31<sup>st</sup> March, 2024 with respect to employees in service based on the assumption and methodology is Rs. 60,365,049.00. The PVDBO calculated using Projected Unit Credit Method as at 31 March 2023 was Rs. 56,358,582.00. Liability is externally funded by way of a Fixed Deposit at Bank of Ceylon, Grandpass branch. The value of the fixed deposit securitised for above purpose, as of year-end is Rs.125, 736.000 (0089022357). The amount invested is reviewed annually, based on the determined liability at the each year end.

# 4.10.2 Defined contribution plan

A defined contribution plan is a post-employment benefit plan under which an entity pays fixed contributions into a separate entity and will have no legal or constructive obligation to pay further amounts. Obligations for contributions to defined contribution plans are recognised as an employee benefit expense in the Statement of comprehensive income as in the periods during which services are rendered by employees.

# a. Employees' Provident Fund

The company and employees contribute 12% and 10% respectively on the salary of each employee to the approved Provident Fund.

# b. Employees' Trust Fund

The company contributes 3% of the salary of each employee to the Employees' Trust Fund.

#### 4.11 Financial liabilities

Company classify all financial liabilities as subsequently measured at amortised cost, except for:

- (a) Financial liabilities at fair value through profit or loss.
- (b) Financial liabilities that arise when a transfer of a financial asset does not qualify for de recognition or when the continuing involvement approach applies.

#### **4.12 Provisions**

Provisions are recognised when the Company has a present obligation (legal or constructive) as a result of a past event, and it is probable that an outflow of resources embodying economic benefits will be required to settle the obligation and a reliable estimate can be made of the amount of the obligation. The expense relating to any provision is presented in the statement of comprehensive income net of any reimbursement.

# 4.13 Cash flow statement

The cash flow statement has been prepared using the indirect method, as stipulated in LKAS 7- statement of cash flows. Cash and cash equivalents comprise of cash in hand, cash at bank and bank overdrafts.

# **4.14 Segmental information**

A Segment is a distinguishable component engaged in providing services and that is subject to risks and returns that are different to those of other segments. The company does not have distinguishable components to be identified as a segment as all operations are treated as one segment.

# NOTICE OF THE MEETING

NOTICE IS HEREBY GIVEN to the shareholders of Lanka Phosphate Limited that the Annual General Meeting of the Shareholders of Lanka Phosphate Limited would be held on 04th December 2024 at 3.00pm at the Head Office of Lanka Phosphate Limited at No. 73 1/1, New Kelani Bridge Road, Colombo 14 for the following purposes:

- 1. To confirm the Minutes of the Annual General Meeting held on 19<sup>th</sup> December 2023.
- **2.** To receive, consider and adopt the Audited Statement of Accounts for the year ended 31.03.2024 and the Balance Sheet as at 31.03.2024 and the Report of the Auditors thereon.
- **3.** To receive, consider and adopt the Annual Report.
- **4.** To declare a dividend for the year 2023/24 as recommended by Board to the Treasury as the sole Shareholder of the Company.
- **5.** To re-elect Directors who retire (at the Annual General Meeting) in terms of the Article 92 & 93 of the Articles of Association of the Company and who being eligible offer for re-election in term of the Article 94 of the Article of Association of the Company.
- **6.** To declare that the Auditor General be the Auditor of the Company for the year 2024/2025.
- **7.** Any other business of which due notice has been given.

# By Order of the Board,

Messer Kalrupco Management Services (Pvt) Ltd.

Company Secretaries to Lanka Phosphate Limited

#### *Notes:*

A shareholder who is entitled to attend and vote at a General Meeting is entitled to appoint a proxy to attend and vote instead of him/her and the proxy need not be a member of the company. A form of proxy is attached for this purpose.

# **FORM OF PROXY**

# Lanka Phosphate Ltd

# P R O X Y

I/We
Of
Being a member of the above named Company hereby appoint
or
Failing him
Of
As my/our proxy to vote for me/us an on my/our behalf at the Annual General Meeting of the company
to be held on $04^{\mathrm{th}}$ December 2024 and at any adjournment thereof and at every poll which may be taken in
consequence thereof.
Signed thisday oftwo thousand and twenty four
Signed thistwo thousand and twenty four
Signature

# NOTE

- A Proxy may vote as he thinks fit on any resolution brought before the Meeting
- A Proxy need not to be a Member of the Company
- Instructions as to completion are noted on the reverse hereof